

GSA prices effective April 2, 2018 (based on February 6, 2017, commercial price list) Published April 2018

Workspaces

Action Office® System with Meridian® and Tu® Pedestals 10-Day or Less

General Services Administration Federal Supply Service Authorized Federal Supply Schedule Price List

Online access to contract ordering information, terms and conditions, up-to-date pricing, and the option to create an electronic delivery order is available through GSA Advantage!", a menu-driven database system. The Internet address for GSA Advantage! is www.gsaadvantage.gov.

Office Furniture FSC Group 71, Part 1

Contract Number: GS-03F-036DA

Contract Period: December 21, 2015 — December 20, 2020

Herman Miller, Inc. 855 East Main Avenue Zeeland, Michigan 49464 (616) 654 3000 Phone (616) 654 8278 Fax www.HermanMiller.com/government

Business Size: Large

1a. Special Item Numbers (SIN)

SIN 71-1

Packaged Offices

SIN 711-1

Furniture Systems

SIN 711-2

Computer Furniture

SIN 711-3

Filing and Storage Cabinets

SIN 711-11

Tables and Accessories

SIN 711-16

Upholstered Seating

SIN 711-18

Multi-Purpose Seating

SIN 711-91

Project Management

Services under this SIN may be used only in conjunction with the purchase of new furniture. Please contact your local Herman Miller representative to discuss the available labor categories (listed below). The hourly rates listed are "Not To Exceed" or "NTE" values.

Furniture Project Manager: \$64.75 per hour Furniture Project Coordinator: \$49.00 per hour Build-Out Project Manager: \$80.00 per hour

SIN 711-93

Reconfiguration and Relocation Services

Reconfiguration and Relocation Services will be provided by Herman Miller, Inc., or its participating dealer based on a fee not to exceed \$55 per hour, which applies to services totaling \$150,000 (per SIN) and below only. Services above \$150,000 shall be negotiated on a case-by-case basis. This SIN may only be used with the purchase of new product under SIN 711-1.

See * Additional Notes for Installation & Reconfiguration and Relocation Services.

SIN 711-94

Design/Layout

Design service will be provided by Herman Miller, Inc., or its participating dealer based on a fee not to exceed \$65 per hour.

SIN 711-95

Installation Services

Installation Services will be provided by Herman Miller, Inc., or its participating dealer based on a fee not to exceed \$55 per hour (\$82.50 per hour for after-hours Installation), which applies to services totaling \$150,000 (per SIN) and below only. Services above \$150,000 shall be negotiated on a case-by-case basis.

See * Additional Notes for Installation & Reconfiguration and Relocation Services.

* Additional Notes for Installation & Reconfiguration and Relocation Services:

FOB Destination (Drop Ship): Price includes product delivery to the site, brought to the tailgate of the truck. The purchaser is responsible for unloading.

Prices effective up to the maximum order by SIN only. Above the MO, pricing shall be negotiated on a case-by-case basis between the client and local dealer.

Standard Services are Subject to the Following Conditions: Installation will be performed during normal weekday working

Installation will be performed during normal weekday working hours.

Adequate facilities for delivery, unloading, moving and staging/ storing the product during the installation process shall be provided.

Service work will not be hindered by other trades.

Electric, heat, and adequate elevator service will be furnished without charge.

The immediate installation area shall be complete and free of debris including the carpet/flooring before installation commences.

Any work requiring a licensed electrician is the responsibility of the buyer.

Additional Charges May Apply For:

Major Metro Markets and any non-ground floor installation.

Major Metro Markets include large population centers and urban environments.

Installation in a clinical/medical environment.

Special restrictions or limits established by local laws, ordinances or the directions of the buyer, including but not limited to restrictions on transportations of materials, street access to the job site and/or dock facilities.

Installations outside of a 50 mile radius of the servicing dealer.

Local Prevailing Wage and/or Union Labor Rates.

Any additional charges shall be quoted by the dealer and approved by the buyer prior to performance of the work.

SIN 711-96

Leasing

Contact Herman Miller participating government dealer for current leasing information.

SIN 711-99

New Product Introductions

HermanMiller for Government April 2018

continued

1b.	Lowest Price	d Model	
	SIN 711-1:	G9999.B	\$7
	SIN 711-2:	6-5-D	\$35
	SIN 711-3:	9M10018	\$14
	SIN 711-11:	DT9A.	\$36
	SIN 711-16:	OA401	\$41
	SIN 711-18:	AS90598	\$46
	SIN 711-99:	R1366	\$27

1c. Not applicable

2. Maximum Order

SIN 711-1, SIN 711-2

\$500,000 net product value

SIN 711-3, SIN 711-11

\$300,000 net product value

SIN 711-16, SIN 711-18

\$200,000 net product value

SIN 711-93

\$150,000

SIN 711-94

\$150,000

SIN 711-95

\$150,000

SIN 711-96

\$500,000 net product value

SIN 711-99

\$50,000 net product value

3. Minimum Order

\$100 net

4. Geographic Coverage

Continental U.S.

Orders for Alaska, Hawaii, and Puerto Rico will be shipped F.O.B. inland carrier point of exportation.

5. Point of Production

Zeeland, Ottawa County, Michigan Spring Lake, Ottawa County, Michigan

6. Pricing

Prices shown are list. Discounts include Industrial Funding Fee.

SIN 711-1

Product: Selected Action Office 1, Action Office 2, C-Style Overhead Storage, Ethospace System, Quadrant Pedestals, Supplemental Products, Tu Pedestals and Pedastools, and approved Herman Miller Options Products.

Standard Lead Time	Single Order Net Purchase	Discount From list
	\$100 - 250,000	73.8%
	\$250,001 - 500,000	76.8%

SIN 711-1

Product: Selected Renew $^{\mathsf{TM}}$ Tables, Renew Link and approved Herman Miller Options Products

Standard	Single Order	Discount
Lead Time	Net Purchase	From List
	\$100 - 500,000	72.8%

SIN 711-1

Product: Selected Motia $^{\text{TM}}$ Tables, and approved Herman Miller Options Products

Standard	Single Order	Discount
Lead Time	Net Purchase	From List
	\$100 - 500,000	73.8%

SIN 711-1

Product: Tu Wood Pedestals and approved Herman Miller Options Products

Standard	Single Order	Discount
Lead Time	Net Purchase	From List
	\$100 - 300,000	74.3%

SIN 711-1

Product: Selected Canvas Office Landscape and approved Herman Miller Options Products

Standard	Single Order	Discount
Lead Time	Net Purchase	From List
	\$100 - 500,000	74.8%

SIN 711-1

Product: Selected Layout Studio® and approved Herman Miller Options Products

Standard Lead Time	Single Order Net Purchase	Discount From List
Leau IIIIe	Net Fulcilase	FIUIII LIST
	\$100 - 500,000	60.7%

SIN 711-1

Product: Selected Meridian Pedestals, Meridian Pedastools, and approved Herman Miller Options Products

Standard	Single Order	Discount
Lead Time	Net Purchase	From List
Lead Time	\$100 - 500,000	64.2%

April 2018 HermanMiller for Government

continued

SIN 711-1

Product: Selected Thrive Portfolio and approved Herman Miller Options Products

Standard Lead Time	Single Order Net Purchase	Discount From List
	\$100 - 250,000	62%
	\$250,001 - 500,000	66.4%

SIN 711-2

Product: Passage Desking System and approved Herman Miller Options Products

Standard	Single Order	Discount
Lead Time	Net Purchase	From List
	\$100 - 500,000	56.7%

SIN 711-2

Product: 5000 Series Furniture and approved Herman Miller Options Products

Standard	Single Order	Discount
Lead Time	Net Purchase	From List
	\$100 - 500,000	58.7%

SIN 711-3

Product: Meridian Laterals, Verticals, Towers, and Storage products and approved Herman Miller Options Products

Standard	Single Order	Discount From List		Towers &	
Lead Time	Net Purchase	Laterals Verticals		Storage	
	\$100 - 300,000	67.3%	66.3%	62.7%	

SIN 711-3

Product: Tu Lateral Files, Tu Storage, Tu Towers, Tu Wood Cases, Tu Wood Cubbies, Tu Wood Credenzas, Tu Wood Towers, and approved Herman Miller Options Products

Standard	Single Order	Discount
Lead Time	Net Purchase	From List
	\$100 - 300,000	74.3%

SIN 711-11

Product: Selected Tables and Accessories and approved Herman Miller

Options i roducts		
Standard	Single Order	Discount
Lead Time	Net Purchase	From List
Avive® Tables	\$100 - 250,000	72.8%
	\$250,001 - 500,000	74.8%
Herman Miller Eames® Tables	\$100 - 250,000	73.6%
	\$250,001 - 300,000	77.6%
Everywhere™ Tables	\$100 - 300,000	72.8%

SIN 711-16

Product: Swoop upholstered seating products and approved Herman Miller Options Products

Standard	Single Order	Discount
Lead Time	Net Purchase	From List
Swoop™	\$100 - 200,000	60.7%

SIN 711-18

Product: Selected Seating and approved Herman Miller Options Products

Standard Lead Time	Single Order Net Purchase	Discount From List
Aeron® (Classic and New)	\$100 - 200,000	64.5%
Aside®	\$100 - 200,000	64.2%
Caper®	\$100 - 200,000	61.5%
Celle®	\$100 - 200,000	59.7%
Embody®	\$100 - 200,000	59.7%
Equa 2®	\$100 - 200,000	65.8%
Ergon 3®	\$100 - 200,000	68.8%
Keyn	\$100 - 200,000	57.7%
Mirra® 2	\$100 - 200,000	61.7%
Setu®	\$100 - 200,000	59.7%
Sayl®	\$100 - 200,000	62.2%
Verus™	\$100 - 200,000	63.7%

SIN 711-99

Product: Selected Exclave[™], Locale[®], Public Office Landscape[®], Resolve[®] System, and approved Herman Miller Options Products

Resolve System, and approved Herman Whiter Options Froduct			
Standard	Single Order	Discount	
Lead Time	Net Purchase	From List	
Exclave	\$100 - 50,000	61.7%	
Locale	\$100 - 50,000	63.7%	
Public Office Landscape	\$100 - 50,000	61.7%	
Resolve System	\$100 - 50,000	69.8%	
Intent Solution	\$100 - 50,000	58.7%	

7. Quantity Discounts

Reference item #6.

8. Payment Term

Net 30 days

9. Government Commercial Credit Card

- Government commercial credit cards are accepted below the micropurchase threshold.
- b. Government commercial credit cards are accepted above the micropurchase threshold.

10. Foreign Items

None

11. Time of Delivery

- a. 90 day ARO
- b. Expedited delivery: Items listed in the 10-Day section of the catalogs are available for expedited delivery.
- c. Overnight/2-day delivery: Select items may be available for overnight or 2-day delivery. Contact Herman Miller or a participating dealer for availability and rates.
- d. Urgent requirements: Agencies may contact contractor or participating dealer to request faster delivery.

HermanMiller for Government April 2018

continued

12. F.O.B.

F.O.B. destination except Alaska, Hawaii, and Puerto Rico, which will be shipped F.O.B. inland carrier point of exportation.

13. Ordering Address

a. Herman Miller, Inc.,

Government Customer Care 0161

855 East Main Avenue

Zeeland MI 49464.

 For supplies and services, the ordering procedures information on Blanket Purchase Agreements (BPA's) and a sample BPA can be found at the GSA/FSS Schedule homepage (www.fss.gsa.gov/schedules).

14. Payment Address.

Herman Miller, Inc. 22764 Network Place Chicago, IL 60673-1227

15. Warranty

Herman Miller, Inc., commercial warranty applies.

16. Export Packing Charge

Prices supplied on request.

17. Terms and Conditions of Government Purchase Card Acceptance

(any thresholds above the micropurchase level)

18. Rental Maintenance and Repair Terms

Not applicable

19. Terms and Conditions of Installation

Installation Services will be provided by Herman Miller, Inc., or its participating dealer based on a fee not to exceed \$55 per hour (\$82.50 per hour for after-hours Installation), which applies to services totaling \$150,000 (per SIN) and below only. Services above \$150,000 shall be negotiated on a case-by-case basis.

Additional Notes for Installation & Reconfiguration and Relocation Services:

FOB Destination (Drop Ship): Price includes product delivery to the site, brought to the tailgate of the truck. The purchaser is responsible for unloading.

Prices effective up to the maximum order by SIN only. Above the MO, pricing shall be negotiated on a case-by-case basis between the client and local dealer.

Standard Services are Subject to the Following Conditions:

Installation will be performed during normal weekday working hours.

Adequate facilities for delivery, unloading, moving and staging/ storing the product during the installation process shall be provided.

Service work will not be hindered by other trades.

Electric, heat, and adequate elevator service will be furnished without charge.

The immediate installation area shall be complete and free of debris including the carpet/flooring before installation commences.

Any work requiring a licensed electrician is the responsibility of the buyer.

Additional Charges May Apply For:

Major Metro Markets and any non-ground floor installation.

Major Metro Markets include large population centers and urban environments.

Installation in a clinical/medical environment.

Special restrictions or limits established by local laws, ordinances or the directions of the buyer, including but not limited to restrictions on transportations of materials, street access to the job site and/or dock facilities.

Installations outside of a 50 mile radius of the servicing dealer.

Local Prevailing Wage and/or Union Labor Rates.

Any additional charges shall be quoted by the dealer and approved by the buyer prior to performance of the work.

20. Terms and Conditions of Repair Parts

Not applicable

21. Service and Distribution Points

For service and distribution points nearest you, call (800) 851 1196.

22. Participating Dealers

Access Herman Miller web site for current list of participating dealers: www.HermanMiller.com/government.

23. Preventive Maintenance

Not applicable

24a. Special Attributes.

2018

For the 11th consecutive year, Herman Miller received a perfect score on the Corporate Equality Index and we were designated as Best Place to Work for LGBT equality. This report evaluates U.S. companies in terms of diversity, particularly their LGBT-related policies and practices.

continued

2017

Herman Miller was named the 2017 "Corporation of the Year" in the consumer products sector by the Michigan Minority Supplier Development Council (MMSDC).

Herman Miller has received a 2017 SEAL (Sustainability, Environmental Achievement and Leadership) Business Sustainability Award.

Herman Miller has earned the 4 Star Diversity Visionary Award. This award celebrates the diversity, equality, and inclusion work of Herman Miller. The award is presented at the annual Diversity Equity Inclusion Summit, held by the Grand Rapids Area Chamber of Commerce.

Herman Miller named one of the Best and Brightest in Wellness for the fifth year in a row.

Working Mother magazine has recognized Herman Miller as one of the 2017 Working Mother 100 Best Companies.

Herman Miller earned our tenth consecutive perfect score in Human Rights Campaign (HRC) Foundation's 2017 Corporate Equality Index.

As one of the top-scoring companies in our industry for the thirteenth consecutive year, Herman Miller has qualified for inclusion in RobecoSAM's 2017 Sustainability Yearbook and received the Bronze Class distinction for our excellent economic, environmental, and social sustainability performance.

Herman Miller has once again earned the WorldatWork Seal of Distinction, a unique standard of excellence in work-life effectiveness that shows we provide a distinct, mutually beneficial workplace experience.

2016

Herman Miller was recognized as the Business of the Year at the Annual Meeting of the West Michigan Environmental Action Council (WMEAC). This award goes to the business with the greatest depth and breadth of support, unwavering dedication to environmental action in West Michigan, and a strong corporate commitment to environmental advocacy.

The 101 Best and Brightest Sustainable Companies once again (fifth consecutive year) recognized Herman Miller as an organization in Michigan (and for the first time, in the nation) that exhibits leadership and innovation in its approach to sustainability.

Herman Miller has been recognized by the Michigan Minority Supplier Development Council (MMSDC), as a "Corporation of the Year", and we also received a "2016 Excellence in Supplier Diversity Award" from the Great Lakes Women's Business Council. Additionally, we are the only West Michigan company this year to receive an "Ambassadors Championing Excellence" Award from the MMSDC.

Plex Lounge Furniture from Herman Miller receives #MetropolisLikes award at NeoCon 2016.

Plex Lounge Furniture from Herman Miller receives Interior Design HiP Award for Workplace Seating/Lounge at NeoCon 2016.

Spot Stools from Herman Miller Collection receive Interior Design HiP Award for Hospitality Seating at NeoCon 2016.

Herman Miller has been named a 2020 Women on Boards Winning Company. Companies selected for this recognition are considered champions of board diversity as 20 percent or more of their board seats are occupied by women.

Herman Miller selected for inclusion in the 2016 RobecoSAM Sustainability Yearbook for twelfth consecutive year.

Herman Miller again earns the WorldatWork Work-Life 2016 Seal of Distinction. This award identifies organizations that focus on programs that promote work-life balance and overall well-being.

2015

Herman Miller earns ninth consecutive perfect score in Human Rights Campaign (HRC) Foundation's 2016 Corporate Equality Index and we were designated as Best Place to Work for LGBT equality.

This is the fourth consecutive year that Herman Miller was named one of Michigan's Best and Brightest Sustainable Companies.

Herman Miller has received the Best and Brightest in Wellness Award for the third year in a row. This program is an innovative initiative that recognizes and celebrates quality and excellence in health awareness.

Herman Miller received the Forest Stewardship Council (FSC) Leadership Award for longstanding commitment to manufacturing with wood sourced from responsibly managed forests, which reduces environmental impacts by protecting against deforestation and forest degradation.

Herman Miller accepted its second Excellence in Reusable Packaging Award from the Reusable Packaging Association.

Herman Miller has once again been recognized for its commitment to best-in-class economic, environmental, and societal sustainability, earning a spot on the prestigious Dow Jones Sustainability Index (DJSI) for the twelfth consecutive year. We are the only contract furniture company recognized globally for its corporate sustainability leadership.

Herman Miller selected for inclusion in the 2015 RobecoSAM Sustainability Yearbook; awarded Bronze Class distinction for excellent sustainability performance for the second consecutive year.

HermanMiller for Government April 2018

continued

Herman Miller received a Michigan Business Pollution Prevention (MBP3) Certificate – a recognition given by the Michigan Department of Environmental Quality (MDEQ) to organizations committed to environmental stewardship, conservation, and sustainable operations. This basic partnership with the MDEQ, which we've maintained since 1998, makes us eligible for our Clean Corporate Citizen (CCC) status that began in 2004 and our Environmental Leader status, which we received for the first time this past year.

MedAssets named Herman Miller Healthcare as Platinum Suppliers. MedAssets, a large group purchasing organization, helps providers enhance operational and financial performance so they can sustainably serve the needs of their community.

Herman Miller honored with five of 20 spots for the Michigan Environmental Leaders Award by the Michigan Department of Environmental Quality for our outstanding, voluntary environmental stewardship.

Renew Sit-to-Stand tables recognized on Record Products 2014 list by Architectural Record.

Herman Miller was again awarded a perfect score in the 2015 Corporate Equality Index. This is the eighth consecutive year we received a perfect score.

2014

Herman Miller has received the Best and Brightest in Wellness Award for the second year in a row. This program is an innovative initiative that recognizes and celebrates quality and excellence in health awareness.

Herman Miller's Locale wins International Design Excellence Awards (IDEA) Gold in the Office & Productivity category.

Herman Miller achieves eleventh consecutive listing on Dow Jones Sustainability World Index, an international stock portfolio that evaluates the annual performance of the world's largest 2500 companies using economic, environmental, and social criteria, known as the "triple bottom line" of sustainability.

2013

Herman Miller achieves tenth consecutive listing on Dow Jones Sustainability World Index.

Herman Miller has received the Best and Brightest in Wellness Award. This program is an innovative initiative that recognizes and celebrates quality and excellence in health awareness.

Herman Miller Earns Perfect Score on the Corporate Equality Index. We are one of only 303 major U.S. businesses to receive a perfect score in 2013, an achievement we have now obtained seven years in a row.

Herman Miller is listed in Forbes Magazine inaugural "Platinum List" of America's 400 best managed, large companies.

For the second consecutive year, Herman Miller is honored as one of West Michigan's "101 Best and Brightest Sustainable Companies".

2012

Herman Miller accepted its first Excellence in Reusable Packaging Award from the Reusable Packaging Association.

Herman Miller is named "Corporation of the Year" in the commercial products sector by the Michigan Minority Supplier Development Council.

In July 2012 Herman Miller was inducted into the Made in the USA Hall of Fame. Herman Miller is one of only 20 companies across the nation to receive this distinction.

Herman Miller achieves ninth consecutive listing on Dow Jones Sustainability World Index.

Herman Miller is honored as one of West Michigan's 101 Best and Brightest Sustainable Companies.

The Sustainable Asset Management (SAM) group selected Herman Miller for inclusion in "The Sustainability Yearbook 2012" and has awarded Herman Miller both the "SAM Sector Leader" and "SAM Sector Mover" distinctions.

Herman Miller was named one of 16 Section Leaders on Climate Counts 2011-2012 Scorecard Report, making us the industry leader for Home and office Furnishings.

SGS International Certification Services, Inc., recognizes Herman Miller's manufacturing sites, Midwest Distribution Center, and Design Yard for initial certification to the OHSAS 18001 standard as well as re-certification to ISO 14001.

2011

Trust Across America, a company dedicated to unraveling the complexities of trustworthy business behavior, listed Herman Miller as one of their "Top Ten Most Trustworthy Companies in America 2011."

The U.S. Environmental Protection Agency (EPA) selected Herman Miller, as a WasteWise Gold Achievement—Climate Change winner.

Herman Miller achieves eighth consecutive listing on Dow Jones Sustainability World Index, an international stock portfolio that evaluates the annual performance of the world's largest 2500 companies using economic, environmental, and social criteria, known as the "triple bottom line" of sustainability.

The Michigan Minority Supplier Development Council (MMSDC) named Herman Miller as its "Corporation of the Year" in the commercial products sector. This was the fifth time Herman Miller has received this award since 2005.

continued

Herman Miller accepted its third Neighborhood Environmental Partners (NEP) award from the Michigan Department of Natural Resources and Environment.

Herman Miller receives the Reader's Choice award from TreeHugger's Best of Green: Design and Architecture category for the SAYL chair.

Herman Miller earns Citibank's Global Environmental Vendor of the Year award.

The SAYL chair from Herman Miller was dubbed the "Product Design of the Year" from the 2010 International Design Awards (IDA) jury.

Herman Miller Healthcare's Compass system was awarded a 2011 Medical Design Excellence Award (MDEA) for its research-based design and ability to be used in a variety of healing spaces, while simultaneously improving the overall delivery of healthcare.

The Sustainable Asset Management (SAM) Group selected Herman Miller for inclusion in the "Sustainability Yearbook 2011" and awarded us both the "SAM Sector Leader" and "SAM Sector Mover" distinctions.

Herman Miller has received the top rating for a fourth consecutive year in the Human Rights Campaign (HRC) Foundation's eighth annual Corporate Equality Index. The "Best Places to Work for LGBT Equality" distinction is awarded to businesses that scored 100% on the HRC Foundation's 2011 Corporate Equality Index.

Herman Miller again tops contract furniture industry in FORTUNE's 'Most Admired' Companies survey. For the 23rd time in 25 years.

2010

The NASDAQ OMX CRD Global Sustainability Index (QCRD) has included Herman Miller among their top 100 companies in the world.

Herman Miller achieves seventh consecutive listing on Dow Jones Sustainability World Index, an international stock portfolio that evaluates the annual performance of the world's largest 2500 companies using economic, environmental, and social criteria, known as the "triple bottom line" of sustainability. Herman Miller is one of approximately 300 companies worldwide and the only contract office furniture manufacturer, selected for this index.

Herman Miller has been recognized by Fast Company magazine as one of its 2010 Most Innovative Companies and among the more select Innovation All-Stars.

The U.S. Environmental Protection Agency's Office of Resource Conservation and Recovery has selected Herman Miller to receive the 2010 WasteWise Gold Achievement Award for Green Purchasing.

The Michigan Department of Natural Resources and Environment (MDNRE) has recognized Herman Miller's West Michigan manufacturing sites and Midwest Distribution Center as continuing Clean Corporate Citizens.

Herman Miller makes the U.S. Environmental Protection Agency's (EPA) list of the top fifty users of renewable electricity, of more than 1,200 organizations participating in the Green Power Partnership. This is the second consecutive time Herman Miller was recognized. Herman Miller was the only furniture manufacturer on the list.

Herman Miller accepted its second Neighborhood Environmental Partners (NEP) award from the Michigan Department of Natural Resources and Environment.

For the 22nd time in 24 years, Herman Miller was awarded the No. 1 industry ranking in a survey among the executives and board members of peer companies and independent industry analysts, as published in FORTUNE magazine's annual "Most Admired" companies feature.

The Michigan Department of Environmental Quality (MDEQ) recognizes Herman Miller's GreenHouse as one of Michigan's top environmental performers with a Clean Corporate Citizen (C3) longevity award. This recognizes that the GreenHouse has maintained its C3 designation for the past five years.

For the third year in a row, Herman Miller makes FORTUNE magazine's "100 Best Companies to Work For" list. Herman Miller is one of only three Michigan-based companies to make the list.

24b. Section 508 Compliance

Not applicable

25. Data Universal Numbering System (DUNS): 00-601-2801

26. Registered in System for Award Management (www.SAM.gov) Database

27. Cancellation

Prior to production, no cancellation charge will apply. After production, only actual cost incurred that the contractor can demonstrate if items are sold after 3 months.

28. Restocking Charges

Agencies must notify the contractor for authorization prior to returning any items. The customer agency will be required to pay all packaging and return freight charges. A restocking fee of 50% for Systems Furniture and 35% for all other product lines will be charged for any returned items.

Herman Miller Miscellaneous Information:

Federal ID Number: 38-0837640 Commercial and Government Entity Code (CAGE): 40636 Data Universal Numbering System (DUNS) 00-601-2801 Commercial Entity Code (CEC): 00702290J

HermanMiller for Government April 2018

April 2018 HermanMiller for Government

Introduction	page 2
Action Office® System 10-Day or Less	3
Series 2 Walls	5
Work Surfaces	38
Wall-Attached Storage	54
Display Components	65
Lighting	66
Work Organizers	68
Meridian® Pedestals 10-Day or Less	71
Tu® Storage 10-Day or Less	79
Metal Pedestals	81
Metal Pedestal Accessories	89
Indices	93
By Name	93
By Number	95
Appendices	
10-Day or Less Order Information	
10-Day Keyed-Alike Information	
Proprietary Textiles Application Chart - 10-Day Workspace	S
Proprietary Textile Colors - 10-Day Workspaces	
For the latest materials information, refer to the Materials p	ages on HermanMiller.com.

A Note on the Organization of This Book

There are a few signals that will help you understand the organization of this book. Once you know them, you should be able to find your way around easily.

Like a newspaper, this book is formatted with columns of text and illustrations that run vertically.

Information wraps from one column to the next and continues for as many pages as it needs to.

Black bars are clues.

A black bar at the top of a page signals the start of information about a product.

Specification Information, which always begins at the top of a column, includes a series of steps. Each step represents a decision you need to make in order to complete your product number. Steps must be followed sequentially. The number of pages needed to complete information on a product varies; some will be complete in one page; others may fill three or four pages. Just continue going through the steps until you run into the next product, signaled by the black bar at the top of the page.

Black tabs running along the outside edge of the page help you locate what section you are in or what section you want to go to. You can thumb forwards or backwards to find a section; tabs and text appear on both sides of the page.

The additional pages in the back of the book include the appendices and indices. They are signaled by a long black bar running along the outside edge of the page.

The index is presented two ways.

The first index is in alphabetical order by product name. It can be helpful if you are new to the products and numbering scheme or if you are looking for a type of product, such as work chair or round table. The second index is by product number. It lists, in alphanumeric order, the base product number, typically a five-digit number.

General Information


This book is effective April 2, 2018, subject to change without notice. Products may be purchased from authorized Herman Miller dealers who will quote prices upon request. For more information about our products and services or to see a list of dealers, visit www. HermanMiller.com.

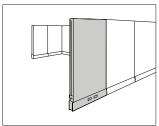
All prices are list prices. Additional services, such as planning services, design, storage, and installation, are not included and must be added to these prices when the additional services are requested.

Illustrations, specifications, and prices are based on the latest information at the time of publication. The right is reserved to make changes at any time without notice in prices, fabrics, finishes, materials, specifications, and models, and also to discontinue models and finishes.

For additional product information such as demensional drawings and product descriptions, refer to the standard price books.

Service problems are normally handled by a Herman Miller authorized dealer. Where this cannot be accomplished on a local level, service problems should be referred to the Customer Care Representative for your region, Herman Miller, Inc., Zeeland, Michigan 49464.





Step	1.
A112	0.
Step	2. Height
32	32" high
39	39" high
47	47" high
53	53" high
62	62" high
67	67" high
85	85" high
Step	3. Width
12	12" wide
24	24" wide
30	30" wide
36	36" wide
42	42" wide
48	48" wide
60	6o" wide
Step .	4. Power
For 12	e" wide (12)
N	(N) nonpowered with no receptacle locations
G	(G) 4-circuit power with no receptacle locations
For 2	4" wide (24), 30" wide (30), 36" wide (36), 42" wide (42), 48" wi
(48),	or 60" wide (60)
N	(N) nonpowered with no receptacle locations
R	(R) nonpowered with 2 receptacle locations per side (meets
	Chicago electrical code requirements)
J	()) nonpowered with 2 receptacle and 1 communication port
	locations per side
G	(G) 4-circuit power with 2 receptacle and 1 communication po
	locations per side

Prices for Steps 1-4.				
	N	R	J	G
A1120. 32 12	\$382	_	_	551
24	\$410	410	410	579
30	\$447	447	447	618
36	\$504	504	504	674
42	\$532	532	532	703
48	\$557	557	557	731
60	\$692	692	692	864

39 12	\$394	_	_	567
24	\$426	426	426	595
30	\$465	465	465	636
36	\$527	527	527	694
42	\$553	553	553	725
48	\$582	582	582	752
60	\$720	720	720	890
47 12	\$421	_	_	591
24	\$450	450	450	620
30	\$503	503	503	672
36	\$576	576	576	745
42	\$637	637	637	807
48	\$659	659	659	826
60	\$809	809	809	978
53 12	\$429	_	_	601
24	\$461	461	461	630
30	\$523	523	523	692
36	\$610	610	610	782
42	\$661	661	661	831
48	\$703	703	703	871
60	\$865	865	865	1034
62 12	\$446	_	_	615
24	\$527	527	527	694
30	\$591	591	591	760
36	\$686	686	686	855
42	\$731	731	731	900
48	\$782	782	782	952
60	\$967	967	967	1138
67 12	\$458 \$	_	_	626
24	\$535	535	535	705
30	\$601	601	601	771
36 42	\$693	693	693	865
48	\$740 \$-00	740	740	908
48 60	\$788 \$272	788	788	958
85 12	\$972 \$533	972	972	1143
24	\$523 \$631	621	621	692
30	\$701	631	631	801
36	\$701 \$810	701 810	701 810	870
42	\$863	863	863	979
48	\$916	916	916	1031 1087
60	\$910 \$1131	1131	1131	1301
00	\$1131	1131	1131	1301

Step 5	. Trim/Top Cap Finish	
8Q	folkstone grey	+\$o
BU	black umber	+\$o
HF	inner tone light	+\$o
LT	light tone	+\$o
LU	soft white	+\$o
MT	medium tone	+\$o
WL	sandstone	+\$o
WN	warm grey neutral	+\$o

Step	6. Cable Management Finish	
8Q	folkstone grey	+\$0
BU	black umber	+\$0
HF	inner tone light	+\$0
LU	soft white	+\$0
MT	medium tone	+\$0
WL	sandstone	+\$0
WN	warm grey neutral	+\$0

Step 7. Surface Finish Side 1

See application chart and textiles list for fabric usage and numbers.

First 2 digits of number indicate fabric line; remaining digit(s) indicate fabric color.

For 12" wide (12), 24" wide (24), 30" wide (30), 36" wide (36), 42" wide (42) AND 48" wide (48)

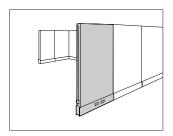
	32	39	47	53	62
Price Category 1	+\$0	0	0	0	0
Price Category 2	+\$10	11	15	16	17
Price Category 3	+\$24	25	35	39	40
Price Category 4	+\$54	54	60	64	65
				67	85
Price Category 1				+\$o	0
Price Category 2				+\$18	19
Price Category 3				+\$46	49
Price Category 4				+\$72	79
For 60" wide (60)					
	32	39	47	53	62
Price Category 1	+\$0	0	0	0	0
Price Category 2	+\$10	11	15	16	17
Price Category 3	+\$24	25	35	39	40
				67	85
Price Category 1	•••••			+\$o	0
Price Category 2				+\$18	19
Price Category 3				+\$46	49

Step 8. Surface Finish Side 2

See application chart and textiles list for fabric usage and numbers. First 2 digits of number indicate fabric line; remaining digit(s) indicate fabric color.

For 12" wide (12), 24" wide (24), 30" wide (30), 36" wide (36), 42" wide (42) AND 48" wide (48)

(42) AND 48" wide (48)					
••••	32	39	47	53	62
Price Category 1	+\$0	0	0	0	0
Price Category 2	+\$10	11	15	16	17
Price Category 3	+\$24	25	35	39	40
Price Category 4	+\$54	54	60	64	65
				67	85
Price Category 1				+\$o	0
Price Category 2				+\$18	19
Price Category 3				+\$46	49
Price Category 4				+\$72	79
For 60" wide (60)					
	32	39	47	53	62
Price Category 1	+ \$o	0	0	0	0
Price Category 2	+\$10	11	15	16	17
Price Category 3	+\$24	25	35	39	40
				67	85
Price Category 1				+\$o	0
Price Category 2				+\$18	19
Price Category 3				+\$46	49



Specification Information	
Step 1.	
A1125.	

Step:	2. Height			
39	39" high			
47	47" high			
53	53" high			
62	62" high			
67	67" high			
85	85" high			

	140 1-1			
Step	3. Width			
24	24" wide			
30	30" wide			
36	36" wide			
42	42" wide			
48	48" wide			
60	6o" wide			

Step	4. Power
N	(N) nonpowered with no receptacle locations
R	(R) nonpowered with 2 receptacle locations per side (meets
	Chicago electrical code requirements)
J	(J) nonpowered with 2 receptacle and 1 communication port
	locations per side
G	(G) 4-circuit power with 2 receptacle and 1 communication port
	locations per side

Prices for Steps 1-4.				
	N	R	J	G
A1125. 39 24	\$568	568	568	743
30	\$620	620	620	799
36	\$671	671	671	847
42	\$685	685	685	861
48	\$709	709	709	883
60	\$861	861	861	1039
47 24	\$600	600	600	777
30	\$673	673	673	850
36	\$732	732	732	908
42	\$785	785	785	962
48	\$798	798	798	974
60	\$965	965	965	1143

53 24	\$646	646	646	822
30	\$701	701	701	879
36	\$782	782	782	959
42	\$820	820	820	999
48	\$867	867	867	1045
60	\$1060	1060	1060	1236
62 24	\$649	649	649	825
30	\$707	707	707	882
36	\$795	795	795	970
42	\$828	828	828	1008
48	\$878	878	878	1054
60	\$1066	1066	1066	1243
67 24	\$673	673	673	850
30	\$729	729	729	905
36	\$814	814	814	992
42	\$851	851	851	1027
48	\$900	900	900	1078
60	\$1083	1083	1083	1261
85 24	\$774	774	774	952
30	\$838	838	838	1013
36	\$945	945	945	1125
42	\$996	996	996	1173
48	\$1060	1060	1060	1236
60	\$1298	1298	1298	1475

Step	5. Trim/Top Cap Finish	
8Q	folkstone grey	+\$0
BU	black umber	+ \$o
HF	inner tone light	+ \$o
LT	light tone	+ \$o
LU	soft white	+\$0
MT	medium tone	+ \$o
WL	sandstone	+\$0
WN	warm grey neutral	+ \$o

Step 6	6. Cable Management Finish	
8Q	folkstone grey	+\$o
BU	black umber	+ \$o
HF	inner tone light	+\$ o
LU	soft white	+\$ o
MT	medium tone	+\$ o
WL	sandstone	+\$ o
WN	warm grey neutral	+\$ o

	-		
Sten 7.	Surface	Finish	Side 1

See application chart and textiles list for fabric usage and numbers. First 2 digits of number indicate fabric line; remaining digit(s) indicate fabric color.

For 24" wide (24), 30" wide (30), 36" wide (36), 42" wide (42) AND 48" wide (48)

	39	47	53	62	67
Price Category 1	+\$o	0	0	0	0
Price Category 2	+\$11	15	16	17	18
Price Category 3	+\$25	35	39	40	46
Price Category 4	+\$54	60	64	65	72
					85
Price Category 1	•				+\$o
Price Category 2					+\$19
Price Category 3					+\$49
Price Category 4					+\$79

For 60" wide (60)					
	39	47	53	62	67
Price Category 1	+\$0	0	0	0	0
Price Category 2	+\$11	15	16	17	18
Price Category 3	+\$25	35	39	40	46
•••••					85
Price Category 1	•				+\$0
Price Category 2					+\$19
Price Category 3					+\$49

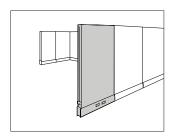
Step 8. Surface Finish Side 2

See application chart and textiles list for fabric usage and numbers. First 2 digits of number indicate fabric line; remaining digit(s) indicate fabric color.

For 24" wide (24), 30" wide (30), 36" wide (36), 42" wide (42) AND 48" wide (48)

Wide (40)					
	39	47	53	62	67
Price Category 1	+\$o	0	0	0	0
Price Category 2	+\$11	15	16	17	18
Price Category 3	+\$25	35	39	40	46
Price Category 4	+\$54	60	64	65	72
					85
Price Category 1					+\$0
Price Category 2					+\$19
Price Category 3					+\$49
Price Category 4					+\$79

For 60" wide (60)					
	39	47	53	62	67
Price Category 1	+\$0	0	0	0	0
Price Category 2	+\$11	15	16	17	18
Price Category 3	+\$25	35	39	40	46
					85
Price Category 1					+\$o
Price Category 2					+\$19
Price Category 3					+\$49



Specification Informat	on
Step 1.	
A1131.	

Step	2. Height			
53	53" high			
62	62" high			
67	67" high			
85	85" high			

Step 3.	Width
12	12" wide
24	24" wide
30	30" wide
36	36" wide
42	42" wide
48	48" wide
60	6o" wide

Step 4. Power	
For 12" wide (12)	

N	(N) nonpowered with no receptacle locations
G	(G) 4-circuit power with no receptacle locations $% \left(\mathbf{G}\right) =\left(\mathbf{G}\right) $

For 24" wide (24), 30" wide (30), 36" wide (36), 42" wide (42), 48" wide (48), or 60" wide (60)

N	(N) nonpowered with no receptacle locations
R	(R) nonpowered with 2 receptacle locations per side (meets
	Chicago electrical code requirements)

- (J) nonpowered with 2 receptacle and 1 communication port locations per side
- G (G) 4-circuit power with 2 receptacle and 1 communication port locations per side

Prices for Steps 1-4.				
	N	R	J	G
A1131. 53 12	\$560	_	_	734
24	\$635	635	635	808
30	\$690	690	690	863
36	\$771	771	771	941
42	\$809	809	809	979
48	\$853	853	853	1023
60	\$1043	1043	1043	1214

62 12	\$586	_	_	756
24	\$640	640	640	811
30	\$695	695	695	867
36	\$783	783	783	952
42	\$816	816	816	987
48	\$863	863	863	1031
60	\$1052	1052	1052	1222
67 12	\$599	_	_	772
24	\$663	663	663	832
30	\$716	716	716	888
36	\$800	800	800	971
42	\$838	838	838	1010
48	\$887	887	887	1057
60	\$1065	1065	1065	1237
85 12	\$689	_	_	859
24	\$754	754	754	927
30	\$824	824	824	997
36	\$929	929	929	1098
42	\$979	979	979	1151
48	\$1043	1043	1043	1214
60	\$1277	1277	1277	1448

Step 5	,. Trim/Top Cap Finish	
8Q	folkstone grey	+\$0
BU	black umber	+ \$o
HF	inner tone light	+\$0
LT	light tone	+\$0
LU	soft white	+\$0
MT	medium tone	+\$0
WL	sandstone	+\$0
WN	warm grey neutral	+\$0

Cable Management Finish	
folkstone grey	+\$o
black umber	+\$ 0
inner tone light	+\$o
soft white	+\$o
medium tone	+ \$o
sandstone	+\$o
warm grey neutral	+\$o
	folkstone grey black umber inner tone light soft white medium tone sandstone

8Q

BU

HF

MT

WL

folkstone grey

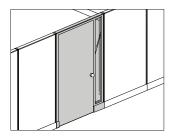
inner tone light

warm grey neutral

medium tone

sandstone

black umber



Step 7. Surface Finish Side 1

See application chart and textiles list for fabric usage and numbers. First 2 digits of number indicate fabric line; remaining digit(s) indicate fabric color.

For 12" wide (12), 24" wide (24), 30" wide (30), 36" wide (36), 42" wide (42) AND 48" wide (48)

	53	62	67	85
Price Category 1	+\$0	0	0	0
Price Category 2	+\$16	17	18	19
Price Category 3	+\$39	40	46	49
Price Category 4	+\$64	65	72	79

For 60" wide (60)				
	53	62	67	85
Price Category 1	+\$0	0	0	0
Price Category 2	+\$16	17	18	19
Price Category 3	+\$39	40	46	49

Step 8. Surface Finish Side 2

See application chart and textiles list for fabric usage and numbers. First 2 digits of number indicate fabric line; remaining digit(s) indicate fabric color.

For 12" wide (12), 24" wide (24), 30" wide (30), 36" wide (36), 42" wide (42) AND 48" wide (48)

	53	62	67	85
Price Category 1	+\$0	0	0	0
Price Category 2	+\$16	17	18	19
Price Category 3	+\$39	40	46	49
Price Category 4	+\$64	65	72	79
For 60" wide (60)				
	53	62	67	85
Price Category 1	+\$0	0	0	0
Price Category 2	+\$16	17	18	19
Price Category 3	+\$39	40	46	49

A119:	1.8548	\$3024
		+,,
Step 2	2. Frame Finish	
8Q	folkstone grey	+\$0
BU	black umber	+\$0
HF	inner tone light	+\$0
LT	light tone	+\$0
MT	medium tone	+\$0
WL	sandstone	+\$0
WN	warm grey neutral	+\$0
Step 3	3. Door Finish	
Solid-	Color Laminate	
8Q	folkstone grey	+\$0
HF	inner tone light	+\$0
HT	inner tone	+\$0
LT	light tone	+\$0
WL	sandstone	+\$0
WN	warm grey neutral	+\$0
Step 2	4. Knob Handle	
NN	none	+\$0
LV	lever - silver	+\$400
Step	5. Side Panel Acrylic Finish	
TR	clear	+\$0
Step 6	6. Trim/Top Cap Finish	
8Q	folkstone grey	+\$0
BU	black umber	+\$0
HF	inner tone light	+\$0
LT	light tone	+\$0
MT	medium tone	+\$0
WL	sandstone	+\$0
WN	warm grey neutral	+\$0

+\$o

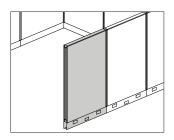
+\$0

+\$0

+\$0

+\$o

+\$0



Specification Information	
Step 1.	
A8120.	

Step	Step 2. Height						
32	32" high						
39	39" high						
47	47" high						
53	53" high						
62	62" high						
67	67" high						
85	85" high						

Step	3. Width			
24	24" wide			
30	30" wide			
36	36" wide			
42	42" wide			
48	48" wide			
60	6o" wide			

Step 4.	Power
N	(N) nonpowered with no receptacle locations
R	(R) nonpowered with 2 receptacle locations per side (meets
	Chicago electrical code requirements)
J	(J) nonpowered with 2 receptacle and 1 communication port
	locations per side
G	(G) 4-circuit power with 2 receptacle and 1 communication port
	locations per side

Prices for Steps 1-4.				
	N	R	J	G
A8120. 32 24	\$410	410	410	579
30	\$447	447	447	618
36	\$504	504	504	674
42	\$532	532	532	703
48	\$557	557	557	731
60	\$692	692	692	864
39 24	\$426	426	426	595
30	\$465	465	465	636
36	\$527	527	527	694
42	\$553	553	553	725
48	\$582	582	582	752
60	\$720	720	720	890

47	24	\$450	450	450	620
	30	\$503	503	503	672
	36	\$576	576	576	745
	42	\$637	637	637	807
	48	\$659	659	659	826
	60	\$809	809	809	978
53	24	\$461	461	461	630
	30	\$523	523	523	692
	36	\$610	610	610	782
	42	\$661	661	661	831
	48	\$703	703	703	871
	60	\$865	865	865	1034
62	24	\$527	527	527	694
	30	\$591	591	591	760
	36	\$686	686	686	855
	42	\$731	731	731	900
	48	\$782	782	782	952
	60	\$967	967	967	1138
67	24	\$535	535	535	705
	30	\$601	601	601	771
	36	\$693	693	693	865
	42	\$740	740	740	908
	48	\$788	788	788	958
	60	\$972	972	972	1143
85	24	\$631	631	631	801
	30	\$701	701	701	870
	36	\$810	810	810	989
	42	\$863	863	863	1031
	48	\$916	916	916	1087
	60	\$1131	1131	1131	1301

Step	5. Trim/Top Cap Finish	
8Q	folkstone grey	+\$o
BU	black umber	+\$o
HF	inner tone light	+\$o
LT	light tone	+\$o
LU	soft white	+\$o
MT	medium tone	+\$o
WL	sandstone	+\$o
WN	warm grey neutral	+\$ o

Step 6	5. Cable Management Finish	
8Q	folkstone grey	+\$0
BU	black umber	+\$0
HF	inner tone light	+ \$0
LU	soft white	+\$0
MT	medium tone	+\$0
WL	sandstone	+\$0
WN	warm grey neutral	+\$0

Step 7. Surface Finish Side 1

See application chart and textiles list for fabric usage and numbers. First 2 digits of number indicate fabric line; remaining digit(s) indicate fabric color.

	32	39	47	53	62
Price Category 1	+\$0	0	0	0	0
Price Category 2	+\$10	11	15	16	17
Price Category 3	+\$24	25	35	39	40
Price Category 4	+\$54	54	60	64	65
				67	85
Price Category 1	•••••			+\$0	О
Price Category 2				+\$18	19
Price Category 3				+\$46	49
Price Category 4				+\$72	79

For 60" wide (60)					
	32	39	47	53	62
Price Category 1	+\$0	0	0	0	0
Price Category 2	+\$10	11	15	16	17
Price Category 3	+\$24	25	35	39	40
				67	85
Price Category 1				+\$o	0
Price Category 2				+\$18	19
Price Category 3				+\$46	49

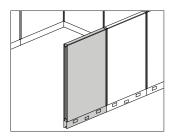
Step 8. Surface Finish Side 2

See application chart and textiles list for fabric usage and numbers. First 2 digits of number indicate fabric line; remaining digit(s) indicate fabric color.

For 24" wide (24), 30" wide (30), 36" wide (36), 42" wide (42) AND 48" wide (48)

Wide (40)					
	32	39	47	53	62
Price Category 1	+\$0	0	0	0	0
Price Category 2	+\$10	11	15	16	17
Price Category 3	+\$24	25	35	39	40
Price Category 4	+\$54	54	60	64	65
				67	85
Price Category 1				+\$o	0
Price Category 2				+\$18	19
Price Category 3				+\$46	49
Price Category 4				+\$72	79
For 60" wide (60)					
	32	39	47	53	62
Price Category 1	+\$0	0	0	0	0
Price Category 2	+\$10	11	15	16	17
Price Category 3	+\$24	25	35	39	40
				67	85
Price Category 1				+\$o	0
Price Category 2				+\$18	19
Price Category 3				+\$46	49

Tackable Acoustical-Barrier Panel, A8125. Thin Base



Specification Information	
Step 1.	
A8125.	

Step	2. Height			
39	39" high			
47	47" high			
53	53" high			
62	62" high			
67	67" high			
85	85" high			

Step	3. Width			
24	24" wide			
30	30" wide			
36	36" wide			
42	42" wide			
48	48" wide			
60	6o" wide			

Step 4.	Power
N	(N) nonpowered with no receptacle locations
R	(R) nonpowered with 2 receptacle locations per side (meets
	Chicago electrical code requirements)
J	(J) nonpowered with 2 receptacle and 1 communication port
	locations per side
G	(G) 4-circuit power with 2 receptacle and 1 communication port
	locations per side

Prices for Steps 1-4.				
	N	R	J	G
A8125. 39 24	\$568	568	568	743
30	\$620	620	620	799
36	\$671	671	671	847
42	\$685	685	685	861
48	\$709	709	709	883
60	\$861	861	861	1039
47 24	\$600	600	600	777
30	\$673	673	673	850
36	\$732	732	732	908
42	\$785	785	785	962
48	\$798	798	798	974
60	\$965	929	965	1143

53	24	\$646	646	646	822
	30	\$701	701	701	879
	36	\$782	782	782	959
	42	\$820	820	820	999
	48	\$867	867	867	1045
	60	\$1060	1060	1060	1236
62	24	\$649	649	649	825
	30	\$707	707	707	882
	36	\$795	795	795	970
	42	\$828	828	828	1008
	48	\$878	878	878	1054
	60	\$1066	1066	1066	1243
67	24	\$673	673	673	850
	30	\$729	729	729	905
	36	\$814	814	814	992
	42	\$851	851	851	1027
	48	\$900	900	900	1078
	60	\$1083	1083	1083	1261
85	24	\$774	774	774	952
	30	\$838	838	838	1013
	36	\$945	945	945	1125
	42	\$996	996	996	1173
	48	\$1060	1060	1060	1236
	60	\$1298	1298	1298	1475

Step	5. Trim/Top Cap Finish	
8Q	folkstone grey	+\$0
BU	black umber	+ \$o
HF	inner tone light	+ \$o
LT	light tone	+ \$o
LU	soft white	+ \$o
MT	medium tone	+ \$o
WL	sandstone	+ \$o
WN	warm grey neutral	+\$o

Step	6. Cable Management Finish	
8Q	folkstone grey	+ \$o
BU	black umber	+ \$o
HF	inner tone light	+ \$o
LU	soft white	+ \$o
MT	medium tone	+ \$o
WL	sandstone	+ \$o
WN	warm grey neutral	+\$0

Tackable Acoustical-Barrier Panel, Thin Base *continued*

See application chart and textiles list for fabric usage and numbers. First 2 digits of number indicate fabric line; remaining digit(s) indicate fabric color.

For 24" wide (24), 30" wide (30), 36" wide (36), 42" wide (42) AND 48" wide (48)

	39	47	53	62	67
Price Category 1	+\$0	0	0	0	0
Price Category 2	+\$11	15	16	17	18
Price Category 3	+\$25	35	39	40	46
Price Category 4	+\$54	60	64	65	72
					85
Price Category 1					+\$o
Price Category 2					+\$19
Price Category 3					+\$49
Price Category 4					+\$79

For 60" wide (60)					
	39	47	53	62	67
Price Category 1	+\$0	0	0	0	0
Price Category 2	+\$11	15	16	17	18
Price Category 3	+\$25	35	39	40	46
					85
Price Category 1	•				+\$0
Price Category 2					+\$19
Price Category 3					+\$49

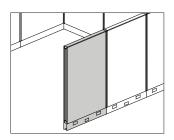
Step 8. Surface Finish Side 2

See application chart and textiles list for fabric usage and numbers. First 2 digits of number indicate fabric line; remaining digit(s) indicate fabric color.

For 24" wide (24), 30" wide (30), 36" wide (36), 42" wide (42) AND 48" wide (48)

11.00 (40)					
	39	47	53	62	67
Price Category 1	+\$0	0	0	0	0
Price Category 2	+\$11	15	16	17	18
Price Category 3	+\$25	35	39	40	46
Price Category 4	+\$54	60	64	65	72
					85
Price Category 1					+\$o
Price Category 2					+\$19
Price Category 3					+\$49
Price Category 4					+\$79

For 60" wide (60)					
	39	47	53	62	67
Price Category 1	+\$0	0	0	0	0
Price Category 2	+\$11	15	16	17	18
Price Category 3	+\$25	35	39	40	46
					85
Price Category 1					+\$o
Price Category 2					+\$19
Price Category 3					+\$49



Specification Information	
Step 1.	
A8131.	

Step	2. Height				
53	53" high				
62	62" high				
67	67" high				
85	85" high				

Step	3. Width			
24	24" wide			
30	30" wide			
36	36" wide			
42	42" wide			
48	48" wide			
60	6o" wide			

Step	4. Power
N	(N) nonpowered with no receptacle locations
R	(R) nonpowered with 2 receptacle locations per side (meets
	Chicago electrical code requirements)
J	(J) nonpowered with 2 receptacle and 1 communication port
	locations per side
G	(G) 4-circuit power with 2 receptacle and 1 communication port
	locations per side

Prices for Steps 1-4.				
	N	R	J	G
A8131. 53 24	\$635	635	635	808
30	\$690	690	690	863
36	\$771	771	771	941
42	\$809	809	809	979
48	\$853	853	853	1023
60	\$1043	1043	1043	1214
62 24	\$640	640	640	811
30	\$695	695	695	867
36	\$783	783	783	952
42	\$816	816	816	987
48	\$863	863	863	1031
60	\$1052	1052	1052	1222
67 24	\$663	663	663	832
30	\$716	716	716	888
36	\$800	800	800	971
42	\$838	838	838	1010
48	\$887	887	887	1057
60	\$1065	1065	1065	1237

85 24	\$754	754	754	927
30	\$824	824	824	997
36	\$929	929	929	1098
42	\$979	979	979	1151
48	\$1043	1043	1043	1214
60	\$1277	1277	1277	1448

Step 5	. Trim/Top Cap Finish	
8Q	folkstone grey	+\$o
BU	black umber	+\$o
HF	inner tone light	+\$o
LT	light tone	+\$o
LU	soft white	+\$o
MT	medium tone	+\$o
WL	sandstone	+\$o
WN	warm grey neutral	+\$o

Step 6	. Cable Management Finish	
8Q	folkstone grey	+\$o
BU	black umber	+\$o
HF	inner tone light	+\$o
LU	soft white	+\$o
MT	medium tone	+\$o
WL	sandstone	+\$o
WN	warm grey neutral	+\$o

Step 7. Surface Finish Side 1

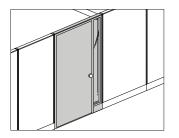
See application chart and textiles list for fabric usage and numbers. First 2 digits of number indicate fabric line; remaining digit(s) indicate fabric color.

For 24" wide (24), 30" wide (30), 36" wide (36), 42" wide (42) AND 48" wide (48)

53

62

Price Category 1	+\$0	0	0	0
Price Category 2	+\$16	17	18	19
Price Category 3	+\$39	40	46	49
Price Category 4	+\$64	65	72	79
For 60" wide (60)				
••••	53	62	67	85
Price Category 1	+\$0	0	0	0
Price Category 2	+\$16	17	18	19
Price Category 3	+\$39	40	46	49



Step 8. Surface Finish Side 2

See application chart and textiles list for fabric usage and numbers. First 2 digits of number indicate fabric line; remaining digit(s) indicate fabric color.

For 24" wide (24), 30" wide (30), 36" wide (36), 42" wide (42) AND 48" wide (48)

	53	62	67	85
Price Category 1	+\$0	0	0	0
Price Category 2	+\$16	17	18	19
Price Category 3	+\$39	40	46	49
Price Category 4	+\$64	65	72	79

For 60" wide (60)				
	53	62	67	85
Price Category 1	+\$o	0	0	0
Price Category 2	+\$16	17	18	19
Price Category 3	+\$39	40	46	49

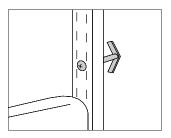
Step 2. Frame Finish BQ folkstone grey	Spec	cification Information	
Step 2. Frame Finish BQ folkstone grey			
BQ folkstone grey	A819	1.8548	\$3024
BU black umber	Step :	2. Frame Finish	
HF inner tone light	8Q	folkstone grey	+\$0
LT light tone	BU	black umber	+\$0
MT medium tone WL sandstone WN warm grey neutral Step 3. Door Finish Solid-Color Laminate BQ folkstone grey HF inner tone light HT inner tone LT light tone WL sandstone WN warm grey neutral Step 4. Knob Handle NN none LV lever - silver Step 5. Side Panel Acrylic Finish TR clear Step 6. Trim/Top Cap Finish BQ folkstone grey HF inner tone light HT inner tone light HS sandstone HS step 5. Side Panel Acrylic Finish TR clear Step 6. Trim/Top Cap Finish BQ folkstone grey HF inner tone light HS sandstone HS sandstone HF inner tone light HS sandstone HS step 7. Cable Management Finish BQ folkstone grey HS step 7. Cable Management Finish	HF	inner tone light	+\$0
WL sandstone	LT	light tone	+\$0
WN warm grey neutral +\$c Step 3. Door Finish Solid-Color Laminate BQ folkstone grey +\$c HF inner tone light +\$c LT light tone +\$c WL sandstone +\$c WN warm grey neutral +\$c Step 4. Knob Handle NN none +\$c LV lever - silver +\$40c Step 5. Side Panel Acrylic Finish TR clear +\$c Step 6. Trim/Top Cap Finish BQ folkstone grey +\$c BU black umber +\$c HF inner tone light +\$c MT medium tone +\$c WL sandstone +\$c WN warm grey neutral +\$c Step 7. Cable Management Finish BQ folkstone grey +\$c BU black umber +\$c HF inner tone light +\$c MT medium tone +\$c WL sandstone +\$c WN warm grey neutral +\$c Step 7. Cable Management Finish BQ folkstone grey +\$c BU black umber +\$c HF inner tone light +\$c MT medium tone +\$c WN warm grey neutral +\$c Step 7. Cable Management Finish BQ folkstone grey +\$c BU black umber +\$c HF inner tone light +\$c MT medium tone +\$c WN warm grey neutral +\$c MT medium tone +\$c ML sandstone +\$c MT medium tone +\$c	MT	medium tone	+\$0
Step 3. Door Finish Solid-Color Laminate BQ folkstone grey +\$c HF inner tone light +\$c HT inner tone LT light tone +\$c WL sandstone +\$c WN warm grey neutral +\$c Step 4. Knob Handle NN none +\$c LV lever - silver +\$400 Step 5. Side Panel Acrylic Finish TR clear +\$c Step 6. Trim/Top Cap Finish BQ folkstone grey +\$c BU black umber +\$c HF inner tone light +\$c LT light tone +\$c MT medium tone +\$c WL sandstone +\$c WN warm grey neutral +\$c Step 7. Cable Management Finish BQ folkstone grey +\$c BU black umber +\$c HF inner tone light +\$c HF inner tone light +\$c HF inner tone HF +\$c HF inner tone light +\$c HF inner	WL	sandstone	+\$0
Solid-Color Laminate BQ folkstone grey +\$c HF inner tone light +\$c HT inner tone +\$c LT light tone +\$c WL sandstone +\$c WN warm grey neutral +\$c WN warm grey neutral +\$c Step 4. Knob Handle NN none +\$c LV lever - silver +\$40c Step 5. Side Panel Acrylic Finish TR clear +\$c Step 6. Trim/Top Cap Finish BQ folkstone grey +\$c BU black umber +\$c HF inner tone light +\$c MT medium tone +\$c WN warm grey neutral +\$c Step 7. Cable Management Finish BQ folkstone grey +\$c BU black umber +\$c MT medium tone +\$c MT	WN	warm grey neutral	+\$0
### A Step 6. Trim/Top Cap Finish ### BBQ folkstone grey ### ### BBQ folkstone grey #### ### BBQ folkstone grey #### ### BBQ folkstone grey #### ### BBQ folkstone grey #### #### #### #### #### ##### ########	Step :	3. Door Finish	
### A Step 6. Trim/Top Cap Finish ### BBQ folkstone grey ### ### BBQ folkstone grey #### ### BBQ folkstone grey #### ### BBQ folkstone grey #### ### BBQ folkstone grey #### #### #### #### #### ##### ########	Solid.	-Color Laminate	
HF inner tone light +\$c HT inner tone +\$c LT light tone +\$c WL sandstone +\$c WN warm grey neutral +\$c Step 4. Knob Handle NN none +\$c LV lever - silver +\$40c Step 5. Side Panel Acrylic Finish TR clear +\$c Step 6. Trim/Top Cap Finish BQ folkstone grey +\$c BU black umber +\$c HF inner tone light +\$c LT light tone +\$c MT medium tone +\$c WL sandstone +\$c WN warm grey neutral +\$c Step 7. Cable Management Finish BQ folkstone grey +\$c BU black umber +\$c WN warm grey neutral +\$c Step 7. Cable Management Finish BQ folkstone grey +\$c BU black umber +\$c WN warm grey neutral +\$c Step 7. Cable Management Finish BQ folkstone grey +\$c BU black umber +\$c WN warm grey neutral +\$c Step 7. Cable Management Finish BQ folkstone grey +\$c BU black umber +\$c WN warm grey neutral +\$c WL sandstone +\$c WL	• • • • • • • • • • • • • • • • • • • •		.¢.
HT inner tone LT light tone WL sandstone WN warm grey neutral Step 4. Knob Handle NN none LV lever - silver Step 5. Side Panel Acrylic Finish TR clear Step 6. Trim/Top Cap Finish BQ folkstone grey BU black umber HF inner tone light LT light tone MT medium tone WL sandstone WN warm grey neutral Step 7. Cable Management Finish BQ folkstone grey BU black umber HF inner tone light HSC Step 7. Cable Management Finish BQ folkstone grey BU black umber HF inner tone light HSC Step 7. Cable Management Finish BQ folkstone grey BU black umber HF inner tone light HSC Step 7. Cable Management Finish BQ folkstone grey BU black umber HF inner tone light HSC Step 7. Cable Management Finish BQ folkstone grey BU black umber HF inner tone light HSC Step 7. Cable Management Finish BQ folkstone grey BU black umber HF inner tone light HSC Step 7. Cable Management Finish BQ folkstone grey BU black umber HF inner tone light HSC Step 7. Cable Management Finish BQ folkstone grey BU black umber HF inner tone light HSC Step 7. Cable Management Finish BQ folkstone grey BU black umber HSC Step 8. Step 8	-	= *	
LT light tone +\$c WL sandstone +\$c WN warm grey neutral +\$c Step 4. Knob Handle NN none +\$c LV lever - silver +\$40c Step 5. Side Panel Acrylic Finish TR clear +\$c Step 6. Trim/Top Cap Finish BQ folkstone grey +\$c BU black umber +\$c HF inner tone light +\$c LT light tone +\$c MT medium tone +\$c WL sandstone +\$c WN warm grey neutral +\$c Step 7. Cable Management Finish BQ folkstone grey +\$c WN warm grey neutral +\$c Step 7. Cable Management Finish BQ folkstone grey +\$c WN warm grey neutral +\$c Step 7. Cable Management Finish BQ folkstone grey +\$c WN warm grey neutral +\$c Step 7. Cable Management Finish BQ folkstone grey +\$c WN warm grey neutral +\$c Step 7. Cable Management Finish BQ folkstone grey +\$c BU black umber +\$c WL sandstone		-	·
WL sandstone +\$c WN warm grey neutral +\$c Step 4. Knob Handle NN none +\$c LV lever - silver +\$40c Step 5. Side Panel Acrylic Finish TR clear +\$c Step 6. Trim/Top Cap Finish BQ folkstone grey +\$c BU black umber +\$c LT light tone +\$c MT medium tone +\$c WL sandstone +\$c WN warm grey neutral +\$c Step 7. Cable Management Finish BQ folkstone grey +\$c WN warm grey neutral +\$c Step 7. Cable Management Finish BQ folkstone grey +\$c WN warm grey neutral +\$c Step 7. Cable Management Finish BQ folkstone grey +\$c BU black umber +\$c HF inner tone light +\$c MT medium tone +\$c WL sandstone +\$			
WN warm grey neutral +\$c Step 4. Knob Handle NN none +\$c LV lever - silver +\$40c Step 5. Side Panel Acrylic Finish TR clear +\$c Step 6. Trim/Top Cap Finish BQ folkstone grey +\$c BU black umber +\$c HF inner tone light +\$c LT light tone +\$c MT medium tone +\$c WL sandstone +\$c WN warm grey neutral +\$c Step 7. Cable Management Finish BQ folkstone grey +\$c BU black umber +\$c MT medium tone ight +\$c MT medium tone +\$c MT sandstone		=	
Step 4. Knob Handle NN none			
NN none +\$c LV lever - silver +\$40c Step 5. Side Panel Acrylic Finish TR clear +\$c Step 6. Trim/Top Cap Finish BQ folkstone grey +\$c BU black umber +\$c HF inner tone light +\$c MT medium tone +\$c WL sandstone +\$c WN warm grey neutral +\$c Step 7. Cable Management Finish BQ folkstone grey +\$c BU black umber +\$c HF inner tone light +\$c MT medium tone +\$c MT sandstone +\$c MT medium tone +\$c MT sandstone +\$c	****	warm grey neutrat	+40
LV lever - silver +\$400 Step 5. Side Panel Acrylic Finish TR clear +\$6 Step 6. Trim/Top Cap Finish BQ folkstone grey +\$6 BU black umber +\$6 HF inner tone light +\$6 LT light tone +\$6 MT medium tone +\$6 WL sandstone +\$6 WN warm grey neutral +\$6 Step 7. Cable Management Finish BQ folkstone grey +\$6 BU black umber +\$6 HF inner tone light +\$6 MT medium tone +\$6 MT sandstone +\$6 MT sa	Step	4. Knob Handle	
Step 5. Side Panel Acrylic Finish TR clear +\$c Step 6. Trim/Top Cap Finish BQ folkstone grey +\$c BU black umber +\$c HF inner tone light +\$c LT light tone +\$c MT medium tone +\$c WL sandstone +\$c WN warm grey neutral +\$c Step 7. Cable Management Finish BQ folkstone grey +\$c BU black umber +\$c HF inner tone light +\$c MT medium tone +\$c MT sandstone +\$c MT sandsto	NN	none	+\$0
TR clear +\$c Step 6. Trim/Top Cap Finish BQ folkstone grey +\$c BU black umber +\$c HF inner tone light +\$c LT light tone +\$c MT medium tone +\$c WL sandstone +\$c WN warm grey neutral +\$c Step 7. Cable Management Finish BQ folkstone grey +\$c BU black umber +\$c HF inner tone light +\$c MT medium tone +\$c WL sandstone +\$c WL sandstone +\$c MT medium tone +\$c MT medium tone +\$c MT medium tone +\$c MT medium tone +\$c MT sandstone	LV	lever - silver	+\$400
Step 6. Trim/Top Cap Finish BQ folkstone grey +\$c BU black umber +\$c HF inner tone light +\$c LT light tone +\$c MT medium tone +\$c WL sandstone +\$c WN warm grey neutral +\$c Step 7. Cable Management Finish BQ folkstone grey +\$c BU black umber +\$c HF inner tone light +\$c MT medium tone +\$c WL sandstone +\$c WL san	Step !	5. Side Panel Acrylic Finish	
BQ folkstone grey +\$c BU black umber +\$c HF inner tone light +\$c LT light tone +\$c MT medium tone +\$c WL sandstone +\$c WN warm grey neutral +\$c Step 7. Cable Management Finish BQ folkstone grey +\$c BU black umber +\$c HF inner tone light +\$c MT medium tone +\$c WL sandstone +\$c W	TR	clear	+\$0
BQ folkstone grey +\$c BU black umber +\$c HF inner tone light +\$c LT light tone +\$c MT medium tone +\$c WL sandstone +\$c WN warm grey neutral +\$c Step 7. Cable Management Finish BQ folkstone grey +\$c BU black umber +\$c HF inner tone light +\$c MT medium tone +\$c WL sandstone +\$c W	Step	6. Trim/Top Cap Finish	
HF inner tone light +\$c LT light tone +\$c MT medium tone +\$c WL sandstone +\$c WN warm grey neutral +\$c Step 7. Cable Management Finish BQ folkstone grey +\$c BU black umber +\$c HF inner tone light +\$c MT medium tone +\$c WL sandstone +\$c WL sandstone +\$c	8Q		+\$0
LT light tone +\$c MT medium tone +\$c WL sandstone +\$c WN warm grey neutral +\$c Step 7. Cable Management Finish BQ folkstone grey +\$c BU black umber +\$c HF inner tone light +\$c MT medium tone +\$c WL sandstone +\$c WL sandstone +\$c	BU	black umber	+\$0
MT medium tone +\$c WL sandstone +\$c WN warm grey neutral +\$c Step 7. Cable Management Finish BQ folkstone grey +\$c BU black umber +\$c HF inner tone light +\$c MT medium tone +\$c WL sandstone +\$c	HF	inner tone light	+\$0
WL sandstone +\$c WN warm grey neutral +\$c Step 7. Cable Management Finish BQ folkstone grey +\$c BU black umber +\$c HF inner tone light +\$c MT medium tone +\$c WL sandstone +\$c	LT	light tone	+\$0
WN warm grey neutral +\$c Step 7. Cable Management Finish BQ folkstone grey +\$c BU black umber +\$c HF inner tone light +\$c MT medium tone +\$c WL sandstone +\$c	MT	medium tone	+\$0
Step 7. Cable Management Finish BQ folkstone grey +\$c BU black umber +\$c HF inner tone light +\$c MT medium tone +\$c WL sandstone +\$c	WL	sandstone	+\$0
BQ folkstone grey +\$c BU black umber +\$c HF inner tone light +\$c MT medium tone +\$c WL sandstone +\$c	WN	warm grey neutral	+\$0
BU black umber +\$c HF inner tone light +\$c MT medium tone +\$c WL sandstone +\$c	Step ;	7. Cable Management Finish	
HF inner tone light +\$c MT medium tone +\$c WL sandstone +\$c	8Q	folkstone grey	+\$0
MT medium tone +\$c WL sandstone +\$c	BU	black umber	+\$0
WL sandstone +\$c	HF	inner tone light	+\$0
	MT	medium tone	+\$0
WN warm grey neutral +\$c	WL	sandstone	+\$0
	WN	warm grey neutral	+\$0

A0213.

Step	Step 2. Height				
60	6o" high				
72	72" high				
84	84" high				

Prices for Steps 1-2.	
A0213. 60	\$61
72	\$66
84	\$69

Step :	3. Surface Finish	
8Q	folkstone grey	+\$o
BU	black umber	+\$o
HF	inner tone light	+\$o
LT	light tone	+\$o
LU	soft white	+\$o
MT	medium tone	+\$o
WL	sandstone	+\$o
WN	warm grey neutral	+\$o



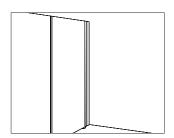
Specification Information

Step 1.

X1192.

Step	Step 2. Size	
1	no. 10, $1^1/2^m$ sheet metal screw	
2	no. 10, 3" sheet metal screw	
3	no. 10, 3" machine screw	

Prices for Steps 1-2.	
X1192. 1	\$31
2	\$31
3	\$53

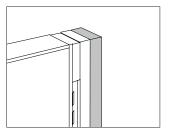


Specification Information
Step 1.
A0210.

Step 2	. Height
27	27" high
34	34" high
42	42" high
48	48" high
57	57" high
62	62" high
80	8o" high

Prices for Steps 1-2.	
AO210. 27	\$68
34	\$73
42	\$73
48	\$73
57	\$78
62	\$78
80	\$86

Step :	3. Surface Finish	
8Q	folkstone grey	+ \$o
BU	black umber	+\$o
HF	inner tone light	+\$o
LT	light tone	+\$o
LU	soft white	+\$o
MT	medium tone	+\$o
WL	sandstone	+\$o
WN	warm grey neutral	+\$o



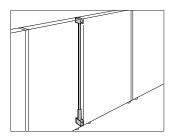
Specification Information	
Step 1.	
A0212.	\$182

Draw Rod

AO215.

Draw Rod, Change of Height

A0219.



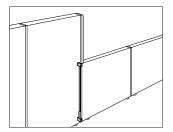
Specification Information

Step 1.

AO215.

Step	2. Height			
27	27" high			
34	34" high			
42	42" high			
48	48" high			
57	57" high			
62	62" high			
80	8o" high			

\$25
\$26
\$26
\$27
\$27
\$27
\$30



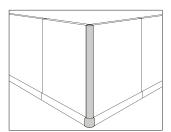
Specification Information

Step 1.

AO219.

Step 2.	. Height	
27	27" high	
34	34" high	
42	42" high	
48	48" high	
57	57" high	
62	62" high	

Prices for Steps 1-2.	
A0219. 27	\$28
34	\$30
42	\$30
48	\$31
57	\$31
62	\$31



Specification Information			
Step 1.	Step 1.		
A1220	A1220.		
Step 2	. Height		
32	32" high		
39	39" high		
47	47" high		
53	53" high		
62	62" high		
67	67" high		
85	85" high		

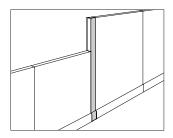
Step 3	. Surface Material
Н	hard surfaced
F	fabric

Н	F
\$119	171
\$123	177
\$138	191
\$146	205
\$156	209
\$158	213
\$179	242
	\$119 \$123 \$138 \$146 \$156 \$158

Step 2	4.	
Surfa	ce Finish	
For ho	ard surfaced (H)	
8Q	folkstone grey	+\$0
BU	black umber	+\$0
HF	inner tone light	+\$0
LT	light tone	+\$0
LU	soft white	+\$0
MT	medium tone	+\$0
WL	sandstone	+\$0
WN	warm grey neutral	+\$0

Trim/	Top Cap Finish	
For fo	abric (F)	
8Q	folkstone grey	+\$0
BU	black umber	+\$ o
HF	inner tone light	+\$ o
LT	light tone	+\$ o
LU	soft white	+\$ o
MT	medium tone	+\$ o
WL	sandstone	+\$ o
WN	warm grey neutral	+\$ o
Step	5. Cable Management Finish	
8Q	folkstone grey	+\$0
BU	black umber	+\$0
HF	inner tone light	+\$ 0
LU	soft white	+\$ 0
MT	medium tone	+\$ o
WL	sandstone	+\$ o
WN	warm grey neutral	+\$0
Step	6. Surface Finish	
For fo	abric (F)	
See a	application chart and textiles list for fabr	ic usage and numbers.
First 2	2 digits of number indicate fabric line; re	emaining digit(s) indicate
fabrio	c color.	
Price	Category 1	+\$0
Price	Category 2	+\$17
Price	Category 3	+\$22
Price	Category 4	+\$29

Spacer A1260.



Specification Information Step 1. A1260.

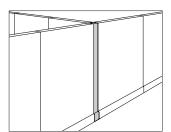
Step	2. Height			
32	32" high			
39	39" high			
47	47" high			
53	53" high			
62	62" high			
67	67" high			
85	85" high			

Step	3. Surface Material		
Н	hard surfaced		
F	fabric		

Prices for Steps 1-3.		
	Н	F
A1260. 32	\$152	194
39	\$156	202
47	\$163	222
53	\$171	232
62	\$190	237
67	\$192	240
85	\$212	276

Step 2	·į.	
Surfac	ce Finish	
For ho	ard surfaced (H)	
8Q	folkstone grey	+\$0
BU	black umber	+\$0
HF	inner tone light	+\$0
LT	light tone	+\$0
MT	medium tone	+\$0
WL	sandstone	+\$0
WN	warm grey neutral	+\$0

Trim/	Top Cap Finish		
For fa	bric (F)		
8Q	folkstone grey	+\$o	
BU	black umber	+\$o	
HF	inner tone light	+\$o	
LT	light tone	+\$o	
MT	medium tone	+\$o	
WL	sandstone	+\$o	
WN	warm grey neutral	+\$o	
Step	. Cable Management Finish		
8Q	folkstone grey	+\$o	
BU	black umber	+\$o	
HF	inner tone light	+\$o	
MT	medium tone	+\$o	
WL	sandstone	+\$o	
WN	warm grey neutral	+\$0	
Step 6	5. Surface Finish		
For fa	bric (F)		
See a	oplication chart and textiles list for fabric usage and a	numbers.	
First 2	digits of number indicate fabric line; remaining digi	t(s) indicate	
fabric	color.		
Price Category 1			
Price Category 2 +			
Price	Price Category 3 +\$		
Price Category 4 +\$			



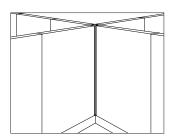
Specif	Specification Information			
Step 1.				
A1230.				
Step 2.	. Height			
32	32" high			
39	39" high			
47	47" high			
53	53" high			
62	62" high			
67	67" high			
85	85" high			

Step 3	Step 3. Surface Material			
Н	hard surfaced			
F	fabric			

Prices for Steps 1-3.		
	Н	F
A1230. 32	\$207	261
39	\$216	271
47	\$229	292
53	\$245	304
62	\$264	311
67	\$266	315
85	\$302	361

Step	4.	
Surfa	ce Finish	
	ard surfaced (H)	
8Q	folkstone grey	+\$0
BU	black umber	+\$ o
HF	inner tone light	+\$ o
LT	light tone	+\$ o
LU	soft white	+\$ o
MT	medium tone	+\$0
WL	sandstone	+ \$o
WN	warm grey neutral	+\$o

Trim/	Top Cap Finish	
For fa	abric (F)	
8Q	folkstone grey	+\$0
BU	black umber	+\$0
HF	inner tone light	+\$0
LT	light tone	+\$0
LU	soft white	+\$0
MT	medium tone	+\$0
WL	sandstone	+\$0
WN	warm grey neutral	+\$0
Step	5. Cable Management Finish	
8Q	folkstone grey	+\$ o
BU	black umber	+\$ o
HF	inner tone light	+\$ o
LU	soft white	+\$ o
MT	medium tone	+ \$o
WL	sandstone	+\$ 0
WN	warm grey neutral	+\$0
Step	6. Surface Finish	
For fa	abric (F)	
See a	application chart and textiles list for fabri	c usage and numbers.
First 2	2 digits of number indicate fabric line; re	maining digit(s) indicate
fabric	c color.	
Price	Category 1	+\$ o
Price	Category 2	+\$17
Price	Category 3	+\$22
Price	Category 4	+\$29



Specification Information

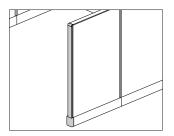
Step 1.

A1240.

Step 2	2. Height			
32H	32" high			
39H	39" high			
47H	47" high			
53H	53" high			
62H	62" high			
67H	67" high			
85H	85" high			

\$258
\$267
\$286
\$310
\$340
\$342
\$383

Step	3. Top Cap Finish	
8Q	folkstone grey	+\$0
BU	black umber	+\$0
HF	inner tone light	+\$0
LT	light tone	+\$0
LU	soft white	+\$0
MT	medium tone	+\$0
WL	sandstone	+\$0
WN	warm grey neutral	+\$0



Specification Information

Step 1.

A1271.

Step	2. Height			
32	32" high			
39	39" high			
47	47" high			
53	53" high			
62	62" high			
67	67" high			
85	85" high			

Step 3. Configuration

Т with transaction surface end support

Prices for Steps 1-3.		
	H	T
A1271. 32	\$56	102
39	\$60	104
47	\$63	108
53	\$65	115
62	\$67	119
67	\$67	119
85	\$72	122

Step 4. Surface Finish				
8Q	folkstone grey	+\$0		
BU	black umber	+\$0		
HF	inner tone light	+\$0		
LT	light tone	+\$0		
LU	soft white	+\$0		
MT	medium tone	+\$0		
WL	sandstone	+\$0		
WN	warm grey neutral	+\$0		

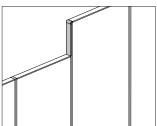
Step	5. Cable Management Finish	
8Q	folkstone grey	+\$0
BU	black umber	+\$0
HF	inner tone light	+\$0
LU	soft white	+\$0
MT	medium tone	+\$0
WL	sandstone	+\$0
WN	warm grey neutral	+\$0

Finished End, Change of Height, Panel/Panel


AO272.

Finished End, Change of Height, Panel/Connector

AO259.



Action Office® Series 2 Walls



_
- 111

Spec	Specification Information		
Step	1.	_	
A025	59.	\$30	
Step	2. Surface Finish		
8Q	folkstone grey	+\$0	
BU	black umber	+\$0	
HF	inner tone light	+\$0	
LT	light tone	+\$0	
LU	soft white	+\$0	
MT	medium tone	+ \$o	
WL	sandstone	+ \$o	
WN	warm grev neutral	+\$o	

A0272.		\$31
Step	2. Surface Finish	
8Q	folkstone grey	+\$o
BU	black umber	+\$0
HF	inner tone light	+\$0
LT	light tone	+\$0
LU	soft white	+\$0
MT	medium tone	+\$0
WL	sandstone	+\$0
WN	warm grey neutral	+\$0

MT

WL

WN

medium tone

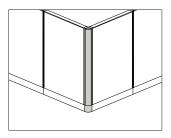
warm grey neutral

sandstone

+\$o

+\$o

+\$o



Specification Information	
Step 1.	
A8220.	

Step	Step 2. Height					
32	32" high					
39	39" high					
47	47" high					
53	53" high					
62	62" high					
67	67" high					
85	85" high					

Step 3. Surface Material				
Н	hard surfaced			
F	fabric			

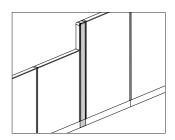
Prices for Steps 1-3.		
	Н	F
N8220. 32 39 47 53 62 67	\$123	171
39	\$128	177
47	\$143	191
53	\$150	205
62	\$161	209
67	\$163	213
85	\$185	242

Surfa	ce Finish	
For h	ard surfaced (H)	
8Q	folkstone grey	+\$0
BU	black umber	+\$0
HF	inner tone light	+\$0
LT	light tone	+\$0
LU	soft white	+\$0
MT	medium tone	+\$0
WL	sandstone	+\$0
WN	warm grey neutral	+\$0

Trim/T	Trim/Top Cap Finish			
For fab	ric (F)			
8Q	folkstone grey	+\$0		
BU	black umber	+ \$o		
HF	inner tone light	+ \$o		
LT	light tone	+ \$o		
LU	soft white	+\$0		
MT	medium tone	+\$0		
WL	sandstone	+ \$o		
WN	warm grey neutral	+\$0		
Step 5.	Cable Management Finish			
8Q	folkstone grey	+\$0		
BU	black umber	+ \$o		
HF	inner tone light	+\$0		
LU	soft white	+\$0		

Step 6. Surface Finish		
For fabric (F)		
See application chart and textiles list for fabric usage a	and numbers.	
First 2 digits of number indicate fabric line; remaining digit(s) indicate		
fabric color.		
Price Category 1	+\$ o	
Price Category 2	+\$17	
Price Category 3	+\$22	
Price Category 4	+\$29	

Step 4.



Specification Information
Step 1.
A8260.

Step 2. Height		
32	32" high	
39	39" high	
47	47" high	
53	53" high	
62	62" high	
67	67" high	
85	85" high	

Step 3. Surface Material		
Н	hard surfaced	
F	fabric	

Prices for Steps 1-3.		
	Н	F
A8260. 32	\$148	196
39	\$152	203
47	\$159	223
53	\$168	233
62	\$186	238
67	\$189	242
85	\$207	278

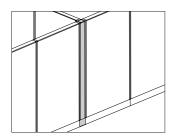
Step	4.	
Surfa	ce Finish	
For h	ard surfaced (H)	
8Q	folkstone grey	+ \$c
BU	black umber	+\$0
HF	inner tone light	+\$0
LT	light tone	+\$0
MT	medium tone	+\$0
WL	sandstone	+\$0
WN	warm grey neutral	+\$0
	5 ,	

	Top Cap Finish	
***************************************	bric (F)	
8Q	folkstone grey	+\$0
BU	black umber	+\$0
HF	inner tone light	+\$0
LT	light tone	+\$0
MT	medium tone	+ \$0
WL	sandstone	+ \$o
WN	warm grey neutral	+\$0
Step	5. Cable Management Finish	
8Q	folkstone grey	+\$0
BU	black umber	+\$o
HF	inner tone light	+\$0
MT	medium tone	+\$o
WL	sandstone	+\$o
WN	warm grey neutral	+\$0
Step	6. Surface Finish	
	bric (F)	
•	pplication chart and textiles list for fabric usage and num	nhers.
	e digits of number indicate fabric line; remaining digit(s)	
	color.	
,	Category 1	+\$0
	Category 2	+\$17
	Category 2	+\$17
	G , 3	,
Price	Category 4	+\$29

+\$o

+\$o

+\$o



Specification Information	
Step 1.	
A8230.	

Step	2. Height			
32	32" high			
39	39" high			
47	47" high			
53	53" high			
62	62" high			
67	67" high			
85	85" high			

Step 3	. Surface Material
Н	hard surfaced
F	fabric

\$208 \$217	262 272
\$217	272
. ,	2/2
\$230	294
\$246	306
\$265	313
\$267	316
\$304	363
	\$246 \$265 \$267

Surfa	ce Finish	
For h	ard surfaced (H)	
8Q	folkstone grey	+\$0
BU	black umber	+\$0
HF	inner tone light	+\$0
LT	light tone	+\$0
LU	soft white	+\$0
MT	medium tone	+\$0
WL	sandstone	+\$0
WN	warm grey neutral	+\$0

Trim/	Top Cap Finish	
For fa	bric (F)	
8Q	folkstone grey	+\$0
BU	black umber	+ \$o
HF	inner tone light	+ \$o
LT	light tone	+ \$o
LU	soft white	+ \$o
MT	medium tone	+ \$o
WL	sandstone	+ \$o
WN	warm grey neutral	+ \$o
Step	5. Cable Management Finish	
8Q	folkstone grey	+ \$o
BU	black umber	+ \$o
HF	inner tone light	+\$o
LU	soft white	+\$o

Step 6. Surface Finish	
For fabric (F)	
See application chart and textiles list for fabric usage and num	bers.
First 2 digits of number indicate fabric line; remaining digit(s)	indicate
fabric color.	
Price Category 1	+\$o
Price Category 2	+\$17
Price Category 3	+\$22
Price Category 4	+\$29

medium tone

warm grey neutral

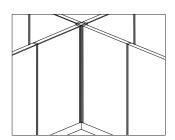
sandstone

MT

WL

WN

Step 4.



S	pecific	ation	Inform	ation
_	DECITIC	ativii		IGLIVII

Step 1.

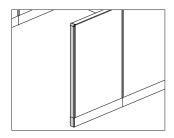
A8240.

Step 2	. Height			
32H	32" high			
39H	39" high			
47H	47" high			
53H	53" high			
62H	62" high			
67H	67" high			
85H	85" high			

Prices for Steps 1-2.	
A8240. 32H	\$258
39H	\$267
47H	\$286
53H	\$310
62H	\$340
67Н	\$342
85H	\$383

Step 3	3. Surface Finish	
8Q	folkstone grey	+\$o
BU	black umber	+\$o
HF	inner tone light	+\$o
LT	light tone	+\$o
LU	soft white	+\$o
MT	medium tone	+\$o
WL	sandstone	+\$o
WN	warm grey neutral	+\$o

Step	4. Cable Management Finish	
8Q	folkstone grey	+\$o
BU	black umber	+\$o
HF	inner tone light	+\$o
LU	soft white	+\$o
MT	medium tone	+\$o
WL	sandstone	+\$o
WN	warm grey neutral	+ \$o



Specification Information

Step 1.

A8271.

Step	2. Height			
32	32" high			
39	39" high			
47	47" high			
53	53" high			
62	62" high			
67	67" high			
85	85" high			

Step 3. (Configuration
-----------	---------------

H standard

T with transaction surface end support

Prices for Steps 1-3.		
	Н	Т
A8271. 32	\$49	93
39	\$51	95
47	\$55	98
53	\$56	105
62	\$58	109
67	\$58	109
85	\$63	112

Step 4	. Surface Finish	
8Q	folkstone grey	+ \$0
BU	black umber	+\$o
HF	inner tone light	+\$o
LT	light tone	+\$o
LU	soft white	+\$o
MT	medium tone	+\$o
WL	sandstone	+\$o
WN	warm grey neutral	+\$o

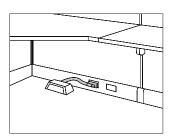
Step 5. Cable Management Finish			
8Q	folkstone grey	+\$o	
BU	black umber	+\$o	
HF	inner tone light	+\$o	
LU	soft white	+\$o	
MT	medium tone	+\$o	
WL	sandstone	+\$o	
WN	warm grey neutral	+\$o	

Action Office® Series 2 Walls

Base Power Entry, Direct Connect, 4 Circuit

A1322.

Base Power Entry, Junction Box, 4 A1323. Circuit



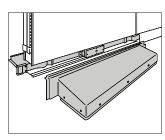
C			
Specifi	cation	llmom	ikililoji

Step 1.

A1322.

Step 2. Length		
06E	6' long	
24E	24' long	

Prices for Steps 1-2.	
A1322. 06E	\$180
24E	\$360



Specification Information

Step 1.

A1323.

Step 2	. Width			
24E	24" wide			
30E	30" wide			
36E	36" wide			
42E	42" wide			
48E	48" wide			
60E	6o" wide			

Prices for Steps 1-2.	
A1323. 24E	\$522
30E	\$522
36E	\$541
42E	\$565
48E	\$582
60E	\$625

Step 3. Cable Management Finish		
BU	black umber	+\$o
MT	medium tone	+\$o

Step 1.

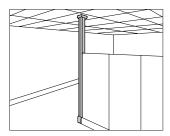
A8323.

Step 2. Width				
24E	24" wide			
30E	30" wide			
36E	36" wide			
42E	42" wide			
48E	48" wide			
60E	6o" wide			

\$473
\$473
\$489
\$511
\$526
\$566

Step 3	3. Cable Management Finish	
8Q	folkstone grey	+\$o
BU	black umber	+\$ o
HF	inner tone light	+\$ o
LU	soft white	+\$ o
MT	medium tone	+\$ o
WL	sandstone	+\$o
WN	warm grey neutral	+\$0

Ceiling Power Entry, Internal Direct Connect



Specification Information

Step 1.

A1325.

Step	2. Height		
39	39" high		
47	47" high		
53	53" high		
62	62" high		
67	67" high		
85	85" high		

Step	3. Power
N	(N) nonpowered
Ε	(E) powered

	N	E
A1325. 39	\$277	546
47	\$282	551
53	\$294	557
62	\$328	595
67	\$328	595
85	\$343	609

Step 4.	Surface Finish	
8Q	folkstone grey	+\$o
BU	black umber	+\$o
HF	inner tone light	+\$o
LT	light tone	+\$o
LU	soft white	+\$o
MT	medium tone	+\$o
WL	sandstone	+\$o
WN	warm grey neutral	+\$o

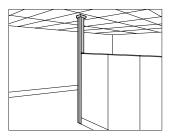
	Step !	5. Cable Management Finish	
8	BQ	folkstone grey	+\$o
ı	BU	black umber	+ \$o
ı	HF	inner tone light	+ \$o
ı	LU	soft white	+ \$o
I	MT	medium tone	+ \$o
1	WL	sandstone	+ \$o
1	WN	warm grey neutral	+ \$o

Ceiling Power Entry, Internal Direct Connect, Thin Base

A8325.

Base Power Adapter, 4 Circuit

A1354. A1355.



Specification Information

Step 1.

A8325.

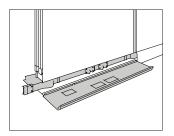
Step	2. Height			
39	39" high			
47	47" high			
53	53" high			
62	62" high			
67	67" high			
85	85" high			

Step 3.	Power
N	(N) nonpowered
E	(E) powered

Prices for Steps 1-3.		
	N	E
A8325. 39	\$244	462
47	\$250	466
53	\$259	471
62	\$291	504
67	\$291	504
85	\$303	516

Step 4	. Surface Finish	
8Q	folkstone grey	+\$0
BU	black umber	+\$o
HF	inner tone light	+\$o
LT	light tone	+\$o
LU	soft white	+\$o
MT	medium tone	+\$o
WL	sandstone	+\$o
WN	warm grey neutral	+\$o

Step	5. Cable Management Finish	
8Q	folkstone grey	+\$o
BU	black umber	+ \$o
HF	inner tone light	+ \$o
LU	soft white	+\$ o
MT	medium tone	+\$ o
WL	sandstone	+ \$o
WN	warm grey neutral	+ \$o



Specification	Information
Stop 1	

A135

Step 2. Side Covers

5. no side covers

4. side covers

Step 3. Width

For no side covers (5.)

06	6" wide
12	12" wide
24	24" wide
30	30" wide
36	36" wide
42	42" wide
48	48" wide
60	6o" wide

For side covers (4.)

24	24" wide
30	30" wide
36	36" wide
42	42" wide
48	48" wide
60	6o" wide

Step 4. Power

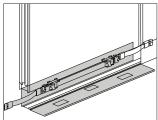
For no side	covers (5.) with 6" wide (06)
• • • • • • • • • • • • • • • • • • • •	
E (E)	4-circuit power

For no side covers (5.) with 12" wide (12), 24" wide (24), 30" wide (30), 36" wide (36), 42" wide (42), 48" wide (48), or 60" wide (60)

E (E) 4-circuit power

For side covers (4.)

G (G) 4-circuit power with 2 receptacle and 1 communication port locations per side



Step	1.
A835	
Step	2. Side Covers
5.	no side covers
4.	side covers
Step	3. Width
• • • • • • • • • • • • • • • • • • • •	o side covers (5.)
06	6" wide
24	24" wide
30	30" wide
36	36" wide
42	42" wide
48	48" wide
60	6o" wide
For si	ide covers (4.)
24	24" wide
30	30" wide
36	36" wide
42	42" wide
48	48" wide
60	6o" wide
Step	4. Power

For no side covers (5.) with 24" wide (24), 30" wide (30), 36" wide (36), 42" wide (42), 48" wide (48), or 60" wide (60)

E (E) 4-circuit power

For side covers (4.)

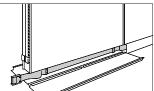
G (G) 4-circuit power with 2 receptacle and 1 communication port locations per side

Prices for Steps 1-4. Ε G A1355. 06 \$183 12 \$183 24 \$183 30 \$183 36 \$183 42 \$183 48 \$183 60 \$183 A1354. 24 \$232 30 \$232 36 \$232 42 \$232 48 \$232 60 \$232

Step	5. Cable Management Finish	
For si	de covers (4.)	
8Q	folkstone grey	+ \$o
BU	black umber	+ \$o
HF	inner tone light	+ \$o
LU	soft white	+ \$o
MT	medium tone	+ \$o
WL	sandstone	+ \$o
WN	warm grey neutral	+ \$o

A1342.

Panel Pass-Through Power Jumper



pecification Information	
tep 1.	
1342.	

Step:	2. Width		
24	24" wide		
30	30" wide		
36	36" wide		
42	42" wide		
48	48" wide		
60	6o" wide		

Prices for Steps 1-2.	
A1342. 24	\$110
30	\$118
36	\$123
42	\$131
48	\$144
60	\$157

Prices for Steps 1-4.				
	E	G		
A8355. 06	\$183	_		
24	\$183	_		
30	\$183	_		
36	\$183	_		
42	\$183	_		
48	\$183	_		
60	\$183	-		
A8354. 24		\$232		
30	_	\$232		
36	_	\$232		
42	_	\$222		

Base Power Adapter, 4 Circuit,

Thin Base continued

48

60

Step	5. Cable Management Finish	
For si	de covers (4.)	
8Q	folkstone grey	+\$0
BU	black umber	+\$o
HF	inner tone light	+\$0
LU	soft white	+\$o
MT	medium tone	+\$o
WL	sandstone	+\$o
WN	warm grey neutral	+\$ o

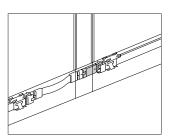
\$232

Power Harness Extender, Thin Base

A8342.

Receptacle, 4 Circuit, 15 Amp (package of 6)

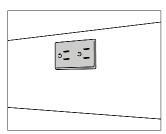
A1311.



Specification Information

Step 1.

A8342. \$31



Specification Information

Step 1.

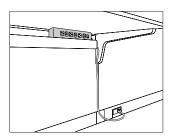
A1311.

Step 2.	Туре
Α	duplex, circuit a
В	duplex, circuit b
C	duplex, circuit c
DN	duplex, circuit d
D	duplex, circuit d, isolated ground

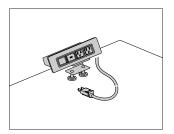
Prices for Steps 1-2.	
A1311. A	\$202
В	\$202
C	\$202
DN	\$202
D	\$202

Step 3.	Receptacle Finish	
8Q	folkstone grey	+\$o
BU	black umber	+\$o
HF	inner tone light	+\$o
LT	light tone	+\$o
LU	soft white	+\$o
MT	medium tone	+\$o
SG	slate grey	+\$o
WL	sandstone	+\$o
WN	warm grey neutral	+ \$o

Action Office® Series 2 Walls



Specification Information	
Step 1.	
NP289	\$101



Specification Information Step 1.

Y1323.

Step 2. Configuration

2 simplex receptacles, 2 data openings

3 simplex receptacles, 3 data openings

Step 3. Power Type

Α power cord with plug end

conduit with open end, for hard-wiring

Step 4. Cord/Conduit Length

03 3' cord/conduit

06 6' cord/conduit

10 10' cord/conduit

20' cord/conduit 20

Step 5. Attachment

G grommet mount

S surface clamp

Prices for	Steps 1-5.						
		03G	035	06G	06 S	10G	105
Y1323. 3	Α	\$271	271	271	271	280	280
	В	\$322	322	322	322	331	331
4	A	\$337	337	337	337	346	346
	В	\$390	390	390	390	400	400
						20G	205
V1222 2	Λ.					\$227	227

Y1323. 3	Α	\$327	327
	В	\$377	377
4	Α	\$395	395
	В	\$446	446

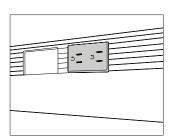
Step 6.	Finish	
ОН	black	+ \$0
01	silver	+\$ 0
OJ	white	+\$0

Receptacle, 4 Circuit, 15 Amp (package of 6)

K1311.

Cable Management Trough, Work Surface Suspended

A0382.



Specification Information

Step 1.

K1311.

Step 2	2. Type
Α	duplex, circuit a
В	duplex, circuit b
C	duplex, circuit c
DN	duplex, circuit d
BI	duplex, circuit b, isolated ground
CI	duplex, circuit c, isolated ground
D	duplex, circuit d, isolated ground

Prices for Steps 1-2.	
K1311. A	\$210
В	\$210
C	\$210
DN	\$210
ВІ	\$210
CI	\$210
D	\$210

Step 3	3. Receptacle Finish	
8Q	folkstone grey	+\$o
BU	black umber	+\$o
CL	cool grey neutral	+\$o
HF	inner tone light	+\$o
LT	light tone	+\$o
LU	soft white	+\$o
MT	medium tone	+\$o
SG	slate grey	+ \$o
WL	sandstone	+\$o
WN	warm grey neutral	+\$o

Specification Information

Step 1.

A0382.

Step 2.	Width
30	30" wide
40	40" wide

Prices for Steps 1-2.	
AO382. 30	\$74
40	\$90

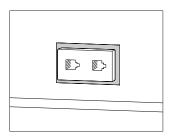
Ste	p 3. Surrace Finish	
BU	black umber	+ \$o
MT	medium tone	+\$ 0

Communication Port Faceplate Reducer

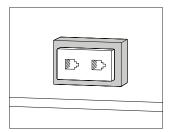
G1189.

Communication Port Faceplate Extender

G1189.

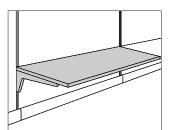


Specification Information	
Step 1.	
G1189.A	\$49



Specification Information

Step 1.			
G1189.B		\$62	
_			
Step 2.	Surface Finish		
8Q	folkstone grey	+\$o	
BU	black umber	+\$o	
CL	cool grey neutral	+\$o	
HF	inner tone light	+\$o	
MT	medium tone	+\$o	
WL	sandstone	+\$o	
WN	warm grey neutral	+\$o	



Specification Information	
Step 1.	
A2310.	
Step 2. Depth	

24	24" deep
30	30" deep

Step 3. Width				
24	24" wide			
30	30" wide			
36	36" wide			
42	42" wide			
48	48" wide			
54	54" wide			
60	6o" wide			
66	66" wide			
72	72" wide			

96

Step 4. Surface Material

96" wide

For 24" wide (24), 30" wide (30), 36" wide (36), 42" wide (42), 48" wide (48), 60" wide (60), 66" wide (66), 72" wide (72), or 96" wide (96)

L laminate top/thermoplastic edgeU laminate top/universal edge

For 54" wide (54)			
L	laminate top/thermoplastic edge		
U	laminate top/universal edge		

Prices for Steps 1-4.		
	L	U
A2310. 24 24	\$249	242
30	\$275	268
36	\$316	308
42	\$338	329
48	\$356	347
54	\$416	405
60	\$456	444
66	\$483	471
72	\$533	520
96	\$716	698

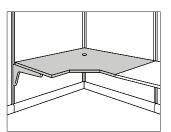
30 24	\$275	268
30	\$327	319
36	\$391	381
42	\$423	412
48	\$440	429
54	\$515	502
60	\$562	548
66	\$602	587
72	\$665	648
96	\$850	829

Sten 5	. Top Finish	
76	light brown walnut	+\$0
80	folkstone grey	+\$0
91	white	+\$0
98	studio white	+\$0
CL	cool grey neutral	+\$0
HF	inner tone light	+\$0
нм	natural maple	+\$0
HP	light anigre	+\$0
НТ	inner tone	+\$0
нх	aged cherry	+\$0
HY	walnut on cherry	+\$0
LA	light ash	+\$0
LBA	clear on ash	+\$0
LBU	medium matte walnut	+\$0
LBB	oak on ash	+\$0
LBC	walnut on ash	+\$0
LBD	dark brown walnut	+\$0
LBE	medium red walnut	+\$0
LBF	neutral twill	+\$0
LBG	sarum twill	+\$0
LBH	earthen twill	+\$0
LBJ	graphite twill	+\$0
LBK	pewter mesh	+\$0
LBL	steel mesh	+\$0
LBM	crisp linen	+\$0
LBN	classic linen	+\$0
LBP	casual linen	+\$0
LBQ	white twill	+\$0
LM	mahogany	+\$0
LT	light tone	+\$0
LU	soft white	+\$0
MT	medium tone	+\$0
WL	sandstone	+\$0
WN	warm grey neutral	+\$0

Squared-Edge Rectangular Work Surface continued

Step 6	6. Edge Finish	
For la	minate top/thermoplastic edge (L)	
76	light brown walnut	+\$0
8Q	folkstone grey	+\$o
8Z	neutral grey	+ \$o
91	white	+\$o
98	studio white	+\$o
BU	black umber	+\$ o
CL	cool grey neutral	+\$ o
HF	inner tone light	+\$0
нм	natural maple	+ \$o
HP	light anigre	+ \$o
HT	inner tone	+ \$o
нх	aged cherry	+ \$o
HY	walnut on cherry	+ \$o
JB	millwork cherry	+ \$o
LA	light ash	+ \$o
LBA	clear on ash	+\$0
LBU	medium matte walnut	+\$ 0
LBB	oak on ash	+\$ 0
LBC	walnut on ash	+\$ 0
LBD	dark brown walnut	+\$0
LBE	medium red walnut	+\$0
LBF	neutral twill	+\$0
LBG	sarum twill	+\$0
LBH	earthen twill	+\$0
LBJ	graphite twill	+\$o
LBK	pewter mesh	+\$o
LBL	steel mesh	+\$0
LBM	crisp linen	+\$o
LBN	classic linen	+\$o
LBP	casual linen	+\$o
LBQ	white twill	+\$0
LU	soft white	+\$0
MT	medium tone	+\$0
WL	sandstone	+\$0
WN	warm grey neutral	+\$0

Step	7. Support Finish	
8Q	folkstone grey	+\$0
BU	black umber	+\$0
HF	inner tone light	+\$0
LT	light tone	+\$0
LU	soft white	+\$0
MT	medium tone	+\$0
WL	sandstone	+\$0
WN	warm grey neutral	+\$0



Specification	Information

Step 1.

A2332.

Ste	n ·	2	Si	70
JIC	μ.	۷٠	JI	20

2436	24" deep x 36" wide
2442	24" deep x 42" wide
2448	24" deep x 48" wide
3036	30" deep x 36" wide
3042	30" deep x 42" wide
3048	30" deep x 48" wide

Step 3. Surface Material

For 24" deep x 36" wide (2436), 30" deep x 36" wide (3036), or 30" deep x 42" wide (3042)

L laminate top/thermoplastic edgeU laminate top/universal edge

For 24" deep x 42" wide (2442), 24" deep x 48" wide (2448), or 30" deep x 48" wide (3048)

L laminate top/thermoplastic edge

Prices for Steps 1-3.

	L	U
A2332. 2436	\$494	481
2442	\$538	_
2448	\$580	_
3036	\$585	570
3042	\$581	566
3048	\$679	_

Step 4	. Top Finish	
76	light brown walnut	+\$o
8Q	folkstone grey	+ \$0
91	white	+ \$0
98	studio white	+\$o
CL	cool grey neutral	+\$o
HF	inner tone light	+\$o
нм	natural maple	+\$o
HP	light anigre	+\$o
HT	inner tone	+\$o
нх	aged cherry	+\$o
HY	walnut on cherry	+\$o
LA	light ash	+\$o
LBA	clear on ash	+\$o
LBU	medium matte walnut	+\$o

LBB	oak on ash	+\$o
LBC	walnut on ash	+\$o
LBD	dark brown walnut	+\$o
LBE	medium red walnut	+\$o
LBF	neutral twill	+\$o
LBG	sarum twill	+\$o
LBH	earthen twill	+\$o
LBJ	graphite twill	+\$o
LBK	pewter mesh	+\$o
LBL	steel mesh	+\$o
LBM	crisp linen	+\$o
LBN	classic linen	+\$o
LBP	casual linen	+\$o
LBQ	white twill	+\$o
LM	mahogany	+\$o
LT	light tone	+\$o
LU	soft white	+\$o
MT	medium tone	+\$o
WL	sandstone	+\$o

Step 5. Edge Finish

warm grey neutral

WN

76	minate top/thermoplastic edge (L)	+\$o
8Q	folkstone grey	+\$0
8Z	neutral grey	+\$0
91	white	+\$0
98	studio white	+\$0
BU	black umber	+ \$o
CL	cool grey neutral	+\$o
HF	inner tone light	+\$o
нм	natural maple	+\$0
HP	light anigre	+\$o
HT	inner tone	+\$o
нх	aged cherry	+\$o
HY	walnut on cherry	+\$o
JB	millwork cherry	+\$0
LA	light ash	+\$0
LBA	clear on ash	+\$0
LBU	medium matte walnut	+\$0
LBB	oak on ash	+\$0
LBC	walnut on ash	+\$0
LBD	dark brown walnut	+\$0
LBE	medium red walnut	+\$0
LBF	neutral twill	+\$0
LBG	sarum twill	+\$0

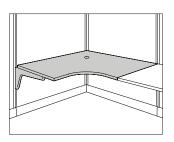
+\$0

Action Office® Work Surfaces

Squared-Edge Corner Work Surface continued

Squared-Edge Concave Corner Work Surface

A2333.



Step 2. Depth

24" deep

24

LBH	earthen twill	+\$o
LBJ	graphite twill	+\$o
LBK	pewter mesh	+\$o
LBL	steel mesh	+\$o
LBM	crisp linen	+\$o
LBN	classic linen	+\$o
LBP	casual linen	+\$o
LBQ	white twill	+\$o
LU	soft white	+\$o
MT	medium tone	+\$o
WL	sandstone	+\$o
WN	warm grey neutral	+\$o

Step	6. Support Finish	
8Q	folkstone grey	+\$o
BU	black umber	+\$ o
HF	inner tone light	+\$ o
LT	light tone	+\$ o
LU	soft white	+\$ o
MT	medium tone	+\$ o
WL	sandstone	+\$ o
WN	warm grey neutral	+\$0

Specification Information	
itep 1.	
2333.	

30	3o" deep			
Step 3	. Width			
36	36" wide			
42	42" wide			
48	48" wide			

Step 4	. Surface Material
L	laminate top/thermoplastic edge

Prices for Steps 1-4.	
	L
A2333. 24 36	\$494
42	\$538
48	\$580
30 36	\$585
42	\$581
48	\$679

Step 5	5. Top Finish	
76	light brown walnut	+\$o
8Q	folkstone grey	+ \$o
91	white	+\$o
98	studio white	+\$o
CL	cool grey neutral	+\$o
HF	inner tone light	+\$o
нм	natural maple	+\$o
HP	light anigre	+\$o
HT	inner tone	+\$o
нх	aged cherry	+\$o
HY	walnut on cherry	+\$o
LA	light ash	+\$o
LBA	clear on ash	+\$o
LBU	medium matte walnut	+\$o
LBB	oak on ash	+\$o
LBC	walnut on ash	+\$o
LBD	dark brown walnut	+\$o
LBE	medium red walnut	+\$o
LBF	neutral twill	+\$0
LBG	sarum twill	+\$o
LBH	earthen twill	+\$o

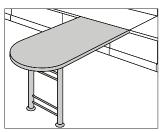
LBJ	graphite twill	+ \$o	MT	medium tone	+\$0
LBK	pewter mesh	+\$o	WL	sandstone	+\$0
LBL	steel mesh	+\$o	WN	warm grey neutral	+\$0
LBM	crisp linen	+\$o			
LBN	classic linen	+\$o	Step	7. Support Finish	
LBP	casual linen	+\$o	8Q	folkstone grey	+\$0
LBQ	white twill	+\$o	BU	black umber	+\$0
LM	mahogany	+\$o	HF	inner tone light	+\$0
LT	light tone	+\$o	LT	light tone	+\$0
LU	soft white	+\$o	LU	soft white	+\$0
MT	medium tone	+\$o	MT	medium tone	+\$0
WL	sandstone	+\$o	WL	sandstone	+\$0
WN	warm grey neutral	+\$0	WN	warm grey neutral	+\$0
Step 6	. Edge Finish				
76	light brown walnut	+\$o			
8Q	folkstone grey	+\$o			

Step 6	5. Edge Finish	
76	light brown walnut	+\$o
8Q	folkstone grey	+\$o
8Z	neutral grey	+\$ o
91	white	+\$o
98	studio white	+\$ o
BU	black umber	+\$ o
CL	cool grey neutral	+\$ o
HF	inner tone light	+\$0
нм	natural maple	+\$0
HP	light anigre	+\$0
HT	inner tone	+\$ o
нх	aged cherry	+\$ o
HY	walnut on cherry	+\$ o
JB	millwork cherry	+\$ o
LA	light ash	+\$ o
LBA	clear on ash	+\$ o
LBU	medium matte walnut	+\$o
LBB	oak on ash	+\$0
LBC	walnut on ash	+\$o
LBD	dark brown walnut	+\$o
LBE	medium red walnut	+\$o
LBF	neutral twill	+\$o
LBG	sarum twill	+\$o
LBH	earthen twill	+\$o
LBJ	graphite twill	+\$o
LBK	pewter mesh	+\$o
LBL	steel mesh	+\$o
LBM	crisp linen	+\$o
LBN	classic linen	+\$o
LBP	casual linen	+\$o
LBQ	white twill	+\$o
LU	soft white	+\$ o

Action Office® Work Surfaces

Squared-Edge Round-End Peninsula

A2350.



Spec	cification Information		LBC	walnut on ash	+\$
Step :			LBD	dark brown walnut	+\$
1235	0.		LBE	medium red walnut	+\$
			LBF	neutral twill	+\$
Step :	2. Depth		LBG	sarum twill	+\$
24	24" deep		LBH	earthen twill	+\$
30	30" deep		LBJ	graphite twill	+\$
			LBK	pewter mesh	+\$
Step :	3. Width		LBL	steel mesh	+\$
			LBM	crisp linen	+\$
For 24	4" deep (24)	_	LBN	classic linen	+5
48	48" wide		LBP	casual linen	+5
60	6o" wide		LBQ	white twill	+5
			LM	mahogany	+5
or 30	o" deep (30)		LT	light tone	+5
48	48" wide		LU	soft white	+5
60	6o" wide		MT	medium tone	+5
72	72" wide		WL	sandstone	+:
			WN	warm grey neutral	+5
	4. Surface Material		-		
L	laminate top/thermoplastic edge			. Edge Finish	
)	- f Ch		76	light brown walnut	+5
rices	s for Steps 1-4.	L	8Q 8Z	folkstone grey	+5 +5
1225	0. 24 48	L \$669	91	neutral grey white	+:
42331	60	\$732	98	studio white	+3
		················	BU	black umber	+5
	30 48 60	\$700 \$749	CL	cool grey neutral	+:
	72	\$749 \$797	HF	inner tone light	+5
	12	4/9/	HM	natural maple	+5
Steni	5. Top Finish		HP	light anigre	+9
29	misted	+\$0	HT	inner tone	+5
76	light brown walnut	+\$0	нх	aged cherry	+5
3Q	folkstone grey	+\$0	HY	walnut on cherry	+5
91	white	+\$0	JB	millwork cherry	+:
98	studio white	+\$0	LA	light ash	+5
CL	cool grey neutral	+\$0	LBA	clear on ash	+5
łF	inner tone light	+\$0	LBU	medium matte walnut	+:
-M	natural maple	+\$0	LBB	oak on ash	+5
ΗP	light anigre	+\$0	LBC	walnut on ash	+5
łT	inner tone	+\$0	LBD	dark brown walnut	+
ΗX	aged cherry	+\$0	LBE	medium red walnut	+5
НΥ	walnut on cherry	+\$0	LBF	neutral twill	+5
LA	light ash	+\$0	LBG	sarum twill	+5
	-	• =			

+\$o

+\$0

+\$0

LBH

LBJ

LBK

earthen twill

graphite twill

pewter mesh

clear on ash

oak on ash

medium matte walnut

LBA

LBU

LBB

+\$o

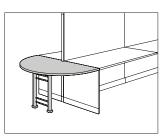
+\$o

+\$0

Squared-Edge Round-End Peninsula *continued*

Squared-Edge D-Shaped Work Surface

A2355.



Specification Information

studio white

black umber

98 BU

+\$o

+\$o

LBL	steel mesh	+ \$o
LBM	crisp linen	+ \$o
LBN	classic linen	+ \$o
LBP	casual linen	+ \$o
LBQ	white twill	+ \$o
LU	soft white	+ \$o
MT	medium tone	+\$ o

Step :	Step 7. Leg Finish				
8Q	folkstone grey	+\$o			
BU	black umber	+\$0			
HF	inner tone light	+\$0			
LT	light tone	+\$0			
LU	soft white	+\$0			
MT	medium tone	+\$0			
WL	sandstone	+\$0			
WN	warm grey neutral	+\$0			

Step 1	l .	
A235	5.50L	\$625
Step 2	2. Top Finish	
76	light brown walnut	+\$o
8Q	folkstone grey	+\$o
91	white	+\$o
98	studio white	+\$ o
CL	cool grey neutral	+\$0
HF	inner tone light	+\$0
нм	natural maple	+\$0
HP	light anigre	+\$0
нт	inner tone	+\$0
нх	aged cherry	+\$ o
HY	walnut on cherry	+\$ o
LA	light ash	+\$ o
LBA	clear on ash	+\$ o
LBU	medium matte walnut	+\$ o
LBB	oak on ash	+\$ o
LBC	walnut on ash	+\$ o
LBD	dark brown walnut	+\$ o
LBE	medium red walnut	+\$ o
LBF	neutral twill	+\$ o
LBG	sarum twill	+\$ o
LBH	earthen twill	+\$ o
LBJ	graphite twill	+\$ o
LBK	pewter mesh	+\$ o
LBL	steel mesh	+\$ o
LBM	crisp linen	+\$ o
LBN	classic linen	+\$ o
LBP	casual linen	+\$ o
LBQ	white twill	+\$ o
LM	mahogany	+\$ o
LT	light tone	+\$ o
LU	soft white	+\$ o
MT	medium tone	+\$ o
WL	sandstone	+\$ o
WN	warm grey neutral	+\$o
Ston	3. Edge Finish	
step <u>:</u> 76	light brown walnut	+\$o
8Q	folkstone grey	+\$0
8Z	neutral grey	+\$0 +\$0
91	white	+\$0

WL

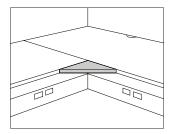
WN

sandstone

warm grey neutral

+\$0

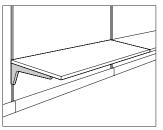
+\$0



CL	cool grey neutral	+\$o	Spec	ification Information	
HF	inner tone light	+\$0	Step 1	1.	
нм	natural maple	+\$0	Y2091	1.	
HP	light anigre	+\$0			
HT	inner tone	+ \$0	Step 2	2. Surface Material	
нх	aged cherry	+ \$0	L	laminate top/thermoplastic edge	
HY	walnut on cherry	+ \$o	U	laminate top/universal edge	
JB	millwork cherry	+\$o			
LA	light ash	+\$0	Prices	for Steps 1-2.	
LBA	clear on ash	+\$o	Y2091	1. L	\$110
LBU	medium matte walnut	+\$0		U	\$107
LBB	oak on ash	+\$o			
LBC	walnut on ash	+\$o	Step 3	3. Top Finish	
LBD	dark brown walnut	+\$0	76	light brown walnut	+\$0
LBE	medium red walnut	+\$0	8Q	folkstone grey	+ \$o
LBF	neutral twill	+\$0	91	white	+\$0
LBG	sarum twill	+\$0	98	studio white	+\$0
LBH	earthen twill	+\$0	CL	cool grey neutral	+\$0
LBJ	graphite twill	+\$0	HF	inner tone light	+\$0
LBK	pewter mesh	+\$0	нм	natural maple	+\$0
LBL	steel mesh	+\$0	HP	light anigre	+\$0
LBM	crisp linen	+\$0	нт	inner tone	+\$0
LBN	classic linen	+\$0	нх	aged cherry	+\$0
LBP	casual linen	+\$0	HY	walnut on cherry	+\$0
LBQ	white twill	+\$0	LA	light ash	+\$0
LU	soft white	+\$0	LBA	clear on ash	+\$0
MT	medium tone	+\$0	LBU	medium matte walnut	+\$0
WL	sandstone	+\$0	LBB	oak on ash	+\$0
WN	warm grey neutral	+\$0	LBC	walnut on ash	+\$0
****	warm grey neutrat	140	LBD	dark brown walnut	+\$0
Sten /	4. Leg Finish		LBE	medium red walnut	+\$0
8Q	folkstone grey	+\$0	LBF	neutral twill	+\$0
BU	black umber	+\$0	LBG	sarum twill	+\$0
HF	inner tone light	+\$0	LBH	earthen twill	+\$0
LT	light tone	+\$0	LBJ	graphite twill	+\$0
LU	soft white	+\$0	LBK	pewter mesh	+\$0
MT	medium tone	+\$0	LBL	steel mesh	+\$0
WL	sandstone	+\$0	LBM	crisp linen	+\$0
WN	warm grey neutral	+\$0 +\$0	LBN	classic linen	+\$0
WIN	waiiii grey neutrat	+\$0	LBP	casual linen	+\$0
			LBQ LM	white twill	+\$0 +\$0
				mahogany	
			LT	light tone	+\$0
			LU	soft white	+\$0
			MT	medium tone	+\$0
			WL	sandstone	+\$0
			WN	warm grey neutral	+\$0

Step 4. Edge Finish

For laminate top/thermoplastic edge (L) light brown walnut +\$o 8Q folkstone grey **+**\$0 8Z neutral grey +\$o 91 white +\$o 98 studio white +\$o BU black umber +\$o CL cool grey neutral +\$o HF inner tone light +\$o HМ natural maple +\$o HP light anigre +\$o HT inner tone +\$o HX aged cherry +\$o HY walnut on cherry **+**\$0 JΒ millwork cherry +\$o LA light ash +\$o LBA clear on ash +\$o LBU medium matte walnut +\$o LBB oak on ash +\$o LBC walnut on ash +\$o LBD dark brown walnut +\$o LBE medium red walnut +\$o LBF neutral twill +\$o LBG sarum twill +\$o LBH earthen twill +\$o LBJ graphite twill +\$o LBK pewter mesh +\$o LBL steel mesh +\$o LBM crisp linen +\$o +\$o LBN classic linen LBP casual linen +\$o white twill LBQ +\$o LU soft white +\$o MT medium tone +\$o WL sandstone +\$o WN warm grey neutral +\$o



30

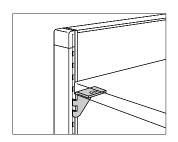
30" deep

Speci	fication Information
Step 1.	
A2393	
Step 2	. Work Surface Depth
24	24" deep

Step 3.	Position
L	left
R	right

	L	R
A2393. 24	\$33	33
30	\$51	51

Step 4	. Surface Finish	
RS	ironstone	-\$3
8Q	folkstone grey	+\$ o
BU	black umber	+\$ o
HF	inner tone light	+\$ o
LT	light tone	+\$ o
LU	soft white	+\$ o
MT	medium tone	+\$ o
WL	sandstone	+\$ o
WN	warm grey neutral	+\$ o

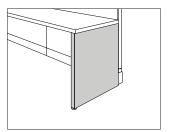


Step 1.

A2390.

Step 2. Position

L	left	
R	right	
Prices	for Steps 1-2.	
A2390). L	\$47



Specification Information

Step 1.

\$47

A2380.

Step 2. Depth

24 24" deep

30 30" deep

Step 3. Surface Material

L laminate

Prices for Steps 1-3.

A2380. 24 \$276 30 \$312

Step 4. Surface Finish

Solid	-Color Laminate	
8Q	folkstone grey	+\$0
BU	black umber	+\$0
HF	inner tone light	+\$0
LT	light tone	+\$0
LU	soft white	+\$0
MT	medium tone	+\$0
WL	sandstone	+\$0
WN	warm grey neutral	+\$0

+\$o

WN

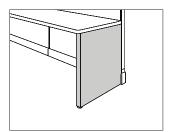
warm grey neutral

Specification Information	
Step 1.	
10300	

Step 2. Depth				
24	24" deep			
30	30" deep			

Step 3. Surface Material	
L	laminate

Prices	s for Steps 1-3.	
		L
A838	0. 24	\$289
	30	\$325
Step .	4. Surface Finish	
Solid	-Color Laminate	
8Q	folkstone grey	+\$0
BU	black umber	+ \$o
HF	inner tone light	+\$o
LT	light tone	+\$o
LU	soft white	+\$0
MT	medium tone	+\$0
WL	sandstone	+\$0



Specification Information	
Step 1.	
A0432.	

Step :	2. Depth			
24	24" deep			
30	30" deep			

Prices for Steps 1-2.	
AO432. 24	\$295
30	\$332

Step 3.	Surface Finish	
8Q	folkstone grey	+ \$o
BU	black umber	+ \$o
LT	light tone	+ \$o
MT	medium tone	+ \$o
WL	sandstone	+ \$o
WN	warm grey neutral	+\$o

Work Surface Support Panel, Thin Base

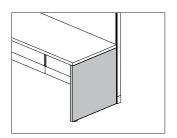
AO832.

\$332

C-Leg

A2381.



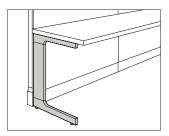


30

Specification Information
Step 1.
A0832.

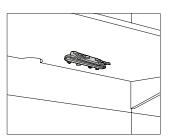
Step	2. Depth	
24	24" deep	
30	30" deep	
Prices	s for Steps 1-2.	
A0832. 24		\$29

Surface Finish	
folkstone grey	+\$o
black umber	+\$0
inner tone light	+\$0
light tone	+\$0
medium tone	+\$0
sandstone	+\$o
warm grey neutral	+\$0
	folkstone grey black umber inner tone light light tone medium tone sandstone



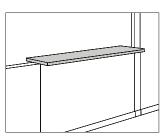
Specification Information

Step	1.	
A2381.29		\$438
Step	2. Leg Finish	
8Q	folkstone grey	+\$o :
BU	black umber	+\$0
HF	inner tone light	+\$0
LT	light tone	+ \$o
LU	soft white	+ \$o .
MT	medium tone	+ \$o
WL	sandstone	+\$0
WN	warm grey neutral	+\$ o



Step 1.

G1331. \$20



Specification Information

Step 1.

A2830.14

Step	Step 2. Width				
24	24" wide				
30	30" wide				
36	36" wide				
42	42" wide				
48	48" wide				
60	6o" wide				
72	72" wide				

Step 3. Surface Material

L laminate top/thermoplastic edge

U laminate top/universal edge

Prices for Steps 1-3.		
	L	U
A2830.14 24	\$161	157
30	\$168	163
36	\$187	182
42	\$196	191
48	\$204	199
60	\$257	250
72	\$311	303

Step 4.	. Top Finish	·
76	light brown walnut	+\$o
8Q	folkstone grey	+\$o
91	white	+\$o
98	studio white	+\$o
CL	cool grey neutral	+\$o
HF	inner tone light	+\$o
НМ	natural maple	+\$o
HP	light anigre	+\$o
HT	inner tone	+\$o
нх	aged cherry	+\$o
HY	walnut on cherry	+\$o
LA	light ash	+\$o
LBA	clear on ash	+\$o
LBU	medium matte walnut	+\$o
LBB	oak on ash	+\$o
LBC	walnut on ash	+\$o
LBD	dark brown walnut	+\$o
LBE	medium red walnut	+\$o
LBF	neutral twill	+\$o

LBG	sarum twill	+\$0
LBH	earthen twill	+\$o
LBJ	graphite twill	+\$o
LBK	pewter mesh	+\$o
LBL	steel mesh	+\$o
LBM	crisp linen	+\$o
LBN	classic linen	+\$o
LBP	casual linen	+\$o
LBQ	white twill	+\$o
LM	mahogany	+\$o
LT	light tone	+\$o
LU	soft white	+\$o
MT	medium tone	+\$o
WL	sandstone	+\$o
WN	warm grey neutral	+\$o

+\$0
+\$o

LBN LBP LBQ LU ΜT WL

WN

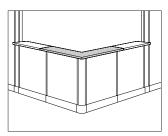
warm grey neutral

Step 5. Edge Finish

For lar	minate top/thermoplastic edge (L)	
76	light brown walnut	+\$0
8Q	folkstone grey	+\$ o
8Z	neutral grey	+\$o
91	white	+\$o
98	studio white	+\$o
BU	black umber	+\$o
CL	cool grey neutral	+\$o
HF	inner tone light	+\$o
нм	natural maple	+\$o
HP	light anigre	+\$o
HT	inner tone	+\$o
НХ	aged cherry	+\$o
HY	walnut on cherry	+\$o
JB	millwork cherry	+\$o
LA	light ash	+\$ 0
LBA	clear on ash	+\$ 0
LBU	medium matte walnut	+\$o
LBB	oak on ash	+\$o
LBC	walnut on ash	+\$o
LBD	dark brown walnut	+\$o
LBE	medium red walnut	+\$o
LBF	neutral twill	+\$o
LBG	sarum twill	+\$o
LBH	earthen twill	+\$o
LBJ	graphite twill	+\$o
LBK	pewter mesh	+ \$o
LBL	steel mesh	+ \$o
LBM	crisp linen	+\$ o

classic linen	+\$o
casual linen	+ \$o
white twill	+\$o
soft white	+\$o
medium tone	+\$o
sandstone	+\$o

Squared-Edge Corner Transaction A2840. Surface



Specification Information

Step 1.

A2840.

Step 2. Surface Material		
L	laminate top/thermoplastic edge	
U	laminate top/universal edge	

Prices for Steps 1-2.	
A2840. L	\$271
U	\$264

Step 3	. Top Finish	
76	light brown walnut	+\$0
BQ	folkstone grey	+\$0
91	white	+\$0
98	studio white	+\$0
CL	cool grey neutral	+\$0
HF	inner tone light	+\$0
нм	natural maple	+\$0
HP	light anigre	+\$0
HT	inner tone	+\$0
НΧ	aged cherry	+\$0
ΗY	walnut on cherry	+\$0
LA	light ash	+\$0
LBA	clear on ash	+\$0
LBU	medium matte walnut	+\$0
.BB	oak on ash	+\$0
.BC	walnut on ash	+\$0
LBD	dark brown walnut	+\$0
LBE	medium red walnut	+\$0
LBF	neutral twill	+\$0
LBG	sarum twill	+\$0
LBH	earthen twill	+\$0
LBJ	graphite twill	+\$0
LBK	pewter mesh	+\$0
LBL	steel mesh	+\$0
LBM	crisp linen	+\$0
LBN	classic linen	+\$0
LBP	casual linen	+\$0
LBQ	white twill	+\$0
LM	mahogany	+\$0
LT	light tone	+\$0
LU	soft white	+\$0
MT	medium tone	+\$0
WL	sandstone	+\$0
WN	warm grey neutral	+\$0

Step 4. Edge Finish

For lar	minate top/thermoplastic edge (L)	
76	light brown walnut	+\$0
8Q	folkstone grey	+\$0
8Z	neutral grey	+\$0
91	white	+\$0
98	studio white	+\$0
BU	black umber	+\$0
CL	cool grey neutral	+\$0
HF	inner tone light	+\$0
нм	natural maple	+\$0
HP	light anigre	+\$0
HT	inner tone	+\$0
нх	aged cherry	+\$0
HY	walnut on cherry	+\$0
JB	millwork cherry	+\$0
LA	light ash	+\$0
LBA	clear on ash	+\$0
LBU	medium matte walnut	+\$0
LBB	oak on ash	+\$0
LBC	walnut on ash	+\$0
LBD	dark brown walnut	+\$0
LBE	medium red walnut	+\$ 0
LBF	neutral twill	+\$ 0
LBG	sarum twill	+\$ 0
LBH	earthen twill	+\$ 0
LBJ	graphite twill	+\$ 0
LBK	pewter mesh	+\$ 0
LBL	steel mesh	+\$0
LBM	crisp linen	+\$ 0
LBN	classic linen	+\$ 0
LBP	casual linen	+\$ 0
LBQ	white twill	+\$0
LU	soft white	+\$0
MT	medium tone	+\$0
WL	sandstone	+\$0
WN	warm grey neutral	+\$0

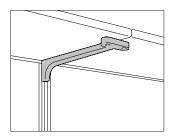
Action Office® Work Surfaces

Transaction Surface Support

AO460. AO461. AO463.

Transaction Surface Support, Change of Height

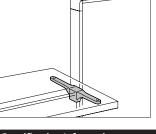
A0464.



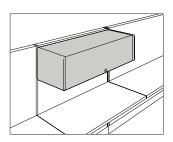
Specification Information
Step 1.
A046

AU40	b	
Step	2. Position	
0.	center	
1.	end	
3.	mid-end	
Price	es for Steps 1-2.	
A046	60.	\$40
A046	61.	\$40 \$39
A046	63.	\$39

Step	3. Surface Finish	
8Q	folkstone grey	+\$o
BU	black umber	+\$o
HF	inner tone light	+\$ 0
LT	light tone	+\$o
LU	soft white	+\$o
MT	medium tone	+\$o
WL	sandstone	+\$o
WN	warm grey neutral	+ \$0



Specification Information		
Step	1.	
A046	A0464.	
_		
Step	2. Surface Finish	
8Q	folkstone grey	+ \$o
BU	black umber	+ \$o
HF	inner tone light	+ \$o
LT	light tone	+ \$o
LU	soft white	+ \$o
MT	medium tone	+ \$o
WL	sandstone	+ \$o
WN	warm grey neutral	+ \$o



Specification Information	
Step 1.	
A335	

Step 2.	Door Material
3.	painted door
2.	fabric door

Step 3. Depth			
13	13" deep		
16	16" deep		

Step	4. Width			
24	24" wide			
30	30" wide			
36	36" wide			
42	42" wide			
48	48" wide			
60	6o" wide			

Step 5. Lock	
For lock (*), skip this step.	

N	nο	lock
IN	110	LUCK

Prices for Steps 1-5.		
	N	*
A3353. 13 24	\$410	423
30	\$435	446
36	\$470	483
42	\$507	518
48	\$536	549
60	\$658	669
16 24	\$436	448
30	\$466	477
36	\$537	550
42	\$559	571
48	\$584	595
60	\$718	730
	N	*
A3352. 13 24	\$424	437
30	\$446	461
36	\$483	496
42	\$519	532
48	\$549	561
60	\$669	682

	16 24	\$448	464
	30	\$477	490
	36	\$550	562
	42	\$571	586
	48	\$597	609
	60	\$731	745
Step	6. Lock Option		
For lo	ock		
KA	keyed alike		+\$o
KD	keyed differently		+\$0

Step	7. Case Finish	
8Q	folkstone grey	+\$0
BU	black umber	+\$0
HF	inner tone light	+\$ o
LT	light tone	+ \$o
LU	soft white	+\$ o
MT	medium tone	+\$ o
WL	sandstone	+\$ o
WN	warm grey neutral	+\$o

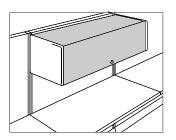
Step 8. Door Finish

Paint	ed	
For po	ainted door (3.)	
8Q	folkstone grey	+\$0
BU	black umber	+\$ o
HF	inner tone light	+ \$o
LT	light tone	+ \$o
LU	soft white	+ \$o
MT	medium tone	+ \$o
WL	sandstone	+ \$o
WN	warm grey neutral	+\$ 0

waiiii giey ileutiat	+\$0
For fabric door (2.) with 24" wide (24), 30'	' wide (30), 36" wide (36), or
42" wide (42), or 48" wide (48)	+\$o
Price Category 1	, -
Price Category 2	+\$18
Price Category 3	+\$37
Price Category 4	+\$54
For fabric door (2.) with 60" wide (60)	
Price Category 1	+\$0
Price Category 2	+\$18
Price Category 3	+\$37

A3312. A3313.

Action Office® Wall-Attached Storage



Specification Information	
Step 1.	
A331	

Step 2.	Door Material
3.	painted door
_	

2. fabric door

Step 3.	Depth	
13	13" deep	
16	16" deep	

Step	4. Width			
24	24" wide			
30	30" wide			
36	36" wide			
42	42" wide			
48	48" wide			
60	6o" wide			

Step 5. Lock	
For lock (*), skip this step.	

N no lock

30 \$275 2 36 \$303 3 42 \$326 3 48 \$351 30 60 \$443 44 16 24 \$265 2 30 \$274 28 36 \$316 3 42 \$335 36 42 \$352 30 60 \$N N A3312. 13 24 \$269 26 30 \$292 30 36 \$315 33 42 \$342 39 48 \$366 33	Prices for Steps 1-5.		
30 \$275 2 36 \$303 3 42 \$326 3, 48 \$351 30 60 \$443 4 16 24 \$265 2 30 \$274 26 36 \$316 3 42 \$335 3, 48 \$352 30 60 \$N N A3312. 13 24 \$269 26 30 \$292 30 36 \$315 33 42 \$342 39 48 \$366 33		N	*
36 \$303 3 42 \$326 34 48 \$351 36 60 \$443 49 16 24 \$265 29 30 \$274 28 36 \$316 33 42 \$335 34 48 \$352 36 60 \$N N A3312. 13 24 \$269 28 30 \$292 36 36 \$315 33 42 \$342 39 48 \$366 39	A3313. 13 24	\$257	269
42 \$326 3.4 48 \$351 30 60 \$443 4! 16 24 \$265 2; 30 \$274 26 36 \$316 3.4 42 \$335 3.4 48 \$352 30 60 \$N N A3312. 13 24 \$269 26 30 \$292 30 36 \$315 3.6 42 \$342 39 48 \$366 33	30	\$275	291
48 \$351 30 60 \$443 4! 16 24 \$265 2; 30 \$274 26 36 \$316 3: 42 \$335 3. 48 \$352 30 60 \$N N A3312. 13 24 \$269 26 30 \$292 30 36 \$315 3: 42 \$342 39 48 \$366 3;	36	\$303	315
60 \$443 44 16 24 \$265 25 30 \$274 26 36 \$316 35 42 \$335 36 48 \$352 36 60 \$N N A3312. 13 24 \$269 26 30 \$292 36 36 \$315 35 42 \$342 36 43 \$366 35	42	\$326	342
16 24 \$265 2; 30 \$274 26 36 \$316 3; 42 \$335 34 48 \$352 36 60 \$N N A3312. 13 24 \$269 26 30 \$292 36 36 \$315 3; 42 \$342 39 48 \$366 3;	48	\$351	363
30 \$274 26 36 \$316 3 42 \$335 36 48 \$352 36 60 \$N N A3312. 13 24 \$269 26 30 \$292 36 36 \$315 33 42 \$342 39 48 \$366 33	60	\$443	458
36 \$316 33 42 \$335 34 48 \$352 36 60 \$450 46 N A3312. 13 24 \$269 26 30 \$292 36 36 \$315 33 42 \$342 38 48 \$366 33	16 24	\$265	275
42 \$335 34 48 \$352 36 60 \$450 46 N A3312. 13 24 \$269 26 30 \$292 36 36 \$315 33 42 \$342 39 48 \$366 33	30	\$274	286
48 \$352 30 60 \$450 40 N A3312. 13 24 \$269 26 30 \$292 30 36 \$315 33 42 \$342 39 48 \$366 33	36	\$316	330
60 \$450 44 N A3312. 13 24 \$269 24 30 \$292 34 36 \$315 33 42 \$342 39 48 \$366 33	42	\$335	347
N A3312. 13 24 \$269 25 30 \$292 30 36 \$315 33 42 \$342 39 48 \$366 33	48	\$352	366
A3312. 13 24 \$269 28 30 \$292 30 36 \$315 33 42 \$342 38 48 \$366 33	60	\$450	463
30 \$292 30 36 \$315 33 42 \$342 33 48 \$366 33		N	*
\$315 3: 42 \$342 3: 48 \$366 3:	A3312. 13 24	\$269	280
42 \$342 39 48 \$366 39	30	\$292	303
48 \$366 3;	36	\$315	326
	42	\$342	353
60 \$459 4;	48	\$366	378
	60	\$459	470

16 24	\$275	291
30	\$291	302
36	\$331	344
42	\$347	360
48	\$367	379
60	\$464	478

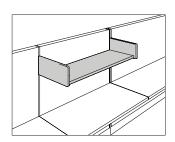
Step 6. Lock Option

For lo	ock	
KA	keyed alike	+\$0
KD	keyed differently	+\$0
Step	7. Top Finish	
8Q	folkstone grey	+\$0
BU	black umber	+\$0
HF	inner tone light	+\$0
LT	light tone	+\$0
LU	soft white	+\$0
MT	medium tone	+ \$o
WL	sandstone	+ \$o
WN	warm grey neutral	+\$o

Step 8. Door Finish Painted

For po	ainted door (3.)	
8Q	folkstone grey	+\$ 0
BU	black umber	+\$0
HF	inner tone light	+\$0
LT	light tone	+\$0
LU	soft white	+\$0
MT	medium tone	+\$0
WL	sandstone	+\$0
WN	warm grey neutral	+\$ o

For fabric door (2.) with 24" wide (24), 30" wide (30), 36	" wide (36), or	
42" wide (42), or 48" wide (48)		
Price Category 1	+\$o	
Price Category 2	+\$18	
Price Category 3		
Price Category 4	+\$54	
For fabric door (2.) with 60" wide (60)		
Price Category 1	+\$o	
Price Category 2	+\$18	
Price Category 3	+\$37	



Step 1.

A32

Step 2. Height						
10.	15 ¹ / ₂ " high					

Step 3. Depth

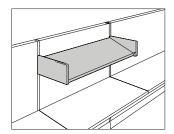
13 13" deep16" deep

Step 4. Width 24 24" wide 30 30" wide 36 36" wide

42 42" wide48 48" wide60 60" wide

Prices for Steps 1-4.						
	24	30	36	42	48	60
A3210. 13	\$175	181	189	200	207	241
16	\$193	210	240	244	250	284

Step	5. Case Finish	
8Q	folkstone grey	+\$o
BU	black umber	+\$o
HF	inner tone light	+\$o
LT	light tone	+\$o
LU	soft white	+\$o
MT	medium tone	+\$o
WL	sandstone	+\$o
WN	warm grey neutral	+\$ o



Specification Information

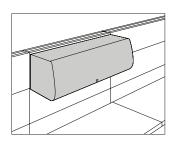
Step 1.

A3220.13

Step 2	. Width
24	24" wide
30	30" wide
36	36" wide
42	42" wide
48	48" wide
60	6o" wide

Prices for S	Steps 1-2.	
A3220.13	24	\$163
	30	\$171
	36	\$180
	42	\$194
	48	\$201
	60	\$248

Step 3. Case Finish				
8Q	folkstone grey	+\$o		
BU	black umber	+\$o		
HF	inner tone light	+\$o		
LT	light tone	+\$o		
LU	soft white	+\$o		
MT	medium tone	+\$o		
WL	sandstone	+\$o		
WN	warm grey neutral	+\$o		



Step 1.

X3750.

24	2. Width 24" wide		
30	30" wide		
36	36" wide		
42	42" wide		
48	48" wide		

Step 3. Mechanism SP standard mechanism

Step 4	. Lift Handle	
N	no lift handle	

Prices for Steps 1-4.	
	N
X3750. 24 SP	\$588
30 SP	\$625
36 SP	\$663
42 SP	\$710
48 SP	\$761

Step 5	Step 5. Lock Option			
KA	keyed alike	+\$o		
KD	keyed differently	+\$o		

Stan	6. Attachment Bracket	
Step	o. Attachment bracket	
AO	for Action Office® system	+\$o
E1	for Ethospace® System	+\$0
F8	for Canvas	+\$0
OM	for Ethospace® off module	+\$o

Step	7. Case/Lift Handle Finish	
8Q	folkstone grey	+\$0
91	white	+\$0
BU	black umber	+\$0
CN	metallic champagne	+\$40
EH	metallic bronze	+\$40
HF	inner tone light	+\$0
LT	light tone	+\$0
LU	soft white	+\$0
MT	medium tone	+\$0
WL	sandstone	+\$0
WN	warm grey neutral	+\$0

Step 8. Door Finish

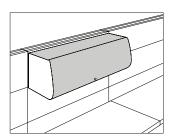
For Action Office® system (AO), Ethospace® System (E1), Canvas (F8),
or Ethospace® off module (OM)

8Q folkstone grey +\$0

91 white +\$0

BU black umber +\$0

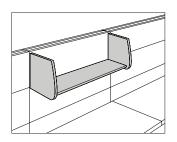
91	white	+\$o
BU	black umber	+\$o
CN	metallic champagne	+\$10
EH	metallic bronze	+\$10
HF	inner tone light	+\$o
LT	light tone	+\$o
LU	soft white	+\$o
MT	medium tone	+\$o
WL	sandstone	+\$o
WN	warm grey neutral	+\$o



Specif	fication Information
Step 1.	
X3710.	
Step 2.	Width
24SP	24" wide
30SP	30" wide
36SP	36" wide
42SP	42" wide
48SP	48" wide
Step 3.	Lift Handle
N	no lift handle

riices	for Steps 1-3.	
		N
X3710). 24SP	\$367
	30SP	\$392
	36SP	\$428
	42SP	\$462
	48SP	\$495
Step 4	. Lock Option	
KA	keyed alike	+\$ o
KD	keyed differently	+\$0
Step 5	. Top/Lift Handle Finish	
8Q	folkstone grey	+\$o
91	white	+\$ o
BU	black umber	+\$ o
EH	metallic bronze	+\$20
HF	inner tone light	+\$ o
LT	light tone	+\$ o
LU	soft white	+\$ o
MT	medium tone	+\$ o
WL	sandstone	+\$ o
WN	warm grey neutral	+\$0

Step 6	6. Door Finish	
8Q	folkstone grey	+\$0
91	white	+\$0
BU	black umber	+\$0
EH	metallic bronze	+\$10
HF	inner tone light	+\$0
LT	light tone	+\$0
LU	soft white	+\$0
MT	medium tone	+\$0
WL	sandstone	+\$0
WN	warm grey neutral	+\$0



Step 1.

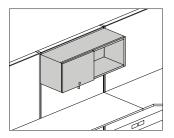
X3730.

Step 2	2. Width		
24	24" wide		
30	30" wide		
36	36" wide		
42	42" wide		
48	48" wide		

Prices for Steps 1-2.	
X3730. 24	\$241
30	\$250
36	\$262
42	\$278
48	\$290

Step	Step 3. Attachment Bracket			
AO	for Action Office® system	+\$o		
E1	for Ethospace® System	+\$o		
F8	for Canvas	+\$o		
OM	for Ethospace® off module	+\$o		

Step 2	4. Surface Finish	
8Q	folkstone grey	+\$o
91	white	+ \$o
BU	black umber	+ \$o
HF	inner tone light	+ \$o
LT	light tone	+ \$o
MT	medium tone	+ \$o
EH	metallic bronze	+\$20
CN	metallic champagne	+\$20
WL	sandstone	+ \$o
LU	soft white	+ \$o
WN	warm grey neutral	+\$o



Specification Information

Step 1.

A3810.

Step 2	. Height			
1	15" high			

Step 3. Width					
24	24" wide				
30	30" wide				
36	36" wide				
42	42" wide				
48	48" wide				

Step 4. Door Material P painted door

Step 5. Lock				
N	no lock			
L	lock			

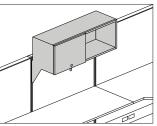
Prices for Steps 1-5.			
		PN	PL
A3810. 1	24	\$360	371
	30	\$383	393
	36	\$413	424
	42	\$444	455
	48	\$470	480

Step	6. Lock Option	
For lo	ock (L)	
KA	keyed alike	+\$0
KD	keyed differently, black	+\$0
Step	7. Case Finish	
8Q	folkstone grey	+\$o
BU	black umber	+\$o
HF	inner tone light	+\$o
LT	light tone	+\$o
LU	soft white	+ \$o
MT	medium tone	+ \$o
WL	sandstone	+ \$o
WN	warm grey neutral	+\$o

Step 8. Door Finish 8Q folkstone grey +\$o BU black umber +\$o HF inner tone light +\$o LU soft white +\$o MT medium tone +\$o $\mathbf{W}\mathbf{L}$ sandstone +\$o $\mathbf{W}\mathbf{N}$ warm grey neutral +\$o Step 9. Pull Finish CL cool grey neutral +\$o $\mathbf{W}\mathbf{N}$ warm grey neutral +\$o

F-Style Upmount Sliding Door Storage Unit





	ication Information		
Step 1.			
A3814.			
Step 2.	Width		
24	24" wide		
30	30" wide		
36	36" wide		
42	42" wide		
48	48" wide		
Step 3.	Door Material		
P	painted door		
Step 4.	Lock		
N	no lock		
L	lock		
Prices f	or Steps 1-4.		
		N	
A3814.	-	\$555	566
***************************************	30 P	\$591	602
	36 P	\$630	643
	42 P	\$671	682
	48 P	\$710	722
	Lock Option		
For loci			
KA	keyed alike		+\$0
KD	keyed differently, black		+\$0

Action Office® Wall-Attached Storage

A3811.

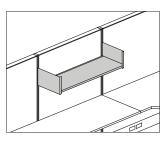
F-Style Upmount Sliding Door Storage Unit continued

WN

warm grey neutral

F-Style Shelf

+\$0



Step	7. Door Finish	
8Q	folkstone grey	+\$ 0
BU	black umber	+ \$0
HF	inner tone light	+ \$0
LU	soft white	+ \$0
MT	medium tone	+ \$0
WL	sandstone	+ \$0
WN	warm grey neutral	+\$o
Step	8. Pull Finish	
CL	cool grey neutral	+\$o

Specification Information	
Step 1.	
A3811.	

Step 2	Step 2. Width					
24	24" wide					
30	30" wide					
36	36" wide					
42	42" wide					
48	48" wide					

Prices for Steps 1-2.	
A3811. 24	\$138
30	\$145
36	\$154
42	\$167
48	\$172

Step 3. Surface Finish		
8Q	folkstone grey	+ \$0
BU	black umber	+ \$o
HF	inner tone light	+ \$o
LU	soft white	+ \$o
MT	medium tone	+ \$o
WL	sandstone	+ \$o
WN	warm grey neutral	+ \$o

48

164

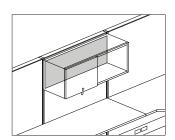
42

154

36

144

A3812. 15



Speci	Specification Information				
Step 1.	Step 1.				
A3812	A3812.				
Step 2	Step 2. Height				
15	15" high				

15	15" high
Step 3	3. Width
24	24" wide
30	30" wide
36	36" wide
42	42" wide
48	48" wide
Prices	s for Steps 1-3.

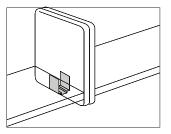
Step	4. Surface Finish	
8Q	folkstone grey	+ \$o
BU	black umber	+\$o
HF	inner tone light	+ \$o
LU	soft white	+ \$o
MT	medium tone	+ \$o
SG	slate grey	+ \$o
WL	sandstone	+ \$o
WN	warm grey neutral	+ \$o

24

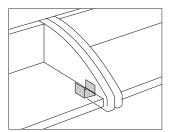
\$132

30

137

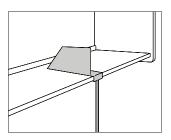


Specification Information				
Step 1.				
A3910.				
ā.				
Step	2. Surface Finish			
8Q	folkstone grey	+\$ 0		
BU	black umber	+\$0		
HF	inner tone light	+ \$o		
LT	light tone	+ \$o		
MT	medium tone	+ \$o		
WL	sandstone	+ \$o		
WN	warm grey neutral	+\$o		



Specification Information
Step 1.
X3910.

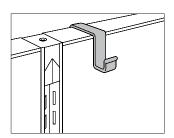
Step	2. Usage					
1	for C-/E-style flipper unit/shelf					
2 for utility shelf (E3234.)						
Price	s for Steps 1-2.					
X3910. 1						
	2	\$43				
Step	3. Surface Finish					
For C	C-/E-style flipper unit/shelf (1)					
98	98 studio white					
BU	black umber	+\$o				



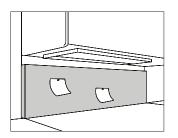
Specification Information

Step 1.

G733	0.	\$247
Step :	2. Surface Finish	
8Q	folkstone grey	+\$o
91	white	+\$ o
BU	black umber	+\$ o
HF	inner tone light	+\$o
LT	light tone	+\$ o
LU	soft white	+\$o
MT	medium tone	+\$o
SG	slate grey	+\$o
WL	sandstone	+\$o
WN	warm grey neutral	+\$o
CN	metallic champagne	+\$5
EH	metallic bronze	+\$5



Specification Information	
Step 1.	
AO535.	\$37



Specification Information

Step 1.

A3410.

Step 2. Height							
12	12" high						
16	16" high						

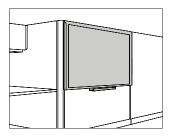
Step	3. Width			
24	24" wide			
30	30" wide			
36	36" wide			
42	42" wide			
48	48" wide			
60	6o" wide			

Prices for Steps 1-3.						
	24	30	36	42	48	60
A3410. 12	\$129	132	141	150	162	204
16	\$168	175	187	195	208	268

Step 4. Surface Finish
See application chart and textiles list for fabric usage and numbers.
First 2 digits of number indicate fabric line; remaining digit(s) indicate fabric color.

For 24" wide (24), 30" wide (30), 36" wide (36), 42" wide (42) AND 48" wide (48)

	12	10
Price Category 1	+\$0	0
Price Category 2	+\$8	10
Price Category 3	+\$41	54
Price Category 4	+\$71	93
For 60" wide (60)		
***************************************	12	16
Price Category 1	+\$0	0
Price Category 2	+\$8	10
Price Category 3	+\$41	54



Specification Information

Step 1.

A3510.

Step 2. Height					
24	24" high				
48	48" high				

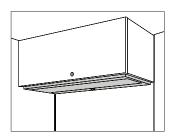
Step 3. Width
48 48" wide

Prices for Steps 1-3.	
	48
A3510. 24	\$397
48	\$554

Step 2	4. Trim Finish	
8Q	folkstone grey	+\$o
BU	black umber	+\$ 0
HF	inner tone light	+\$0
LT	light tone	+\$ 0
LU	soft white	+\$ 0
MT	medium tone	+\$0
WL	sandstone	+\$0
WN	warm grey neutral	+\$0

Energy-Efficient Task Light

G6120. G6121. G6123.



Specification Information Step 1. G612

Step 2. Code Requirements

0. meets local codes including Canada

- 1. meets Chicago codes
- 3. meets New York City codes

Step 3	. Width			
24	24" wide			
30	30" wide			
36	36" wide			
42	42" wide			
48	48" wide			
60	6o" wide			
C+	D:			

Step 4. Dilliller		
For 24" wide (24)		

N no dimmer

For 30" wide (30), 36" wide (36), 42" wide (42), 48" wide (48), or 60" wide (60)

N no dimmer

D 3-step dimmer

Step 5. Bracket Option

S for Action Office® or Ethospace® Systems or Canvas

Q for C-style storage or E3234.

P for Passage® Desking System

Prices for Steps 1-5.			
	S	Q	Р
G6120. 24 N	\$323	323	323
30 N	\$334	334	334
D	\$367	367	367
36 N	\$343	343	343
D	\$377	377	377
42 N	\$359	359	359
D	\$392	392	392
48 N	\$366	366	366
D	\$401	401	401
60 N	\$399	399	399
D	\$440	440	440

	S	Q	Р
G6121. 24 N	\$370	370	370
30 N	\$388	388	388
D	\$422	422	422
36 N	\$395	395	395
D	\$436	436	436
42 N	\$407	407	407
D	\$448	448	448
48 N	\$415	415	415
D	\$455	455	455
60 N	\$453	453	453
D	\$499	499	499
	S	Q	P
G6123. 24 N	\$320	320	320
30 N	\$347	347	347
D	\$384	384	384
36 N	\$357	357	357
D	\$391	391	391
42 N	\$366	366	366
D	\$401	401	401
48 N	\$376	376	376
48 N D	\$376 \$413	376 413	376 413
D	\$413	413	413

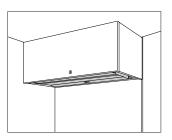
Step 6. Surface Finish

For Action Office® or Ethospace® Systems or Canvas (S) or C-style storage or E₃₂₃₄. (Q)

8Q folkstone grey

8Q	folkstone grey	+\$0
91	white	+\$o
BU	black umber	+\$0
CL	cool grey neutral	+\$0
EH	metallic bronze	+\$15
HF	inner tone light	+\$0
LT	light tone	+\$o
LU	soft white	+\$0
MT	medium tone	+\$0
WL	sandstone	+\$0
WN	warm grey neutral	+\$o

+\$o



Specification Information

Step 1.

G613

Step 2. Code Requirements

6. meets local codes including Canada and New York City

7. meets Chicago codes

Step 3. Width

24" wide

30 30" wide

42 42" wide

60 60" wide

Step 4. Attachment Bracket

S for Action Office® or Ethospace® Systems or Canvas

Q for C-style storage or E₃₂₃₄.

P for Passage® Desking System

F for 5000 Series Furniture

T for transaction surface/counter top/wood cabinets

Prices for Steps 1-4.					
	S	Q	P	F	Т
G6136. 24	\$238	238	238	238	238
30	\$242	242	242	242	242
42	\$266	266	266	266	266
60	\$296	296	296	296	296
G6137. 24	\$320	320	320	320	320
30	\$324	324	324	324	324
42	\$347	347	347	347	347
60	\$380	380	380	380	380

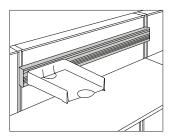
Step 1.

Y7000.

Step 2	. Width			
14	14" wide			
29	29" wide			

Prices for Steps 1-2.	
Y7000. 14	\$211
29	\$324

Step 3	3. Surface Finish	
8Q	folkstone grey	+\$o
BU	black umber	+\$o
CN	metallic champagne	+\$o
G2	graphite satin	+\$o
HF	inner tone light	+\$o
LU	soft white	+\$o
MS	metallic silver	+\$o
MT	medium tone	+\$o
SG	slate grey	+\$o
WL	sandstone	+\$o



Specification Information

Step 1.

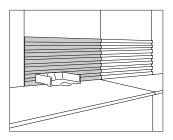
A3610.

Step 2	2. Width			
24	24" wide			
30	30" wide			
36	36" wide			
42	42" wide			
48	48" wide			
60	6o" wide			

\$86
\$94
\$100
\$107
\$116
\$147

Step 3	. Surface Finish	
8Q	folkstone grey	+\$o
BU	black umber	+\$o
HF	inner tone light	+\$o
LT	light tone	+\$o
LU	soft white	+\$o
MT	medium tone	+\$o
WL	sandstone	+\$0
WN	warm grey neutral	+\$o

Rail Tile A3615.



Specification Information

Step 1.

A3615.16

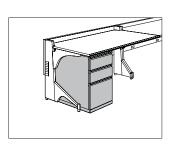
Step 2. Width						
24	24" wide					
30	30" wide					
36	36" wide					
42	42" wide					
48	48" wide					

Prices for S	Steps 1-2.	
A3615.16	24	\$186
	30	\$205
	36	\$223
	42	\$241
	48	\$261

Step :	3. Surface Finish	
8Q	folkstone grey	+\$o
BU	black umber	+\$o
HF	inner tone light	+\$0
LT	light tone	+\$0
LU	soft white	+\$0
MT	medium tone	+\$0
WL	sandstone	+\$o
WN	warm grey neutral	+\$o

Meridian® Pedestals 10-Day or Less

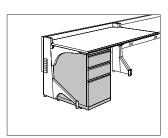
Pedestals



Specification Information

Step 1.			
F16-			
Step 2.	Width		
15	15" wide		
Step 3.	Depth		
18-	18" deep		
22-	22" deep		
28-	28" deep		
Step 4.	Configuration		
FF	file/file		
BBF	box/box/file		
Prices f	or Steps 1-4.		
		FF	ВВ
F16-15	18-	\$654	68
	22-	\$679	70
	28-	\$696	73
Step 5.	Paint/Steel Type		
TS	smooth paint on textured steel		+\$20
Step 6.	Surface Finish		
Nonme	tallic Paint		
For smo	ooth paint on textured steel (TS)		
98	studio white		+\$
BU	black umber		+\$
G2	graphite satin		+\$
HF	inner tone light		+\$
HT	inner tone		+\$
LT	light tone		+\$
LU	soft white		+\$
MT	medium tone		+\$
SG	slate grey		+\$
Step 7.	Тор		
	ace® Pedestal Top (TE3) available only on 15"-wide,	22"- or	
	p pedestals.		+
T1	1"-high painted metal top with squared edge		+\$
T2	1 ¹ / ₄ "-high painted metal top with squared edge		+\$0

Step 8	8. Lock	
or 18	3" deep (18-) AND 22" deep (22-)	
(A	keyed alike	+\$0
(C	keyed differently, chrome	+ \$o
(D	keyed differently, black	+\$0
Step	9. Base Height	
31	1"-high base	+ \$o
32	1 ¹ / ₂ "-high base	+ \$o
33	2¹/₄"-high base	+ \$o
34	3 ¹ / ₄ "-high base	+\$0
Step 1	10. Counterweight	
10	no counterweight	+ \$o
В	counterweight	+\$88
Step 1	11. Compressor	
	standard compressor	+\$0



Specification Information				
Step 1.	Step 1.			
M16-				
_				
Step 2	Width			

Step 3. Depth					
18-	18" deep				
22-	22" deep				
28-	28" deep				

Step 4.	. Configuration
BF	box/file
FF	file/file
BBF	box/box/file

Prices for Steps 1-4.			
	BF	FF	BBF
M16-15 18-	\$696	798	827
22-	\$713	820	851
28-	\$739	857	877

Step	5. Paint/Steel Type	
TS	smooth paint on textured steel	+\$20
Step	6. Surface Finish	
Nonm	etallic Paint	
For sr	nooth paint on textured steel (TS)	
98	studio white	+\$0
BU	black umber	+\$0
G2	graphite satin	+\$0
HF	inner tone light	+\$0
HT	inner tone	+\$0
LT	light tone	+\$0
LU	soft white	+\$0
MT	medium tone	+\$0
SG	slate grey	+\$0
Step	7. Top	
T1	1"-high painted metal top with squared edge	+\$0

Step	8. Lock	
KA	keyed alike	+\$o
KC	keyed differently, chrome	+\$o
KD	keyed differently, black	+\$o
Step	9. Handle	
HN	no hand grip or transit handle	+\$0
Step	10. Compressor	
C	standard compressor	+\$o

 $1^{1}/_{4}$ "-high painted metal top with squared edge

+\$o

T2

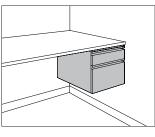
Meridian® Pedestals

Standard-Pull Suspended Pedestal

S16-1

Sloped-Pull Freestanding Pedestal

F19P-



Specification Information	
Step 1.	
S16-	

Step 2. Width

15 " wide

Step 3. Depth

22- 22" deep

28- 28" deep

Step 4. Configuration **BF** box/file

Step 5. Paint/Steel Type

TS smooth paint on textured steel +\$20

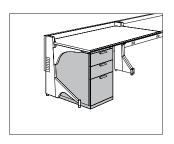
Step 6. Surface Finish Nonmetallic Paint For smooth paint on textured steel (TS) BU black umber **+\$**o G2 graphite satin **+\$**o HF inner tone light +\$o HT inner tone **+\$**o LT light tone **+**\$0 LU soft white +\$o ΜT medium tone **+**\$0 SG slate grey **+\$**o

Step	7. Lock	
KA	keyed alike	+ \$o
KC	keyed differently, chrome	+ \$o
KD	keyed differently, black	+ \$o
Step	8. Base Height	
NB	no base	+\$o

Step 9. Compressor

For 22" deep (22-) or 28" deep (28-) with box/file (BF)

C standard compressor +\$0



Specification Information

Step 1	
F19	
<u> </u>	5
Step 2	. Front Material
P-15	painted metal front

Step 3. Depth **18-** 18" deep **22-** 22" deep

Step 4. Configuration

FF file/file

BBF box/box/file

Prices for Steps 1-4.		
	FF	BBF
F19P-15 18-	\$719	752
22-	\$747	778


Step	5. Paint/Steel Type	
TS	smooth paint on textured steel	+\$20
Step	6. Surface Finish	

Nonm	netallic Paint	
For sn	mooth paint on textured steel (TS)	
BU	black umber	+\$o
G2	graphite satin	+\$o
HF	inner tone light	+\$o
HT	inner tone	+\$o
LT	light tone	+\$o
LU	soft white	+\$o
MT	medium tone	+\$o
SG	slate grey	+ \$0

Step 7	. Тор			
Ethos	Ethospace® Pedestal Top (TE3) available only on 15"-wide, 22"- or			
28"-de	28"-deep pedestals.			
T1	1"-high painted metal top with squared edge	+\$o		
T2	$1^{1}/_{4}$ "-high painted metal top with squared edge	+\$o		

Sloped-Pull Freestanding Pedestal continued





Step 1				
M19				
Step 2	. Front Material			
P-15	painted metal front			
Step 3	3. Depth			
18-	18" deep			
22-	22" deep			
Step 4	. Configuration			
FF	file/file			
BF	box/file			
BBF	box/box/file			
Prices	for Steps 1-4.			
		FF	BF	В
M19P	-15 18-	\$878	766	9
	22-	\$903	785	9
Step 5	. Paint/Steel Type			
TS	smooth paint on textured steel			+\$
Step 6	s. Surface Finish			
Manna	etallic Paint			
MOULL	nooth paint on textured steel (TS)			
				+
	black umber			
For sn	black umber graphite satin			+
For sn				
For sm BU G2	graphite satin			+
For sm BU G2 HF	graphite satin inner tone light			+
For sm BU G2 HF HT	graphite satin inner tone light inner tone light tone soft white			+; +; +;
For sm BU G2 HF HT LT	graphite satin inner tone light inner tone light tone			+: +: +: +: +: +:

1"-high painted metal top with squared edge

 $1^{1}/_{4}$ "-high painted metal top with squared edge

T1

T2

KC

KD

Step 8. Lock **KA** keye

keyed alike

keyed differently, chrome

keyed differently, black

76

+\$0

+\$o

+\$0

+\$0

+\$o

73-15

Sloped-Pull Mobile Pedestal

no hand grip or transit handle

continued

Step 9. Handle

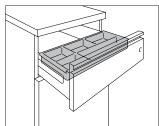
Step 10. Pull Finish

Step 11. Compressor

graphite satin

standard compressor

Pencil Tray for Box Drawer, Meridian® Pedestal



+\$0
+\$o

+\$o

spe	cilication	IIIIOI	IIIaliu	ш
L				

73-

Step 2. Width

1516-PT for 15"-wide drawer (for Meridian® pedestals and 5000 Series furniture)

Prices for Steps 1-2.

73-1516-PT

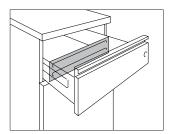
\$21

Drawer Divider for Box Drawer, Meridian® Pedestal

73-15

File Drawer Organizer

LG901



Specification Information

Step 1.

73-

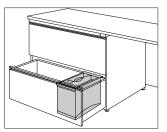
Meridian® Pedestals

Step 2. Width

1567-D for 15"-wide drawer (for Meridian® pedestals and 5000 Series furniture)

Prices for Steps 1-2.

73-1567-D



Specification Information

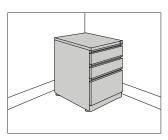
Step 1.

\$15

LG901 \$77

Tu® Storage 10-Day or Less

Metal Pedestals



Specification Information
Step 1.
LW100.

Step:	2. Depth		
20	20" deep		
24	24" deep		
28	28" deep		
Step	3. Configuration		
BBF	box/box/file		
FF	filo/filo		

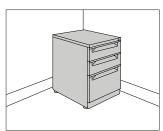
Prices for Steps 1-3.		
	BBF	FF
LW100.20	\$562	515
24	\$575	530
28	\$646	596

Step	4. Slides	
For b	ox/box/file (BBF)	
SR	³/₄-extension roller slides on box drawer, full-extension ball bearing on file drawer	+\$0
For fi	le/file (FF)	

For file/file (FF)				
SB	B full-extension ball-bearing			
Step 5.	Paint/Steel Type			
SS	smooth paint on smooth steel		+\$0	
XS	textured paint on smooth steel		+\$0	

Step	Step 6. Surface Finish		
For s	mooth paint on smooth steel (SS)		
8Q	folkstone grey	+\$0	
98	studio white	+ \$o	
BU	black umber	+\$o	
CN	metallic champagne	+\$40	
EH	metallic bronze	+\$40	
HF	inner tone light	+\$ 0	
LT	light tone	+\$o	
LU	soft white	+\$o	
MS	metallic silver	+\$40	
MT	medium tone	+\$o	
WL	sandstone	+\$0	

Sand	Texture Paint	
For te	xtured paint on smooth steel (XS)	
98	studio white	+\$0
Brigh	t Sand Texture Paint	
For te	xtured paint on smooth steel (XS)	
91	white	+\$0
CL	cool grey neutral	+\$0
WN	warm grey neutral	+\$0
Step ;	7. Lock	
KA	keyed alike	+\$0
KC	keyed differently, chrome	+\$0
KD	keyed differently, black	+\$0
Step 8	3. Base Height	
1F	standard height	+\$0
2F	raised height	+\$0
Step	9. Drawer Interior	
Forb	px/box/file (BBF)	
NN	none	+\$0
3M	drawer divider in one box drawer, pencil tray in one	+\$25
) IVI	box drawer, 2 file converters in file drawer	+\$25
For fil	e/file (FF)	
NN	none	+\$0
1M	2 file converters in each file drawer	+\$25



Specification Information	
Step 1.	
LV100.	
Step 2. Depth	

20 20" deep24 24" deep28 28" deep

Step 3. Configuration

BBF box/box/file

FF file/file

Prices for Steps 1-3.		
	BBF	FF
LV100. 20	\$577	532
24	\$595	545
28	\$666	611

Step 4. Slides

For 20" deep (20) with box/box/file (BBF)

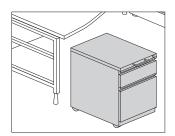
SR 3/4-extension roller slides on box drawer, full-extension +\$0 ball bearing on file drawer

SB full-extension ball-bearing +\$50

For 24" deep (24) or 28" deep (28) with box/box/file (BBF)

	ball bearing on the drawer	
SB	full-extension ball-bearing	
For 2	t" deep (24) or 28" deep (28) with box/box/file (BBF)	
SR	³/₄-extension roller slides on box drawer, full-extension	+\$o
	ball bearing on file drawer	
For fil	e/file (FF)	
SB	full-extension ball-bearing	+\$0
Step	5. Paint/Steel Type	
SS	smooth paint on smooth steel	+\$o
XS	textured paint on smooth steel	+\$o

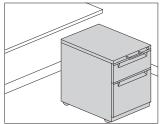
Step	5. Surface Finish	
For sr	nooth paint on smooth steel (SS)	
8Q	folkstone grey	+\$0
98	studio white	+\$0
BU	black umber	+\$0
CN	metallic champagne	+\$40
EH	metallic bronze	+\$40
HF	inner tone light	+\$0
LT	light tone	+\$0
LU	soft white	+\$0
MS	metallic silver	+\$40
MT	medium tone	+\$0
WL	sandstone	+\$0
Brigh	Sand Texture Paint	
For te	xtured paint on smooth steel (XS)	
91	white	+\$0
CL	cool grey neutral	+\$0
WN	warm grey neutral	+\$0
Step ;	7. Lock	
KA	keyed alike	+\$0
KC	keyed differently, chrome	+\$0
KD	keyed differently, black	+\$0
Step 8	3. Base Height	
1F	standard height	+\$0
2F	raised height	+\$0
Step). Drawer Interior	
For bo	ox/box/file (BBF)	
NN	none	+\$0
3M	drawer divider in one box drawer, pencil tray in one	+\$25
	box drawer, 2 file converters in file drawer	
	e/file (FF)	
NN	none	+\$0
1M	2 file converters in each file drawer	+\$25



Step:				
LW11	0.			
Step :	2. Depth			
20	20" deep			
24	24" deep			
Step :	3. Configuration			
For 20	o" deep (20)			
BBF	box/box/file			
BF	box/file			
FF	file/file			
For 22	4" deep (24)			
BBF	box/box/file			
FF	file/file			
Prices	s for Steps 1-3.			
		BBF	BF	F
LW11	0.20	\$612	515	556
	24	\$617	-	564
	4. Slides			

Step	4. Slides	
For b	ox/box/file (BBF)	
SR	³ / ₄ -extension roller slides on box drawer, full-extension	+\$0
	ball bearing on file drawer	
SB	full-extension ball-bearing	+\$50
For b	ox/file (BF)	
SR	³ / ₄ -extension roller slides on box drawer, full-extension	+\$0
	ball bearing on file drawer	
For fil	le/file (FF)	
SB	full-extension ball-bearing	+\$0
Step	5. Paint/Steel Type	
SS	smooth paint on smooth steel	+\$0
XS	textured paint on smooth steel	+\$0

Step	6. Surface Finish	
For si	nooth paint on smooth steel (SS)	
8Q	folkstone grey	+\$0
98	studio white	+\$0
BU	black umber	+\$0
CN	metallic champagne	+\$40
EH	metallic bronze	+\$40
HF	inner tone light	+\$0
LT	light tone	+\$0
LU	soft white	+\$0
MS	metallic silver	+\$40
MT	medium tone	+\$0
WL	sandstone	+\$0
	Texture Paint	
• • • • • • • • • • • • • • • • • • • •	xtured paint on smooth steel (XS)	
98	studio white	+\$0
Brigh	t Sand Texture Paint	
For te	xtured paint on smooth steel (XS)	
91	white	+\$0
CL	cool grey neutral	+\$o
WN	warm grey neutral	+\$0
Step	7. Lock	
KA	keyed alike	+\$o
кс	keyed differently, chrome	+\$o
KD	keyed differently, black	+\$0
Step	3. Drawer Interior	
For b	ox/box/file (BBF)	
NN	none	+\$0
3M	drawer divider in one box drawer, pencil tray in one	+\$25
	box drawer, 2 file converters in file drawer	
For b	ox/file (BF)	
NN	none	+\$0
5M	pencil tray in box drawer, 2 file converters in file	+\$20
	drawer	
For fi	e/file (FF)	
NN	none	+\$0
1M	2 file converters in each file drawer	+\$25



Prices for Steps 1-3.

XS

Step 9.	Handle	
HN	no hand grip	+\$o
H1	hand grip only	+\$48

Specification Information	
Step 1.	
LV110.	

	•	
Step 2	2. Depth	
20	20" deep	
24	24" deep	
Step 3	3. Configuration	
For 20	o" deep (20)	
BBF	box/box/file	
BF	box/file	
FF	file/file	
For 24	" deep (24)	
BBF	box/box/file	
FF	file/file	

LV11	0. 20	\$631	532	572	
	24	\$636	_	579	
Step	4. Slides				
For b	ox/box/file (BBF) or box/file (BF)				
SR	³/₄-extension roller slides on box drawer, full-extension				
	ball bearing on file drawer				
For fi	ile/file (FF)				
SB	full-extension ball-bearing			+\$0	
Step	5. Paint/Steel Type				
SS	smooth paint on smooth steel			+\$o	

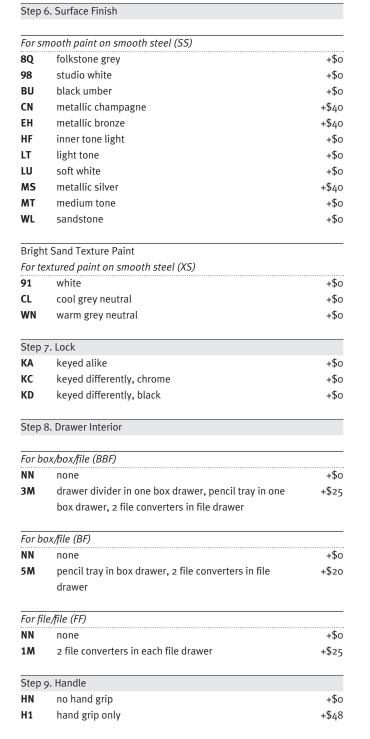
textured paint on smooth steel

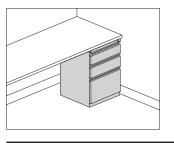
BBF

BF

FF

+\$0

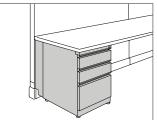




Step :					
	.				
Step :	2. Depth				
24	24" deep				
28	28" deep				
Step :	3. Configuration				
BBF	box/box/file				
FF	file/file				
Prices	s for Steps 1-3.				
				BBF	FI
LW14	0. 24			\$537	490
	28			\$627	576
Step	4. Slides				
	<u></u>	24BBF	24FF	28BBF	28FI
SB	full-extension ball-bearing	+\$50	50	0	C
Step	5. Paint/Steel Type				
SS	smooth paint on smooth steel				+\$0
XS	textured paint on smooth steel				+\$0
Step	6. Surface Finish				
For sr	nooth paint on smooth steel (SS)				
8Q	folkstone grey				+\$0
98	studio white				+\$0
BU	black umber				+\$0
CN	metallic champagne				+\$40
EH	metallic bronze				+\$40
HF	inner tone light				+\$0
LT	light tone				+\$0
LU	soft white				+\$0
MS	metallic silver				+\$40
MT	medium tone				+\$0
WL	sandstone				+\$0
Sand	Texture Paint				

W-Pull Support Pedestal

LW150.



|--|

3right	Sand Texture Paint	
or te	xtured paint on smooth steel (XS)	
91	white	+\$o
CL	cool grey neutral	+\$o
٧N	warm grey neutral	+\$o

Step 7. Lock			
KA	keyed alike	+\$0	
KD	keyed differently, black	+\$0	
KC	keyed differently, chrome	+ \$o	

Step 8.	Base Height	
2F	27 ¹ / ₄ " high (raised height)	+\$0

Step	o. Drawer Interior	
For bo	ox/box/file (BBF)	
NN	none	+\$o
3M	drawer divider in one box drawer, pencil tray in one	+\$25
	box drawer, 2 file converters in file drawer	

For fil	le/file (FF)	
NN	none	+\$o
1M	2 file converters in each file drawer	+\$25

Speci	fication	Inforr	nation

-	ote	p :	1.
			_

LW150.

Step 2	. Depth	
20	20" deep	
24	24" deep	
28	28" deep	

Step 3. Configuration box/box/file

DDL	DOX/DOX/III
FF	file/file

Prices for Steps 1-3.		
	BBF	FF
LW150. 20	\$599	556
24	\$627	597
28	\$661	633

Step 4. Slides

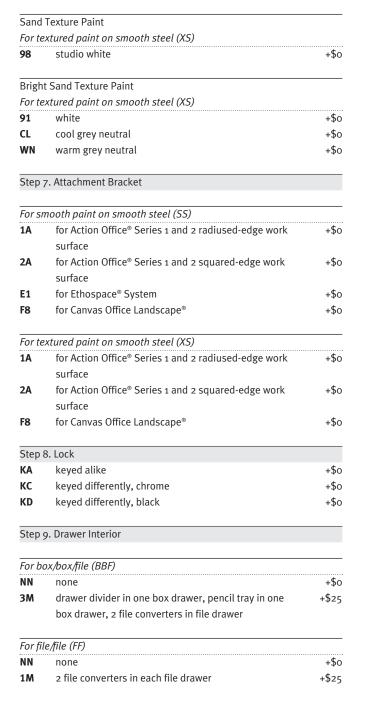
For b	ox/box/file (BBF)	
SR	³/₄-extension roller slides on box drawer, full-extension	+\$0
	ball bearing on file drawer	

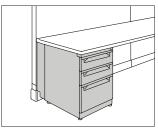
For f	ile/file (FF)	
SB	full-extension ball-bearing	+\$0

Step 5. Paint/Steel Type			
SS	smooth paint on smooth steel	+ \$o	
XS	textured paint on smooth steel	+ \$0	

Step 6. Surface Finish

For si	mooth paint on smooth steel (SS)	
8Q	folkstone grey	+\$0
98	studio white	+\$0
BU	black umber	+\$0
CN	metallic champagne	+\$40
EH	metallic bronze	+\$40
HF	inner tone light	+\$0
LT	light tone	+\$0
LU	soft white	+\$0
MS	metallic silver	+\$40
MT	medium tone	+\$0
WL	sandstone	+\$0





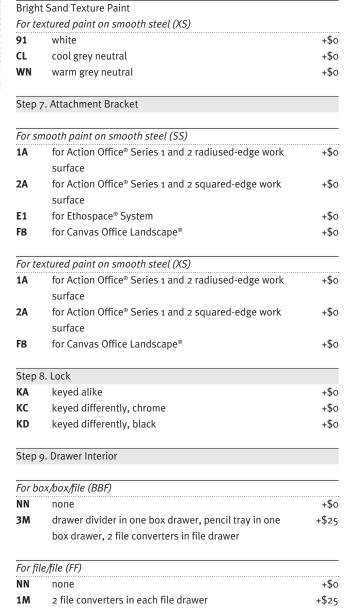
V-Pull Support Pedestal

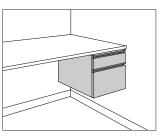
	V		
Spec	ification Information		
Step 1			
LV150).		
Step 2	2. Depth		
20	20" deep		
24	24" deep		
28	28" deep		
Step 3	3. Configuration		
BBF	box/box/file		
FF	file/file		
Prices	for Steps 1-3.		
		BBF	FF
LV150). 20	\$594	551
	24	\$622	592
	28	\$656	626
Step 4	, Slides		
For bo	x/box/file (BBF) 3/4-extension roller slides on box drawe	r, full-extension	+\$0
	ball bearing on file drawer		
For file	e/file (FF)		
SB	full-extension ball-bearing		+\$o
Step 5	j. Paint/Steel Type		
SS	smooth paint on smooth steel		+\$o
XS	textured paint on smooth steel		+ \$0
Step 6	5. Surface Finish		
For sn	nooth paint on smooth steel (SS)		
8Q	folkstone grey		+\$0
98	studio white		+\$o
BU	black umber		+ \$0
CN	metallic champagne		+\$40
EH	metallic bronze		+\$40
HF	inner tone light		+\$ 0
LT	light tone		+\$0
LU	soft white		+\$0
MS	metallic silver		+\$40
MT	medium tone		+\$ 0

WL

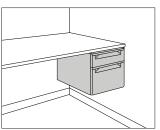
sandstone

+\$o

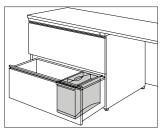




Spec	ification Information	
Step		
LW13	0.20BF	\$379
_		
	2. Slides	*
SR	3/4-extension roller slides on box drawer, full-extension	+\$0
	ball bearing on file drawer	
Step	3. Paint/Steel Type	
SS	smooth paint on smooth steel	+\$o
XS	textured paint on smooth steel	+ \$0
Step	4. Surface Finish	
For si	mooth paint on smooth steel (SS)	
8Q	folkstone grey	+\$0
98	studio white	+\$o
BU	black umber	+\$o
CN	metallic champagne	+\$40
EH	metallic bronze	+\$40
HF	inner tone light	+\$o
LT	light tone	+\$o
LU	soft white	+\$o
MS	metallic silver	+\$40
MT	medium tone	+\$o
WL	sandstone	+\$ 0
Sand	Texture Paint	
For te	extured paint on smooth steel (XS)	
98	studio white	+\$0
Brigh	t Sand Texture Paint	
For te	extured paint on smooth steel (XS)	
91	white	+\$0
CL	cool grey neutral	+\$o
WN	warm grey neutral	+\$0
Step	5. Lock	
KA	keyed alike	+\$o
KC	keyed differently, chrome	+\$o
KD	keyed differently, black	+\$0
Step	6. Drawer Interior	
NN	none	+\$o
5M	pencil tray in box drawer, 2 file converters in file	+\$20
	drawer	



Spec	ification Information	
Step :	ı.	
LV130	0.20BF	\$408
	2. Slides	
SR	³ / ₄ -extension roller slides on box drawer, full-extension	+\$o
	ball bearing on file drawer	
Step :	3. Paint/Steel Type	
SS	smooth paint on smooth steel	+\$o
XS	textured paint on smooth steel	+\$0
Step	4. Surface Finish	
For sr	nooth paint on smooth steel (SS)	
8Q	folkstone grey	+\$o
98	studio white	+\$o
BU	black umber	+\$o
CN	metallic champagne	+\$40
EH	metallic bronze	+\$40
HF	inner tone light	+\$o
LT	light tone	+\$o
LU	soft white	+\$o
MS	metallic silver	+\$40
MT	medium tone	+\$o
WL	sandstone	+\$0
Brigh	t Sand Texture Paint	
For te	xtured paint on smooth steel (XS)	
91	white	+\$o
CL	cool grey neutral	+\$o
WN	warm grey neutral	+\$0
Step	5. Lock	
KA	keyed alike	+\$o
KC	keyed differently, chrome	+ \$o
KD	keyed differently, black	+\$0
Step	6. Drawer Interior	
NN	none	+\$o
5M	pencil tray in box drawer, 2 file converters in file	+\$20



Specification Information	
Step 1.	
LG901	\$77

drawer

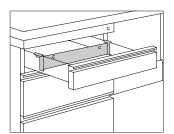
Drawer Divider, Tu® Pedestal

LG903.

Stationery Divider, Tu® Pedestal

LG905

\$55



Specification Information

Step 1.

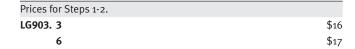
LG903.

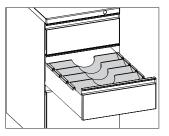
Tu® Metal Pedestals

Step 2. Usage

3 for pencil drawer

6 for box drawer

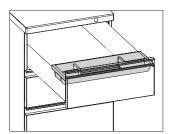




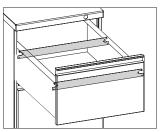
Specification Information

Step 1.

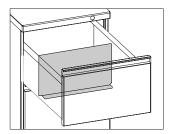
LG905



Specification Information	
Step 1.	
LG906	\$20



Specification Information	
Step 1.	
LG907	\$28



Specification Information Step 1. LG908 \$46

Tu® Metal Pedestals

Action Office® System 10-Day or Less	
2-Way 90° Connector	page(s) 20
2-Way 90° Connector, Thin Base	25
3-Way 90° Connector	22
3-Way 90° Connector, Thin Base	27
4-Way 90° Connector	23
4-Way 90° Connector, Thin Base	28
Acoustical Panel	9
Acoustical Panel, Thin Base	15
Base Power Adapter, 4 Circuit	31
Base Power Adapter, 4 Circuit, Thin Base	32
Base Power Entry, Direct Connect, 4 Circuit	29
Base Power Entry, Junction Box, 4 Circuit	29
Base Power Entry, Junction Box, 4 Circuit, Thin Base	30
B-Style Flipper Door	55
B-Style Flipper Door Unit	54
B-Style Marker Board	65
B-Style Shelf	56
B-Style Storage/Display Shelf	56
B-Style Tackboard	65
Cable Management Trough, Work Surface Suspended	36
Ceiling Power Entry, Internal Direct Connect	30
Ceiling Power Entry, Internal Direct Connect, Thin Base	31
C-Leg	49
Coat Hook	64
Communication Port Faceplate Extender	37
Communication Port Faceplate Reducer	37
Component Brace	63,62
Connect™-S300	35
Cord Cleat	50
C-Style Flipper Door	58
C-Style Flipper Door Unit	57
C-Style Shelf	59
Door Panel	10
Door Panel, Thin Base	16
Draw Rod	19
Draw Rod, Change of Height	19
Electrical Distributor, Multi-Outlet	35
Energy-Efficient Task Light	66
Fabric-Covered Panel	5
Fabric-Covered Panel, Thin Base	11
Finished End	23
Finished End, Change of Height, Panel/Connector	24
Finished End, Change of Height, Panel/Panel	24
Finished End, Thin Base	28
F-Style Shelf	61
F-Style Sliding Door Storage Unit	59

F-Style Storage Unit Back Panel	62
F-Style Upmount Sliding Door Storage Unit	60
Panel Pass-Through Power Jumper	33
Power Harness Extender, Thin Base	34
Rail Tile	69
Receptacle, 4 Circuit, 15 Amp (package of 6)	36, 34
Shelf Divider, Angled	63
Spacer	21
Spacer, Thin Base	26
Squared-Edge Concave Corner Work Surface	41
Squared-Edge Corner Transaction Surface	52
Squared-Edge Corner Wedge	45
Squared-Edge Corner Work Surface	40
Squared-Edge D-Shaped Work Surface	44
Squared-Edge Rectangular Work Surface	38
Squared-Edge Round-End Peninsula	43
Squared-Edge Transaction Surface, Rectangular End	50
Tackable Acoustical-Barrier Panel	7
Tackable Acoustical-Barrier Panel, Thin Base	13
Tool Bar	68
Transaction Surface Support	53
Transaction Surface Support, Change of Height	53
Utility Task Light	67
Wall Fastener	17
Wall Filler Strip	18
Wall Start	18
Wall Strip	17
Work Surface-Attached Tool Rail	68
Work Surface Bracket	47
Work Surface Support Panel	48
Work Surface Support Panel, End	47
Work Surface Support Panel, End, Thin Base	48
Work Surface Support Panel, Thin Base	49
Work Surface Support, Single	46
Meridian® Pedestals 10-Day or Less	
Drawer Divider for Box Drawer, Meridian® Pedestal	page(s) 78
File Drawer Organizer	78
Pencil Tray for Box Drawer, Meridian® Pedestal	77
Sloped-Pull Freestanding Pedestal	75
Sloped-Pull Mobile Pedestal	76
Standard-Pull Freestanding Pedestal	73
Standard-Pull Mobile Pedestal	74
Standard-Pull Suspended Pedestal	75
Tu® Storage 10-Day or Less	
Drawer Divider, Tu® Pedestal	page(s) 90
File Compressor, Tu®	92
File Converter, Tu®	91

91

89
90
91
82
84
87
89
81
83
86
85
88

73-15	Drawer Divider for Box Drawer, Meridian® Pedestal	page(s) 78
73-15	Pencil Tray for Box Drawer, Meridian® Pedestal	77
A1120.	Fabric-Covered Panel	5
A1125.	Tackable Acoustical-Barrier Panel	7
A1131.	Acoustical Panel	9
A1191.	Door Panel	10
A1220.	2-Way 90° Connector	20
A1230.	3-Way 90° Connector	22
A1240.	4-Way 90° Connector	23
A1260.	Spacer	21
A1271.	Finished End	23
A1311.	Receptacle, 4 Circuit, 15 Amp (package of 6)	34
A1322.	Base Power Entry, Direct Connect, 4 Circuit	29
A1323.	Base Power Entry, Junction Box, 4 Circuit	29
A1325.	Ceiling Power Entry, Internal Direct Connect	30
A1342.	Panel Pass-Through Power Jumper	33
A1354.	Base Power Adapter, 4 Circuit	31
A1355.		
A2310.	Squared-Edge Rectangular Work Surface	38
A2332.	Squared-Edge Corner Work Surface	40
A2333.	Squared-Edge Concave Corner Work Surface	41
A2350.	Squared-Edge Round-End Peninsula	43
A2355.	Squared-Edge D-Shaped Work Surface	44
A2380.	Work Surface Support Panel, End	47
A2381.	C-Leg	49
A2390.	Work Surface Bracket	47
A2393.	Work Surface Support, Single	46
A2830.	Squared-Edge Transaction Surface, Rectangular Enc	l 50
A2840.	Squared-Edge Corner Transaction Surface	52
A3210.	B-Style Shelf	56
A3220.	B-Style Storage/Display Shelf	56
A3312.	B-Style Flipper Door	55
A3313.		
A3352.	B-Style Flipper Door Unit	54
A3353.		
A3410.	B-Style Tackboard	65
A3510.	B-Style Marker Board	65
A3610.	Tool Bar	68
A3615.	Rail Tile	69
A3810.	F-Style Sliding Door Storage Unit	59
A3811.	F-Style Shelf	61
A3812.	F-Style Storage Unit Back Panel	62
A3814.	F-Style Upmount Sliding Door Storage Unit	60
A3910.	Component Brace	62
A8120.	Fabric-Covered Panel, Thin Base	11
A8125.	Tackable Acoustical-Barrier Panel, Thin Base	13
A8131.	Acoustical Panel, Thin Base	15

A8191.	Door Panel, Thin Base	16
A8220.	2-Way 90° Connector, Thin Base	25
A8230.	3-Way 90° Connector, Thin Base	27
A8240.	4-Way 90° Connector, Thin Base	28
A8260.	Spacer, Thin Base	26
A8271.	Finished End, Thin Base	28
A8323.	Base Power Entry, Junction Box, 4 Circuit, Thin Base	30
A8325.	Ceiling Power Entry, Internal Direct Connect, Thin Base	31
A8342.	Power Harness Extender, Thin Base	34
A8354.	Base Power Adapter, 4 Circuit, Thin Base	32
A8355.		
A8380.	Work Surface Support Panel, End, Thin Base	48
AO210.	Wall Start	18
AO212.	Wall Filler Strip	18
AO213.	Wall Strip	17
AO215.	Draw Rod	19
AO219.	Draw Rod, Change of Height	19
AO259.	Finished End, Change of Height, Panel/Connector	2/
AO272.	Finished End, Change of Height, Panel/Panel	2/
AO382.	Cable Management Trough, Work Surface Suspended	36
AO432.	Work Surface Support Panel	48
AO460.	Transaction Surface Support	53
AO461.		
AO463.		
AO464.	Transaction Surface Support, Change of Height	53
AO535.	Coat Hook	64
AO832.	Work Surface Support Panel, Thin Base	49
F16-1	Standard-Pull Freestanding Pedestal	73
F19P-	Sloped-Pull Freestanding Pedestal	75
G1189.	Communication Port Faceplate Extender	37
G1189.	Communication Port Faceplate Reducer	37
G1331.	Cord Cleat	50
G6120.	Energy-Efficient Task Light	66
G6121.		
G6123.		
G6136.	Utility Task Light	67
G6137.		
G7330.	Shelf Divider, Angled	63
K1311.	Receptacle, 4 Circuit, 15 Amp (package of 6)	36
LG901	File Drawer Organizer	89,78
LG903.	Drawer Divider, Tu® Pedestal	90
LG905	Stationery Divider, Tu® Pedestal	90
LG906	Utility Tray, Tu® Pedestal	91
LG907	File Converter, Tu®	91
LG908	File Compressor, Tu®	92
LV100.	V-Pull Freestanding Pedestal	82
LV110.	V-Pull Mobile Pedestal	82

LV130.	V-Pull Suspended Pedestal	89
LV150.	V-Pull Support Pedestal	87
LW100.	W-Pull Freestanding Pedestal	81
LW110.	W-Pull Mobile Pedestal	83
LW130.	W-Pull Suspended Pedestal	88
LW140.	W-Pull Surface-Attached Pedestal	85
LW150.	W-Pull Support Pedestal	86
M16-1	Standard-Pull Mobile Pedestal	74
M19P-	Sloped-Pull Mobile Pedestal	76
NP289	Electrical Distributor, Multi-Outlet	35
S16-1	Standard-Pull Suspended Pedestal	75
X1192.	Wall Fastener	17
X3710.	C-Style Flipper Door	58
X3730.	C-Style Shelf	59
X3750.	C-Style Flipper Door Unit	57
X3910.	Component Brace	63
Y1323.	Connect™-S300	35
Y2091.	Squared-Edge Corner Wedge	45
V7000	Work Surface-Attached Tool Pail	68

10-Day or Less Program

10-day or less products are designed for established Herman Miller dealers with pre-approved credit.

Products are distributed from multiple West Michigan manufacturing facilities. These include Holland, Spring Lake, and Zeeland. Orders will be shipped within 10 business days or less from the date of Herman Miller acknowledgement.

Ordering Procedures

- Please place orders through Order Manager. If this is not available to you, place orders through mail or fax. Verbal purchase orders will not be accepted.
 - Order Entry fax number for Passage®, 5000 Series, and Meridian® Filing and Storage: (616) 846 9236.
 - Order Entry fax number for all other products: (616) 654 3085.
- 2. Orders must be clearly marked "10-day or less program" and include only 10-day or less products. Orders not marked this way will be processed under standard lead times. Orders for standard lead times must be placed on a separate purchase order.
- Only fabrics and finishes listed with each product are available through the 10-day or less program.
- 4. For any 10-day or less project over \$250,000 list price, please contact your Customer Care representative within 48 hours of order entry to reserve lead time.
- For more information, contact your Customer Care representative at: (866) 854 3048 EXT 3400.

Shipments and Delivery

Per Herman Miller Terms and Conditions.

Changes and Cancellation

Per Herman Miller Terms and Conditions.

HermanMiller for Government March 2009



Keyed-Alike Locks

All components with locks may be specified keyed alike. Products with keyed-alike locks will be shipped with lock chassis installed. Installation of lock cylinders will be on-site according to instructions provided. Herman Miller, Inc. will not be responsible for lock cylinder installation.

When specifying product keyed-alike, include separate lines on your order for the lock cylinders.

For Action Office®, **Ethospace®**, **and Passage® products**, list cylinder part number and key number (232092-XXX); select a key number (or numbers) between 226 and 427, excluding numbers 408 and 412.

For Meridian® Storage or 5000 Series, see the following charts. Keyed-alike locks are field installed.

To order keyed-alike locks for Action Office® Series 1 and 2 door panels, please contact Customer Care.

A master key can be used to open any lock on an attached or freestanding component. In addition, a removal key or lock change tool is required to remove lock plugs. Customers interested in ordering master keys, removal keys, or lock change tools should contact Customer Care.

For Meridian Storage or 5000 Series desk components with pedestals, specify as follows:

Specification Code	Key Number	Color	Lock Series
KA	232092-XXX ¹	black	UM series 226-427
KA	1B2JK7-XXX ¹	chrome	UM series 226-427

For 5000 Series flipper door unit with bezel or credenza storage cabinet with bezel, specify as follows:

Specification Code	Key Number	Color	Lock Series
KA	232092-XXX ¹	black	UM series 226-427

Key Number:

XXX¹ = a key number between 226 and 427 (excluding 408 and 412)

HermanMiller for Government April 2016



Proprietary Textiles Application Chart — 10-Day Workspaces	ectors				Ş	IS	iles	-	and Tackboards
• Available	Action Office® Panels/Connectors	ors	ls	ors	Ethospace® Tiles/Connectors	Ethospace Attaching Screens	Canvas Office Landscape™ Tiles	S	ige and la
Application Note: Herman Miller cannot guarantee material/pattern alignment in	Par	r Do	oard	r Do	les/	ach	Lan	ndaı	Storage
adjacent products. For example, a fabric's pattern may not align from one	ice®	bbe	ckb	ppe	ij. ⊛	Att	fice	30u	2 2 2
screen to the next, or from one panel to the next.	Off	il.	- Ta	臣	асе	асе	s of	e _®	g
	ction	B-Style Flipper Doors	B-Style Tackboards	E-Style Flipper Doors	thosp	thosp	anva	Resolve® Boundary	5000 Series Seating
Price Category 1	✓	<u> </u>	<u>B</u>	Ш	Ш	Ш	0	ا یم	2 S
8A Bubbletack	Т							•	
2V_ Chain	•	•	•	•	•	Н	22	\top	3
8T Crossing (85)	5	2	2	•	—		•	\neg	3 6
95 Gem	2	2	2	•	•		•	\neg	3 •
2l Grasscloth	•	•	•	•	•		•		3
1MNMonologue	•	•	•	•	•	П	•	\top	•
8B Multiscrim™				П	_	•	П	•	
5T Resonance	•	•	•	•	•	П	•	T	3
8C Scrim Trim				П	\neg			•	
2M Silkworm	•	•	•	•	•		•		3
1WSWhisper	•	•	•	•	•		•		•
Price Category 2									
51 Cord	•	•	•	•	•		•		3
92 Crepe	2	•	•	•	•		•		3 •
57 Frost	•	•	•	•	•		•		3
84 Grosgrain	5			•	•		•		3
4N Horizon	2	2	2	•	•		•		3
1LMLoom	•	•	•	•			•		
3A Moiré	\perp	2	2	•	•		22	\perp	3
8R Twist (5S)	4	2	2	•	•		•		3 6
Price Category 3	$\overline{}$							\Box	
70 Bento	2	2	2	•			•		3 •
8Z Glaze	•	•	•	•	•		•		3
47 Ground Cloth®	•	•	•	•	•		•		3
5D Kira 2	2	2	2	•	•		•		3
8L Savannah	•	20	•	•	•	Ш	•	•	
8U Stitches (5Z)	\perp	\perp		Ш		Ш	Щ	\dashv	3 6
8W Strands	<u> </u>	•	•	•	•		•		3
Price Category 4									
65 Quilty	2	2	2	•	•		•		3

- 2 Available on all products except 54" and 60" wide.
- 3 Fabric is railroaded for all widths.

Sironetta

- 4 Not available on Action Office acoustical panels and not available on 54" and 60" wide products.
- 5 Not available on Action Office acoustical panels.
- 6 Available on seating products in select colors. See the "Proprietary Textile Colors–10-Day Seating" appendix.
- 10 Not available on Action Office connectors, cable management, and spacers.
- 20 Available only on Ethospace B-Style.
- 22 Not available as railroaded application option for Chain (2V__) and Moiré (3A__).

HermanMiller for Government February 2018



Appendix: Proprietary Textile Colors - 10 - Day Workspaces

Price Category 1

Bubbletack				
100%	polyester			
8A01	Seashell White			
8A02	Pearl Grey			
8A07	Pebble Beige			
8A19	Spa Blue			

Chain
66" wide
100% recycled polyester
2V01 Pearl
2V02 Oyster
2V03 Wheat
2V04 Linen
2V05 Wicker
2V06 Bamboo
2V07 Sage
2V08 Spring Wood
2V09 Iceberg

Crossing
54" wide
86% antimony-free polyester
14% polyester
8T03 Wicker
8T04 Porcelain
8T05 Warm Grey
8T06 Sepia
8T07 Pumpkin
8T08 Copper
8T09 Cranberry
8T10 Tomato
8T11 Mulberry
8112 Plum
8T13 Green Apple
8T14 Loden
8T15 Spruce
8T16 Periwinkle
8T17 Cerulean
8T18 Indigo
8T19 Shale
8T20 Brownstone
8T21 Bark
8T22 Tin
8T23 Graphite
8T24 Black

Crossing For systems products only. 54" wide 86% antimony-free polyester 14% polyester 8501 Ivory 8502 Oyster

Gem	
54" w	vide
100%	antimony-free polyester
9501	Sesame
9502	Tangerine
9503	Red
9510	Berry Blue
9512	Green Apple
9514	Black
9515	Slate Grey
9516	Fog

Grass	scloth
66" w	ide
100%	recycled polyester
2101	Silver Birch
2102	Pampas
2103	Sedge
2107	Lea
2108	Taro
2109	Steam Grey
2110	Cayenne
2111	Bottle Green
2112	Surf
2113	Gravel

Monolog	ue
54" wide	
56% recyc	led polyester
44% polye	ester
1MN01	Linen
1MN02	Alabaster
1MN03	Truffle
1MN04	Folkstone
1MN05	Silver Pine
1MN06	Slate
1MN07	Seed
1MN08	Yellow Oxide
1MN09	Persimmon
1MN10	Tundra
1MN11	Meadow
1MN12	Blue Sky
1MN13	Blue Spruce
1MN14	Deep Sea

Multiscrim™	
60" w	ide
100%	polyester
8B01	Seashell White
8B02	Pearl Grey
8B07	Pebble Beige
8B19	Spa Blue

Reso	nance
66" w	ride
100%	polyester
5T04	Greige
5T05	Porcelain
5T06	Alabaster
5T15	Iris
5T28	Sugar
5T54	Saltbush

61" W	ide
82%	oolyester
18% 9	spandex
8C01	Seashell White
8C02	Pearl Grey

Scrim Trim

Silkw	orm
66" wi	ide
58% re	ecycled polyester
42% p	olyester
2M01	Cocoon
2M02	Pongee
2M03	Saffron
2M04	Tussah
2M05	Ceylon
2M06	Jasmine
2M07	Shale
2M08	Monsoon

Whisper	
54" wide	
73% recy	cled polyester
27% poly	ester
1WS01	Sand Dollar
1WS02	Pebble
1WS03	Silver Birch
1WS04	Iceberg
1WS05	Silver Pine
1WS06	Carbon
1WS07	Cumin
1WS08	Adobe
1WS09	Strawberry
1WS10	Blush
1WS11	Eggplant
1WS12	Willow
1WS13	Sea Grass
1WS14	Pool
1WS15	Blueberry

HermanMiller for Government February 2018 1

Price Category 2 Price Category 3

Cord	
66" w	ide
52% a	intimony-free polyester
48% p	oolyester
5101	lvory
5102	White Ash
5103	Linen
5104	Bamboo
5105	Sepia
5106	Wicker
5107	Sesame
5108	Kiwi Green
5109	Bayou
5110	Shade
5111	Spring Wood
5112	Summer White

Crepe	•
54" w	ide
100%	recycled polyester
9201	Licorice
9203	Smoke
9209	Claret
9223	
9241	
9243	
9244	Artichoke
9251	Fog
9252	Slate Grey
9260	Brownstone
9261	Shale
9262	Graphite
9263	Tomato
9264	Green Apple

Frost	
66" w	ide
100%	recycled polyester
5701	Bisque
5702	Abalone
5703	Porcelain
5704	Honey
5706	Sage
5710	Sable Grey

Grosgrain	
66" w	ide
100%	recycled polyester
8401	Pearl
8402	White Ash
8403	Warm Grey
8404	Khaki
8405	Oyster
8406	Celedon
8412	Tin

Horizon	
54" W	ide
65% a	ntimony-free polyester
35% p	olyester
4N01	Rye Grass
4N02	Sugar Pine
4N04	White Ash
4N05	Spring Wood
4N09	Oat Grass

Loom	
54" wide	
100% pol	yester
1LM01	Linen
1LM02	Brown Sugar and Spice
1LM03	Brick and Mortar
1LM04	Salt and Pepper
1LM07	Рорру
1LM09	Loden
1LM11	Deep Sea

Moiré	
54" w	ide
100%	recycled polyester
3A01	Concrete
3A03	Rattan
3A04	Chambray
3A12	Cork

Twist
54" wide
80% antimony-free polyester
13% recycled polyester
7% polyester
8R05 Wicker
8R10 Poppy
8R14 Tin
8R15 Shale
8R16 Graphite
8R17 Birch
8R18 Sepia
8R22 Blueberry
8R23 Green Apple
8R26 Gunmetal
8R28 Citrus
8R30 Tangerine
8R32 Wisteria
8R35 Waterfall
8R37 Carbon Dark

TWISC
For systems products only.
54" wide
80% antimony-free polyester
13% recycled polyester
7% polyester
5S01 Pearl
5S02 Ivory
5S03 Oyster

Bento	
54" W	ide
100%	antimony-free polyester
7001	Frost
7003	Khaki
7004	Truffle

Glaze	:
66" w	ide
100%	recycled polyester
8Z01	Wicker
8Z03	Porcelain
8Z06	Rye
8Z07	Frost
8Z08	Silver Birch

Ground Cloth®	
66" wide	
100%	polyester
4701	Vapor Grey
4721	Warm White
4722	Fog
4723	Straw
4724	Red Orange
4725	Wild Berry
4726	Green Apple
4727	Caribbean
4728	Midnight
4729	Cappuccino

Category 3 continued on next page

February 2018 HermanMiller for Government

Proprietary Textile Colors -10-Day Workspaces

continued

Price Category 3

continued

Price Category 4

Kira 2

54" wide

100% recycled polyester

5D13 Oasis

5D15 Ash

5D16 Falcon

Savannah

66" wide

76% recycled polyester

24% polypropelene

8L01 Pearl

8L07 Linen

8L10 Frost

Strands

66" wide

100% recycled polyester

8W01 Pebble

8W02 Porcelain

8W03 Taupe

8W05 Khaki

8W08 Tin

Quilty

56" wide

100% antimony-free polyester

GreenShield

6S04 Straw

6S07 Brick

6S10 Mink

6S11 Green Apple

6S13 Indigo

Sironetta

66" wide

100% recycled polyester

6301 Acapella

6302 Sonata

6303 Interlude

6308 Harmony

Appendix: Proprietary Textile Colors - 10 - Day Workspaces

HermanMiller for Government

For more information about our products and services or to see a list of dealers, please visit us at HermanMiller.com or call (800) 851 1196.

© 2018 Herman Miller, Inc., Zeeland, Michigan

[®] HermanMiller, ♠, Action Office, Aeron, Aside, Avive, Canvas Office Landscape, Caper, Celle, Co/Struc, Eames, Embody, Equa 2, Ergon 3, Ethospace, Exclave, Fine-Tune, FlexFront, Formcoat, Ground Cloth, Herman Miller Healthcare, Layout Studio, Maharam, Meridian, Mirra, Passage, Pellicle, Perspectives, PostureFit, Resolve, Sayl, Setu, Thrive, Tu, Y-Tower, and Z-Axis are among the registered trademarks of Herman Miller, Inc., and its owned subsidiaries.

TM AireWeave, Bubbletack, Cellular Suspension, Compass, Connect, DOT, Durawrap, Everywhere, Flex-Edge, Hopsak 2, Intent, Iota, Keyless Entry, Latitude, Lyris 2, Motia, Multiscrim, Nelson, Renew, Stackable, Swoop, TriFlex, Twist, and Verus are among the trademarks of Herman Miller, Inc., and its owned subsidiaries.

 ${}^{\rm S}{\rm Chemsurf}^{\otimes}$ is a registered trademark of Wilsonart International.

 ${\sf Corian}^{\circledast}$ is a registered trademark of E.I. du Pont de Nemours and Company Corporation.

FLEXNET™ is a trademark of Milliken & Company.

Floor Saver $\mathsf{Glide}^{\texttt{@}}$ is a registered trademark of Carpin Manufacturing, Inc.

 $\mathsf{Geiger}^{\circledast}$ is a registered trademark of Geiger International.

 ${\rm Microsoft}^{\otimes}$ and ${\rm Natural}^{\otimes}$ Keyboard are registered trademarks of Microsoft Corporation.

Place Textiles $^{\!\scriptscriptstyle{(\!0)}}$ is a registered trademark of Place Textiles.